Web Services Security:SOAP Message Security 1.0

4 Tuesday, 17 February 2004

5 **Document identifier:**

{WSS: SOAP Message Security }-{1.0} (Word) (PDF)

7 Location:

6

8

10

http://www.docs.oasis-open.org/wss/2004/01/oasis-200401-wss-soap-message-security-

9 1.0

http://www.oasis-open.org/committees/documents.php

11 Editors:

Anthony	Nadalin	IBM
Chris	Kaler	Microsoft
Phillip	Hallam-Baker	VeriSign
Ronald	Monzillo	Sun

12 **Contributors:**

Gene	Thurston	AmberPoint
Frank	Siebenlist	Argonne National Lab
Merlin	Hughes	Baltimore Technologies
Irving	Reid	Baltimore Technologies
Peter	Dapkus	BEA
Hal	Lockhart	BEA
Symon	Chang	CommerceOne
Thomas	DeMartini	ContentGuard
Guillermo	Lao	ContentGuard
TJ	Pannu	ContentGuard
Shawn	Sharp	Cyclone Commerce
Ganesh	Vaideeswaran	Documentum
Sam	Wei	Documentum
John	Hughes	Entegrity
Tim	Moses	Entrust
Toshihiro	Nishimura	Fujitsu
Tom	Rutt	Fujitsu
Yutaka	Kudo	Hitachi
Jason	Rouault	HP
Bob	Blakley	IBM
Joel	Farrell	IBM
Satoshi	Hada	IBM
Maryann	Hondo	IBM
Hiroshi	Maruyama	IBM

Melgar	IBM
Nadalin	IBM
Nagaratnam	IBM
Vicknair	IBM
Lawrence	IBM (co-Chair)
Flinn	Individual
1	Individual
Atkinson	Microsoft
Ballinger	Microsoft
Brown	Microsoft
Cotton	Microsoft
Della-Libera	Microsoft
Gajjala	Microsoft
Klein	Microsoft
Konersmann	Microsoft
Kurt	Microsoft
LaMacchia	Microsoft
Leach	Microsoft
Manferdelli	Microsoft
Shewchuk	Microsoft
Simon	Microsoft
Wilson	Microsoft
Kaler	Microsoft (co-Chair)
Mishra	Netegrity
Hirsch	Nokia
Sengodan	Nokia
Burch	Novell
Reed	Novell
Knouse	Oblix
Anderson	OpenNetwork (Sec)
Samar	Oracle
Schwarz	Oracle
Gravengaard	Reactivity
King	Reed Elsevier
Nash	RSA Security
Philpott	RSA Security
Rostin	RSA Security
de Boer	SAP
Wenzel	SeeBeyond
Tourzan	Sony
Elley	Sun Microsystems
Hodges	Sun Microsystems
Monzillo	Sun Microsystems
Alexander	Systinet
Nguyen	The IDA of Singapore
Adams	TIBCO
Weiland	US Navy
Hallam-Baker	VeriSign
Hays	Verisign
Prafullchandra	VeriSign
	Nagaratnam Vicknair Lawrence Flinn Morgan Atkinson Ballinger Brown Cotton Della-Libera Gajjala Klein Konersmann Kurt LaMacchia Leach Manferdelli Shewchuk Simon Wilson Kaler Mishra Hirsch Sengodan Burch Reed Knouse Anderson Samar Schwarz Gravengaard King Nash Philpott Rostin de Boer Wenzel Tourzan Elley Hodges Monzillo Alexander Nguyen Adams Weiland Hallam-Baker Hays

Abstract:

This specification describes enhancements to SOAP messaging to provide message integrity and confidentiality. The specified mechanisms can be used to accommodate a wide variety of security models and encryption technologies.

This specification also provides a general-purpose mechanism for associating security tokens with message content. No specific type of security token is required, the specification is designed to be extensible (i.e., support multiple security token formats). For example, a client might provide one format for proof of identity and provide another format for proof that they have a particular business certification.

Additionally, this specification describes how to encode binary security tokens, a framework for XML-based tokens, and how to include opaque encrypted keys. It also includes extensibility mechanisms that can be used to further describe the characteristics of the tokens that are included with a message.

Status:

This is a technical committee document submitted for consideration by the OASIS Web Services Security (WSS) technical committee. Please send comments to the editors. If you are on the wss@lists.oasis-open.org list for committee members, send comments there. If you are not on that list, subscribe to the wss-comment@lists.oasis-open.org list and send comments there. To subscribe, send an email message to wss-comment-request@lists.oasis-open.org with the word "subscribe" as the body of the message. For patent disclosure information that may be essential to the implementation of this specification, and any offers of licensing terms, refer to the Intellectual Property Rights section of the OASIS Web Services Security Technical Committee (WSS TC) web page at http://www.oasis-open.org/committees/wss/ipr.php. General OASIS IPR information can be found at http://www.oasis-open.org/who/intellectualproperty.shtml.

Table of Contents

40	1	Introduction	6
41		1.1 Goals and Requirements	6
42		1.1.1 Requirements	6
43		1.1.2 Non-Goals	6
44	2	Notations and Terminology	8
45		2.1 Notational Conventions	8
46		2.2 Namespaces	8
47		2.3 Acronyms and Abbreviations	9
48		2.4 Terminology	9
49	3	Message Protection Mechanisms	11
50		3.1 Message Security Model	11
51		3.2 Message Protection	11
52		3.3 Invalid or Missing Claims	11
53		3.4 Example	12
54	4	ID References	14
55		4.1 ld Attribute	14
56		4.2 ld Schema	14
57	5	Security Header	16
58	6	Security Tokens	18
59		6.1 Attaching Security Tokens	18
60		6.1.1 Processing Rules	18
61		6.1.2 Subject Confirmation	18
62		6.2 User Name Token	18
63		6.2.1 Usernames	18
64		6.3 Binary Security Tokens	19
65		6.3.1 Attaching Security Tokens	19
66		6.3.2 Encoding Binary Security Tokens	19
67		6.4 XML Tokens	20
68		6.4.1 Identifying and Referencing Security Tokens	20
69	7	Token References	21
70		7.1 SecurityTokenReference Element	21
71		7.2 Direct References	22
72		7.3 Key Identifiers	23
73		7.4 Embedded References	23
74		7.5 ds:KeyInfo	24
75		7.6 Key Names	24
76	8	Signatures	26
77		8.1 Algorithms	26
78		8.2 Signing Messages	
79		8.3 Signing Tokens	29
80		8.4 Signature Validation	30

81	8	5 Example	31
82	9	Encryption	32
83	9	1 xenc:ReferenceList	32
84	9	2 xenc:EncryptedKey	33
85	9	3 Processing Rules	33
86		9.3.1 Encryption	34
87		9.3.2 Decryption	34
88	9	4 Decryption Transformation	35
89	10	Security Timestamps	36
90	11	Extended Example	38
91	12	Error Handling	41
92	13	Security Considerations	42
93	1	3.1 General Considerations	42
94	1	3.2 Additional Considerations	42
95		13.2.1 Replay	42
96		13.2.2 Combining Security Mechanisms	43
97		13.2.3 Challenges	43
98		13.2.4 Protecting Security Tokens and Keys	43
99		13.2.5 Protecting Timestamps and Ids	44
100	14	Interoperability Notes	45
101	15	Privacy Considerations	46
102	16	References	47
103	App	endix A: Utility Elements and Attributes	49
104	Α	.1. Identification Attribute	49
105	Α	.2. Timestamp Elements	49
106	Α	.3. General Schema Types	50
107	App	endix B: SecurityTokenReference Model	51
108	App	endix C: Revision History	55
109	App	endix D: Notices	56

110

1 Introduction

- 112 This specification proposes a standard set of SOAP [SOAP11, SOAP12] extensions that can be
- 113 used when building secure Web services to implement message content integrity and
- 114 confidentiality. This specification refers to this set of extensions and modules as the "Web
- 115 Services Security: SOAP Message Security" or "WSS: SOAP Message Security".
- 116 This specification is flexible and is designed to be used as the basis for securing Web services
- within a wide variety of security models including PKI, Kerberos, and SSL. Specifically, this
- specification provides support for multiple security token formats, multiple trust domains, multiple
- 119 signature formats, and multiple encryption technologies. The token formats and semantics for
- using these are defined in the associated profile documents.
- 121 This specification provides three main mechanisms: ability to send security tokens as part of a
- 122 message, message integrity, and message confidentiality. These mechanisms by themselves do
- 123 not provide a complete security solution for Web services. Instead, this specification is a building
- 124 block that can be used in conjunction with other Web service extensions and higher-level
- application-specific protocols to accommodate a wide variety of security models and security
- 126 technologies.

111

- 127 These mechanisms can be used independently (e.g., to pass a security token) or in a tightly
- 128 coupled manner (e.g., signing and encrypting a message or part of a message and providing a
- security token or token path associated with the keys used for signing and encryption).

1.1 Goals and Requirements

- 131 The goal of this specification is to enable applications to conduct secure SOAP message
- 132 exchanges.

130

144

149 150

152

- 133 This specification is intended to provide a flexible set of mechanisms that can be used to
- 134 construct a range of security protocols; in other words this specification intentionally does not
- 135 describe explicit fixed security protocols.
- 136 As with every security protocol, significant efforts must be applied to ensure that security
- protocols constructed using this specification are not vulnerable to any one of a wide range of
- 138 attacks. The examples in this specification are meant to illustrate the syntax of these mechanisms
- and are not intended as examples of combining these mechanisms in secure ways.
- 140 The focus of this specification is to describe a single-message security language that provides for
- 141 message security that may assume an established session, security context and/or policy
- 142 agreement
- The requirements to support secure message exchange are listed below.

1.1.1 Requirements

- The Web services security language must support a wide variety of security models. The following list identifies the key driving requirements for this specification:
- Multiple security token formats
- Multiple trust domains
 - Multiple signature formats
 - Multiple encryption technologies
- End-to-end message content security and not just transport-level security

1.1.2 Non-Goals

- 153 The following topics are outside the scope of this document:
- Establishing a security context or authentication mechanisms.
- Key derivation.
- Advertisement and exchange of security policy.

How trust is established or determined.

• Non-repudiation.

159

157

2 Notations and Terminology

161 This section specifies the notations, namespaces, and terminology used in this specification.

2.1 Notational Conventions

- The keywords "MUST", "MUST NOT", "REQUIRED", "SHALL", "SHALL NOT", "SHOULD", "SHOULD NOT", "RECOMMENDED", "MAY", and "OPTIONAL" in this document are to be interpreted as described in RFC 2119.
- When describing abstract data models, this specification uses the notational convention used by the XML Infoset. Specifically, abstract property names always appear in square brackets (e.g., Isome property).
- When describing concrete XML schemas, this specification uses a convention where each member of an element's [children] or [attributes] property is described using an XPath-like notation (e.g., /x:MyHeader/x:SomeProperty/@value1). The use of {any} indicates the presence of an element wildcard (<xs:any/>). The use of @{any} indicates the presence of an attribute wildcard (<xs:anyAttribute/>).
- 174 Readers are presumed to be familiar with the terms in the Internet Security Glossary [GLOS].

2.2 Namespaces

160

162

175176

177

178 179

180 181

182

183

184

185 186

187

188 189

190

191 192

193

Namespace URIs (of the general form "some-URI") represents some application-dependent or context-dependent URI as defined in RFC 2396 [URI]. The XML namespace URIs that MUST be used by implementations of this specification are as follows (note that elements used in this specification are from various namespaces):

```
http://www.docs.oasis-open.org/wss/2004/01/oasis-200401-wss-wssecurity-secext-1.0.xsd
http://www.docs.oasis-open.org/wss/2004/01/oasis-200401-wss-wssecurity-utility-1.0.xsd
```

This specification is designed to work with the general SOAP [SOAP11, SOAP12] message structure and message processing model, and should be applicable to any version of SOAP. The current SOAP 1.1 namespace URI is used herein to provide detailed examples, but there is no intention to limit the applicability of this specification to a single version of SOAP.

The namespaces used in this document are shown in the following table (note that for brevity, the examples use the prefixes listed below but do not include the URIs – those listed below are assumed).

Prefix	Namespace
ds	http://www.w3.org/2000/09/xmldsig#
S11	http://schemas.xmlsoap.org/soap/envelope/
S12	http://www.w3.org/2003/05/soap-envelope
wsse	http://www.docs.oasis-open.org/wss/2004/01/oasis-200401-wss-wssecurity-secext-1.0.xsd
wsu	http://www.docs.oasis-open.org/wss/2004/01/oasis-200401-wss-wssecurity-utility-1.0.xsd

xenc	http://www.w3.org/2001/04/xmlenc#
	9

The URLs provided for the wsse and wsu namespaces can be used to obtain the schema files.

2.3 Acronyms and Abbreviations

The following (non-normative) table defines acronyms and abbreviations for this document.

Term	Definition
HMAC	Keyed-Hashing for Message Authentication
SHA-1	Secure Hash Algorithm 1
SOAP	Simple Object Access Protocol
URI	Uniform Resource Identifier
XML	Extensible Markup Language

2.4 Terminology

- Defined below are the basic definitions for the security terminology used in this specification.
- 199 **Claim** A *claim* is a declaration made by an entity (e.g. name, identity, key, group, privilege,
- 200 capability, etc).

195196

197

- 201 **Claim Confirmation** A *claim confirmation* is the process of verifying that a claim applies to an entity
- 203 **Confidentiality** *Confidentiality* is the property that data is not made available to
- unauthorized individuals, entities, or processes.
- 205 **Digest** A *digest* is a cryptographic checksum of an octet stream.
- Digital Signature In this document, digital signature and signature are used interchangeably and have the same meaning.
- 208 End-To-End Message Level Security End-to-end message level security is
- 209 established when a message that traverses multiple applications (one or more SOAP
- intermediaries) within and between business entities, e.g. companies, divisions and business
- units, is secure over its full route through and between those business entities. This includes not
- 212 only messages that are initiated within the entity but also those messages that originate outside
- the entity, whether they are Web Services or the more traditional messages.
- 214 Integrity Integrity is the property that data has not been modified.
- 215 Message Confidentiality Message Confidentiality is a property of the message and
- 216 encryption is the mechanism by which this property of the message is provided.
- 217 **Message Integrity** *Message Integrity* is a property of the message and digital signature is a mechanism by which this property of the message is provided.
- 210 Interialism by which this property of the message is provided.
- 219 **Signature** A signature is a value computed with a cryptographic algorithm and bound
- 220 to data in such a way that intended recipients of the data can use the signature to verify that the
- data has not been altered and/or has originated from the signer of the message, providing
- message integrity and authentication. The signature can be computed and verified with
- 223 symmetric key algorithms, where the same key is used for signing and verifying, or with
- asymmetric key algorithms, where different keys are used for signing and verifying (a private and
- 225 public key pair are used).
- 226 **Security Token** A *security token* represents a collection (one or more) of claims.



228 229 230

231 232 **Signed Security Token** – A *signed security token* is a security token that is asserted and cryptographically signed by a specific authority (e.g. an X.509 certificate or a Kerberos ticket). **Trust** - *Trust is* the characteristic that one entity is willing to rely upon a second entity to execute a set of actions and/or to make set of assertions about a set of subjects and/or scopes.

233234235

236

3 Message Protection Mechanisms

- When securing SOAP messages, various types of threats should be considered. This includes, but is not limited to:
 - the message could be modified or read by antagonists or
 - an antagonist could send messages to a service that, while well-formed, lack appropriate security claims to warrant processing.
- 243 To understand these threats this specification defines a message security model.

3.1 Message Security Model

- This document specifies an abstract *message security model* in terms of security tokens combined with digital signatures to protect and authenticate SOAP messages.
- 247 Security tokens assert claims and can be used to assert the binding between authentication
- 248 secrets or keys and security identities. An authority can vouch for or endorse the claims in a
- security token by using its key to sign or encrypt (it is recommended to use a keyed encryption)
- 250 the security token thereby enabling the authentication of the claims in the token. An X.509 [X509]
- 251 certificate, claiming the binding between one's identity and public key, is an example of a signed
- security token endorsed by the certificate authority. In the absence of endorsement by a third
- 253 party, the recipient of a security token may choose to accept the claims made in the token based
- on its trust of the producer of the containing message.
- 255 Signatures are used to verify message origin and integrity. Signatures are also used by message
- producers to demonstrate knowledge of the key, typically from a third party, used to confirm the
- claims in a security token and thus to bind their identity (and any other claims occurring in the
- security token) to the messages they create.
- 259 It should be noted that this security model, by itself, is subject to multiple security attacks. Refer
- 260 to the Security Considerations section for additional details.
- 261 Where the specification requires that an element be "processed" it means that the element type
- 262 MUST be recognized to the extent that an appropriate error is returned if the element is not
- 263 supported.

264

237

240

241

242

244

3.2 Message Protection

- 265 Protecting the message content from being disclosed (confidentiality) or modified without
- detection (integrity) are primary security concerns. This specification provides a means to protect
- a message by encrypting and/or digitally signing a body, a header, or any combination of them (or
- 268 parts of them).
- 269 Message integrity is provided by XML Signature [XMLSIG] in conjunction with security tokens to
- ensure that modifications to messages are detected. The integrity mechanisms are designed to
- support multiple signatures, potentially by multiple SOAP actors/roles, and to be extensible to
- 272 support additional signature formats.
- 273 Message confidentiality leverages XML Encryption [XMLENC] in conjunction with security tokens
- to keep portions of a SOAP message confidential. The encryption mechanisms are designed to
- 275 support additional encryption processes and operations by multiple SOAP actors/roles.
- 276 This document defines syntax and semantics of signatures within a <wsse:Security> element.
- 277 This document does not specify any signature appearing outside of a <wsse:Security>
- 278 element.

279

3.3 Invalid or Missing Claims

- 280 A message recipient SHOULD reject messages containing invalid signatures, messages missing
- 281 necessary claims or messages whose claims have unacceptable values. Such messages are
- 282 unauthorized (or malformed). This specification provides a flexible way for the message producer

to make a claim about the security properties by associating zero or more security tokens with the message. An example of a security claim is the identity of the producer; the producer can claim that he is Bob, known as an employee of some company, and therefore he has the right to send the message.

3.4 Example

283

284

285

286

287288

289

290

291

292

293

335 336

337

338 339 The following example illustrates the use of a custom security token and associated signature. The token contains base64 encoded binary data conveying a symmetric key which, we assume, can be properly authenticated by the recipient. The message producer uses the symmetric key with an HMAC signing algorithm to sign the message. The message receiver uses its knowledge of the shared secret to repeat the HMAC key calculation which it uses to validate the signature and in the process confirm that the message was authored by the claimed user identity.

```
294
295
          (001) <?xml version="1.0" encoding="utf-8"?>
296
          (002) <S11:Envelope xmlns:S11="..." xmlns:wsse="..." xmlns:wsu="..."
297
                      xmlns:ds="...">
298
          (003)
                 <S11:Header>
299
          (004)
                    <wsse:Security</pre>
300
                       xmlns:wsse="...">
301
          (005)
                        <xxx:CustomToken wsu:Id="MyID"</pre>
302
                                         xmlns:xxx="http://fabrikam123/token">
303
          (006)
                            FHUIORv...
304
          (007)
                       </xxx:CustomToken>
305
          (800)
                       <ds:Signature>
306
          (009)
                          <ds:SignedInfo>
307
                              <ds:CanonicalizationMethod
          (010)
308
                                   Algorithm=
309
                                     "http://www.w3.org/2001/10/xml-exc-c14n#"/>
310
          (011)
                               <ds:SignatureMethod
311
                                   Algorithm=
312
                                   "http://www.w3.org/2000/09/xmldsig#hmac-sha1"/>
313
          (012)
                              <ds:Reference URI="#MsqBody">
314
          (013)
                                  <ds:DigestMethod
315
                                     Algorithm=
316
                                   "http://www.w3.org/2000/09/xmldsig#sha1"/>
317
          (014)
                                  <ds:DigestValue>LyLsF0Pi4wPU...</ds:DigestValue>
318
          (015)
                               </ds:Reference>
319
          (016)
                           </ds:SignedInfo>
320
          (017)
                           <ds:SignatureValue>DJbchm5gK...</ds:SignatureValue>
321
          (018)
                          <ds:KeyInfo>
322
          (019)
                               <wsse:SecurityTokenReference>
323
          (020)
                                   <wsse:Reference URI="#MyID"/>
324
          (021)
                                </wsse:SecurityTokenReference>
325
          (022)
                           </ds:KeyInfo>
326
          (023)
                        </ds:Signature>
327
                    </wsse:Security>
          (024)
328
                 </S11:Header>
          (025)
329
          (026) <S11:Body wsu:Id="MsgBody">
330
          (027)
                   <tru:StockSymbol xmlns:tru="http://fabrikam123.com/payloads">
331
332
                    </tru:StockSymbol>
333
          (028) </S11:Body>
334
          (029) </S11:Envelope>
```

The first two lines start the SOAP envelope. Line (003) begins the headers that are associated with this SOAP message.

Line (004) starts the <wsse:Security> header defined in this specification. This header contains security information for an intended recipient. This element continues until line (024).

- Lines (005) to (007) specify a custom token that is associated with the message. In this case, it uses an externally defined custom token format.
- Lines (008) to (023) specify a digital signature. This signature ensures the integrity of the signed
- elements. The signature uses the XML Signature specification identified by the ds namespace declaration in Line (002).
- Lines (009) to (016) describe what is being signed and the type of canonicalization being used.
- Line (010) specifies how to canonicalize (normalize) the data that is being signed. Lines (012) to
- 347 (015) select the elements that are signed and how to digest them. Specifically, line (012)
- indicates that the <S11:Body> element is signed. In this example only the message body is
- 349 signed; typically all critical elements of the message are included in the signature (see the
- 350 Extended Example below).

357

- Line (017) specifies the signature value of the canonicalized form of the data that is being signed
- as defined in the XML Signature specification.
- Lines (018) to (022) provides information, partial or complete, as to where to find the security
- token associated with this signature. Specifically, lines (019) to (021) indicate that the security
- token can be found at (pulled from) the specified URL.
- Lines (026) to (028) contain the body (payload) of the SOAP message.

4 ID References

There are many motivations for referencing other message elements such as signature references or correlating signatures to security tokens. For this reason, this specification defines the wsu:Id attribute so that recipients need not understand the full schema of the message for processing of the security elements. That is, they need only "know" that the wsu:Id attribute represents a schema type of ID which is used to reference elements. However, because some key schemas used by this specification don't allow attribute extensibility (namely XML Signature and XML Encryption), this specification also allows use of their local ID attributes in addition to the wsu:Id attribute. As a consequence, when trying to locate an element referenced in a signature, the following attributes are considered:

- Local ID attributes on XML Signature elements
- Local ID attributes on XML Encryption elements
- Global wsu:Id attributes (described below) on elements

In addition, when signing a part of an envelope such as the body, it is RECOMMENDED that an ID reference is used instead of a more general transformation, especially XPath [XPATH]. This is to simplify processing.

4.1 Id Attribute

There are many situations where elements within SOAP messages need to be referenced. For example, when signing a SOAP message, selected elements are included in the scope of the signature. XML Schema Part 2 [XMLSCHEMA] provides several built-in data types that may be used for identifying and referencing elements, but their use requires that consumers of the SOAP message either have or must be able to obtain the schemas where the identity or reference mechanisms are defined. In some circumstances, for example, intermediaries, this can be problematic and not desirable.

Consequently a mechanism is required for identifying and referencing elements, based on the SOAP foundation, which does not rely upon complete schema knowledge of the context in which an element is used. This functionality can be integrated into SOAP processors so that elements can be identified and referred to without dynamic schema discovery and processing.

This section specifies a namespace-qualified global attribute for identifying an element which can be applied to any element that either allows arbitrary attributes or specifically allows a particular attribute.

4.2 Id Schema

To simplify the processing for intermediaries and recipients, a common attribute is defined for identifying an element. This attribute utilizes the XML Schema ID type and specifies a common attribute for indicating this information for elements.

The syntax for this attribute is as follows:

```
<anyElement wsu:Id="...">...</anyElement>
```

The following describes the attribute illustrated above: .../@wsu:ld

This attribute, defined as type xsd:ID, provides a well-known attribute for specifying the local ID of an element.

Two wsu: Id attributes within an XML document MUST NOT have the same value.

Implementations MAY rely on XML Schema validation to provide rudimentary enforcement for

intra-document uniqueness. However, applications SHOULD NOT rely on schema validation alone to enforce uniqueness.

This specification does not specify how this attribute will be used and it is expected that other specifications MAY add additional semantics (or restrictions) for their usage of this attribute. The following example illustrates use of this attribute to identify an element:

Conformant processors that do support XML Schema MUST treat this attribute as if it was defined using a global attribute declaration.

Conformant processors that do not support dynamic XML Schema or DTDs discovery and processing are strongly encouraged to integrate this attribute definition into their parsers. That is, to treat this attribute information item as if its PSVI has a [type definition] which {target namespace} is "http://www.w3.org/2001/XMLSchema" and which {name} is "Id." Doing so allows the processor to inherently know how to process the attribute without having to locate and process the associated schema. Specifically, implementations MAY support the value of the wsu:Id as the valid identifier for use as an XPointer [XPointer] shorthand pointer for interoperability with XML Signature references.

5 Security Header

As elements are added to a <wsse:Security> header block, they SHOULD be prepended to the existing elements. As such, the <wsse:Security> header block represents the signing and encryption steps the message producer took to create the message. This prepending rule ensures that the receiving application can process sub-elements in the order they appear in the <wsse:Security> header block, because there will be no forward dependency among the sub-elements. Note that this specification does not impose any specific order of processing the sub-elements. The receiving application can use whatever order is required.

When a sub-element refers to a key carried in another sub-element (for example, a signature sub-element that refers to a binary security token sub-element that contains the X.509 certificate used for the signature), the key-bearing element SHOULD be ordered to precede the key-using Element:

The following describes the attributes and elements listed in the example above: /wsse:Security

This is the header block for passing security-related message information to a recipient. /wsse:Security/@S11:actor

This attribute allows a specific SOAP 1.1 [SPOAP11] actor to be identified. This attribute is optional; however, no two instances of the header block may omit a actor or specify the same actor.

/wsse:Security/@S12:role

This attribute allows a specific SOAP 1.2 [SOAP12] role to be identified. This attribute is optional; however, no two instances of the header block may omit a role or specify the same role.

/wsse:Security/{any}

This is an extensibility mechanism to allow different (extensible) types of security information, based on a schema, to be passed. Unrecognized elements SHOULD cause a fault.

/wsse:Security/@{any}

 This is an extensibility mechanism to allow additional attributes, based on schemas, to be added to the header. Unrecognized attributes SHOULD cause a fault.

All compliant implementations MUST be able to process a wsse:Security> element.

All compliant implementations MUST declare which profiles they support and MUST be able to process a wsse:Security> element including any sub-elements which may be defined by that profile. It is RECOMMENDED that undefined elements within the wsse:Security> header not be processed.

The next few sections outline elements that are expected to be used within a <wsse:Security>header.

When a <wsse:Security> header includes a mustUnderstand="true" attribute:

- The receiver MUST generate a SOAP fault if does not implement the WSS: SOAP
 Message Security specification corresponding to the namespace. Implementation means
 ability to interpret the schema as well as follow the required processing rules specified in
 WSS: SOAP Message Security.
- The receiver must generate a fault if unable to interpret or process security tokens contained in the <wsse:Security> header block according to the corresponding WSS: SOAP Message Security token profiles.
- Receivers MAY ignore elements or extensions within the <wsse:Security> element, based on local security policy.

6 Security Tokens

496

499

505

514

515516

517

518

519 520

521

522

523 524

526

527 528

529

530

531 532

533

534

535

536

537 538

This chapter specifies some different types of security tokens and how they are attached to messages.

6.1 Attaching Security Tokens

- This specification defines the <wsse:Security> header as a mechanism for conveying
- security information with and about a SOAP message. This header is, by design, extensible to
- support many types of security information.
- For security tokens based on XML, the extensibility of the <wsse:Security> header allows for
- these security tokens to be directly inserted into the header.

6.1.1 Processing Rules

- 506 This specification describes the processing rules for using and processing XML Signature and
- 507 XML Encryption. These rules MUST be followed when using any type of security token. Note
- that if signature or encryption is used in conjunction with security tokens, they MUST be used in a
- way that conforms to the processing rules defined by this specification.

510 6.1.2 Subject Confirmation

- 511 This specification does not dictate if and how claim confirmation must be done; however, it does
- 512 define how signatures may be used and associated with security tokens (by referencing the
- security tokens from the signature) as a form of claim confirmation.

6.2 User Name Token

6.2.1 Usernames

The <wsse:UsernameToken> element is introduced as a way of providing a username. This element is optionally included in the <wsse:Security> header.

The following illustrates the syntax of this element:

```
<wsse:UsernameToken wsu:Id="...">
    <wsse:Username>...</wsse:Username>
</wsse:UsernameToken>
```

The following describes the attributes and elements listed in the example above:

525 /wsse:UsernameToken

This element is used to represent a claimed identity.

/wsse:UsernameToken/@wsu:Id

A string label for this security token.

/wsse:UsernameToken/wsse:Username

This required element specifies the claimed identity.

/wsse:UsernameToken/wsse:Username/@{any}

This is an extensibility mechanism to allow additional attributes, based on schemas, to be added to the <wsse:Username> element.

/wsse:UsernameToken/{any}

This is an extensibility mechanism to allow different (extensible) types of security information, based on a schema, to be passed. Unrecognized elements SHOULD cause a fault.

/wsse:UsernameToken/@{any}

This is an extensibility mechanism to allow additional attributes, based on schemas, to be added to the <wsse:UsernameToken> element. Unrecognized attributes SHOULD cause a fault.

All compliant implementations MUST be able to process a wsse:UsernameToken> element.
The following illustrates the use of this:

6.3 Binary Security Tokens

6.3.1 Attaching Security Tokens

For binary-formatted security tokens, this specification provides a

<wsse:BinarySecurityToken> element that can be included in the <wsse:Security>

562 header block.

6.3.2 Encoding Binary Security Tokens

Binary security tokens (e.g., X.509 certificates and Kerberos [KERBEROS] tickets) or other non-XML formats require a special encoding format for inclusion. This section describes a basic framework for using binary security tokens. Subsequent specifications MUST describe the rules for creating and processing specific binary security token formats.

The <wsse:BinarySecurityToken> element defines two attributes that are used to interpret it. The ValueType attribute indicates what the security token is, for example, a Kerberos ticket. The EncodingType tells how the security token is encoded, for example Base64Binary.

The following is an overview of the syntax:

The following describes the attributes and elements listed in the example above: /wsse:BinarySecurityToken

This element is used to include a binary-encoded security token.

/wsse:BinarySecurityToken/@wsu:Id

An optional string label for this security token.

/wsse:BinarySecurityToken/@ValueType

The ValueType attribute is used to indicate the "value space" of the encoded binary data (e.g. an X.509 certificate). The ValueType attribute allows a URI that defines the value type and space of the encoded binary data. Subsequent specifications MUST define the ValueType value for the tokens that they define. The usage of ValueType is RECOMMENDED.

/wsse:BinarySecurityToken/@EncodingType

The EncodingType attribute is used to indicate, using a URI, the encoding format of the binary data (e.g., base64 encoded). A new attribute is introduced, as there are issues

with the current schema validation tools that make derivations of mixed simple and complex types difficult within XML Schema. The EncodingType attribute is interpreted to indicate the encoding format of the element. The following encoding formats are predefined (note that the URI fragments are relative to the URI for this specification):

URI	Description
#Base64Binary (default)	XML Schema base 64 encoding

/wsse:BinarySecurityToken/@{any}

This is an extensibility mechanism to allow additional attributes, based on schemas, to be added.

All compliant implementations MUST be able to process a wsse:BinarySecurityToken>
element.

When a <wsse:BinarySecurityToken> is included in a signature—that is, it is referenced from a <ds:Signature> element--care should be taken so that the canonicalization algorithm (e.g., Exclusive XML Canonicalization [EXC-C14N]) does not allow unauthorized replacement of namespace prefixes of the QNames used in the attribute or element values. In particular, it is RECOMMENDED that these namespace prefixes be declared within the

<wsse:BinarySecurityToken> element if this token does not carry the validating key (and consequently it is not cryptographically bound to the signature).

6.4 XML Tokens

This section presents framework for using XML-based security tokens. Profile specifications describe rules and processes for specific XML-based security token formats.

6.4.1 Identifying and Referencing Security Tokens

This specification also defines multiple mechanisms for identifying and referencing security tokens using the wsu:Id attribute and the <wsse:SecurityTokenReference> element (as well as some additional mechanisms). Please refer to the specific profile documents for the appropriate reference mechanism. However, specific extensions MAY be made to the <wsse:SecurityTokenReference> element.

7 Token References

This chapter discusses and defines mechanisms for referencing security tokens.

7.1 SecurityTokenReference Element

A security token conveys a set of claims. Sometimes these claims reside somewhere else and need to be "pulled" by the receiving application. The <wsse:SecurityTokenReference> element provides an extensible mechanism for referencing security tokens.

The <wsse:SecurityTokenReference> element provides an open content model for referencing security tokens because not all tokens support a common reference pattern.

Similarly, some token formats have closed schemas and define their own reference mechanisms.

The open content model allows appropriate reference mechanisms to be used when referencing corresponding token types.

If a <wsse:SecurityTokenReference> is used outside of the <wsse:Security> header block the meaning of the response and/or processing rules of the resulting references MUST be specified by the containing element and are out of scope of this specification.

The following illustrates the syntax of this element:

```
<wsse:SecurityTokenReference wsu:Id="...">
    ...
</wsse:SecurityTokenReference>
```

The following describes the elements defined above:

/wsse:SecurityTokenReference

This element provides a reference to a security token.

/wsse:SecurityTokenReference/@wsu:Id

A string label for this security token reference which names the reference. This attribute does not indicate the ID of what is being referenced, that SHOULD be done using a fragment URI in a <wsse:Reference> element within the

<wsse:SecurityTokenReference> element.

/wsse:SecurityTokenReference/@wsse:Usage

This optional attribute is used to type the usage of the <wsse:SecurityToken>. Usages are specified using URIs and multiple usages MAY be specified using XML list semantics. No usages are defined by this specification.

/wsse:SecurityTokenReference/{any}

This is an extensibility mechanism to allow different (extensible) types of security references, based on a schema, to be passed. Unrecognized elements SHOULD cause a fault.

/wsse:SecurityTokenReference/@{any}

This is an extensibility mechanism to allow additional attributes, based on schemas, to be added to the header. Unrecognized attributes SHOULD cause a fault.

All compliant implementations MUST be able to process a

<wsse:SecurityTokenReference> element.

This element can also be used as a direct child element of <ds:KeyInfo> to indicate a hint to retrieve the key information from a security token placed somewhere else. In particular, it is RECOMMENDED, when using XML Signature and XML Encryption, that a

There are several challenges that implementations face when trying to interoperate. Processing the IDs and references requires the recipient to *understand* the schema. This may be an expensive task and in the general case impossible as there is no way to know the "schema location" for a specific namespace URI. As well, the primary goal of a reference is to uniquely

WSS: SOAP Message Security

identify the desired token. ID references are, by definition, unique by XML. However, other mechanisms such as "principal name" are not required to be unique and therefore such references may be not unique.

The following list provides a list of the specific reference mechanisms defined in WSS: SOAP Message Security in preferred order (i.e., most specific to least specific):

- Direct References This allows references to included tokens using URI fragments and external tokens using full URIs.
- **Key Identifiers** This allows tokens to be referenced using an opaque value that represents the token (defined by token type/profile).
- Key Names This allows tokens to be referenced using a string that matches an identity
 assertion within the security token. This is a subset match and may result in multiple
 security tokens that match the specified name.
- **Embedded References** This allows tokens to be embedded (as opposed to a pointer to a token that resides elsewhere).

7.2 Direct References

The <wsse:Reference> element provides an extensible mechanism for directly referencing security tokens using URIs.

The following illustrates the syntax of this element:

```
<wsse:SecurityTokenReference wsu:Id="...">
    <wsse:Reference URI="..." ValueType="..."/>
</wsse:SecurityTokenReference>
```

The following describes the elements defined above:

/wsse:SecurityTokenReference/wsse:Reference

This element is used to identify an abstract URI location for locating a security token.

/wsse:SecurityTokenReference/wsse:Reference/@URI

This optional attribute specifies an abstract URI for where to find a security token. If a fragment is specified, then it indicates the local ID of the token being referenced.

/wsse:SecurityTokenReference/wsse:Reference/@ValueType

This optional attribute specifies a URI that is used to identify the *type* of token being referenced. This specification does not define any processing rules around the usage of this attribute, however, specifications for individual token types MAY define specific processing rules and semantics around the value of the URI and how it SHALL be interpreted. If this attribute is not present, the URI MUST be processed as a normal URI. The usage of ValueType is RECOMMENDED for references with local URIs.

/wsse:SecurityTokenReference/wsse:Reference/{any}

This is an extensibility mechanism to allow different (extensible) types of security references, based on a schema, to be passed. Unrecognized elements SHOULD cause a fault.

/wsse:SecurityTokenReference/wsse:Reference/@{any}

This is an extensibility mechanism to allow additional attributes, based on schemas, to be added to the header. Unrecognized attributes SHOULD cause a fault.

The following illustrates the use of this element:

7.3 Key Identifiers

 Alternatively, if a direct reference is not used, then it is RECOMMENDED to use a key identifier to specify/reference a security token instead of a <ds:KeyName>. A KeyIdentifier is a value that can be used to uniquely identify a security token (e.g. a hash of the important elements of the security token). The exact value type and generation algorithm varies by security token type (and sometimes by the data within the token), Consequently, the values and algorithms are described in the token-specific profiles rather than this specification.

The <wsse:KeyIdentifier> element SHALL be placed in the

<wsse:SecurityTokenReference> element to reference a token using an identifier. This
element SHOULD be used for all key identifiers.

The processing model assumes that the key identifier for a security token is constant.

Consequently, processing a key identifier is simply looking for a security token whose key identifier matches a given specified constant.

The following is an overview of the syntax:

The following describes the attributes and elements listed in the example above:

/wsse:SecurityTokenReference/wsse:Keyldentifier

This element is used to include a binary-encoded key identifier.

/wsse:SecurityTokenReference/wsse:KeyIdentifier/@wsu:Id

An optional string label for this identifier.

/wsse:SecurityTokenReference/wsse:KeyIdentifier/@ValueType

The optional ValueType attribute is used to indicate the type of KeyIdentifier being used. Each specific token profile specifies the KeyIdentifier types that may be used to refer to tokens of that type. It also specifies the critical semantics of the identifier, such as whether the KeyIdentifier is unique to the key or the token. If no value is specified then the key identifier will be interpreted in an application-specific manner.

/wsse:SecurityTokenReference/wsse:KeyIdentifier/@EncodingType

The optional EncodingType attribute is used to indicate, using a URI, the encoding format of the KeyIdentifier (#Base64Binary). The base values defined in this specification are used (Note that URI fragments are relative to this document's URI):

URI	Description
#Base64Binary	XML Schema base 64 encoding (default)

/wsse:SecurityTokenReference/wsse:KeyIdentifier/@{any}

This is an extensibility mechanism to allow additional attributes, based on schemas, to be added.

7.4 Embedded References

In some cases a reference may be to an embedded token (as opposed to a pointer to a token that resides elsewhere). To do this, the <wsse:Embedded> element is specified within a <wsse:SecurityTokenReference> element.

The following is an overview of the syntax:

773 774

775

776

777

778

779

780

781

782

783

784 785

786

787

805 806

807

808

809

810

811

812 813

814

815

816 817

818

819

820

The following describes the attributes and elements listed in the example above:

/wsse:SecurityTokenReference/wsse:Embedded

This element is used to embed a token directly within a reference (that is, to create a *local* or *literal* reference).

/wsse:SecurityTokenReference/wsse:Embedded/@wsu:Id

An optional string label for this element. This allows this embedded token to be referenced by a signature or encryption.

/wsse:SecurityTokenReference/wsse:Embedded/{any}

This is an extensibility mechanism to allow any security token, based on schemas, to be embedded. Unrecognized elements SHOULD cause a fault.

/wsse:SecurityTokenReference/wsse:Embedded/@{any}

This is an extensibility mechanism to allow additional attributes, based on schemas, to be added. Unrecognized attributes SHOULD cause a fault.

The following example illustrates embedding a SAML assertion:

```
788
789
           <S11:Envelope xmlns:S11="..." xmlns:wsse="..." xmlns:wsu="...">
790
               <S11:Header>
791
                   <wsse:Security>
792
                       . . .
793
                       <wsse:SecurityTokenReference>
794
                           <wsse:Embedded wsu:Id="tok1">
795
                                <saml:Assertion xmlns:saml="...">
796
797
                               </saml:Assertion>
798
                           </wsse:Embedded>
799
                       </wsse:SecurityTokenReference>
800
801
                   <wsse:Security>
802
               </S11:Header>
803
804
          </S11:Envelope>
```

7.5 ds:KeyInfo

The <ds:KeyInfo> element (from XML Signature) can be used for carrying the key information and is allowed for different key types and for future extensibility. However, in this specification, the use of <wsse:BinarySecurityToken> is the RECOMMENDED mechanism to carry key material if the key type contains binary data. Please refer to the specific profile documents for the appropriate way to carry key material.

The following example illustrates use of this element to fetch a named key:

7.6 Key Names

It is strongly RECOMMENDED to use <wsse:KeyIdentifier> elements. However, if key
names are used, then it is strongly RECOMMENDED that <ds:KeyName> elements conform to
the attribute names in section 2.3 of RFC 2253 (this is recommended by XML Signature for
<ds:X509SubjectName>) for interoperability.

Additionally, e-mail addresses, SHOULD conform to RFC 822:

8 Signatures

 Message producers may want to enable message recipients to determine whether a message was altered in transit and to verify that the claims in a particular security token apply to the producer of the message.

Demonstrating knowledge of a confirmation key associated with a token key-claim confirms the accompanying token claims. Knowledge of a confirmation key may be demonstrated using that key to create an XML Signature, for example. The relying party acceptance of the claims may depend on its confidence in the token. Multiple tokens may contain a key-claim for a signature and may be referenced from the signature using a <wsse:SecurityTokenReference>. A key-claim may be an X.509 Certificate token, or a Kerberos service ticket token to give two examples.

Because of the mutability of some SOAP headers, producers SHOULD NOT use the *Enveloped Signature Transform* defined in XML Signature. Instead, messages SHOULD explicitly include the elements to be signed. Similarly, producers SHOULD NOT use the *Enveloping Signature* defined in XML Signature [XMLSIG].

This specification allows for multiple signatures and signature formats to be attached to a message, each referencing different, even overlapping, parts of the message. This is important for many distributed applications where messages flow through multiple processing stages. For example, a producer may submit an order that contains an orderID header. The producer signs the orderID header and the body of the request (the contents of the order). When this is received by the order processing sub-system, it may insert a shippingID into the header. The order subsystem would then sign, at a minimum, the orderID and the shippingID, and possibly the body as well. Then when this order is processed and shipped by the shipping department, a shippedInfo header might be appended. The shipping department would sign, at a minimum, the shippedInfo and the shippingID and possibly the body and forward the message to the billing department for processing. The billing department can verify the signatures and determine a valid chain of trust for the order, as well as who authorized each step in the process.

All compliant implementations MUST be able to support the XML Signature standard.

8.1 Algorithms

This specification builds on XML Signature and therefore has the same algorithm requirements as those specified in the XML Signature specification.

The following table outlines additional algorithms that are strongly RECOMMENDED by this specification:

Algorithm Type	Algorithm	Algorithm URI
Canonicalization	Exclusive XML Canonicalization	http://www.w3.org/2001/10/xml-exc-c14n#

As well, the following table outlines additional algorithms that MAY be used:

Algorithm Type	Algorithm	Algorithm URI
Transform	SOAP Message Normalization	http://www.w3.org/TR/2003/NOTE-soap12- n11n-20030328/

The Exclusive XML Canonicalization algorithm addresses the pitfalls of general canonicalization that can occur from *leaky* namespaces with pre-existing signatures.

WSS: SOAP Message Security
Copyright © OASIS Open 2002-2004. All Rights Reserved.

Finally, if a producer wishes to sign a message before encryption, then following the ordering rules laid out in section 5, "Security Header", they SHOULD first prepend the signature element to the <wsse:Security> header, and then prepend the encryption element, resulting in a <wsse:Security> header that has the encryption element first, followed by the signature element:

Likewise, if a producer wishes to sign a message after encryption, they SHOULD first prepend the encryption element to the <wsse:Security> header, and then prepend the signature element. This will result in a <wsse:Security> header that has the signature element first, followed by the encryption element:

The XML Digital Signature WG has defined two canonicalization algorithms: XML Canonicalization and Exclusive XML Canonicalization. To prevent confusion, the first is also called Inclusive Canonicalization. Neither one solves all possible problems that can arise. The following informal discussion is intended to provide guidance on the choice of which one to use in particular circumstances. For a more detailed and technically precise discussion of these issues see: [XML-C14N] and [EXC-C14N].

There are two problems to be avoided. On the one hand, XML allows documents to be changed in various ways and still be considered equivalent. For example, duplicate namespace declarations can be removed or created. As a result, XML tools make these kinds of changes freely when processing XML. Therefore, it is vital that these equivalent forms match the same signature.

On the other hand, if the signature simply covers something like xx:foo, its meaning may change if xx is redefined. In this case the signature does not prevent tampering. It might be thought that the problem could be solved by expanding all the values in line. Unfortunately, there are mechanisms like XPATH which consider xx="http://example.com/"; to be different from yy="http://example.com/"; even though both xx and yy are bound to the same namespace. The fundamental difference between the Inclusive and Exclusive Canonicalization is the namespace declarations which are placed in the output. Inclusive Canonicalization copies all the declarations that are currently in force, even if they are defined outside of the scope of the signature. It also copies any xml: attributes that are in force, such as xml:lang or xml:base. This guarantees that all the declarations you might make use of will be unambiguously specified. The problem with this is that if the signed XML is moved into another XML document which has other declarations, the Inclusive Canonicalization will copy then and the signature will be invalid. This can even happen if you simply add an attribute in a different namespace to the surrounding context.

Exclusive Canonicalization tries to figure out what namespaces you are actually using and just copies those. Specifically, it copies the ones that are "visibly used", which means the ones that

are a part of the XML syntax. However, it does not look into attribute values or element content, so the namespace declarations required to process these are not copied. For example if you had an attribute like xx:foo="yy:bar" it would copy the declaration for xx, but not yy. (This can even happen without your knowledge because XML processing tools will add xsi:type if you use a schema subtype.) It also does not copy the xml: attributes that are declared outside the scope of the signature.

Exclusive Canonicalization allows you to create a list of the namespaces that must be declared, so that it will pick up the declarations for the ones that are not visibly used. The only problem is that the software doing the signing must know what they are. In a typical SOAP software environment, the security code will typically be unaware of all the namespaces being used by the application in the message body that it is signing.

Exclusive Canonicalization is useful when you have a signed XML document that you wish to insert into other XML documents. A good example is a signed SAML assertion which might be inserted as a XML Token in the security header of various SOAP messages. The Issuer who signs the assertion will be aware of the namespaces being used and able to construct the list. The use of Exclusive Canonicalization will insure the signature verifies correctly every time. Inclusive Canonicalization is useful in the typical case of signing part or all of the SOAP body in accordance with this specification. This will insure all the declarations fall under the signature, even though the code is unaware of what namespaces are being used. At the same time, it is

less likely that the signed data (and signature element) will be inserted in some other XML document. Even if this is desired, it still may not be feasible for other reasons, for example there may be ld's with the same value defined in both XML documents.

In other situations it will be necessary to study the requirements of the application and the

In other situations it will be necessary to study the requirements of the application and the detailed operation of the canonicalization methods to determine which is appropriate. This section is non-normative.

8.2 Signing Messages

The <wsse:Security> header block MAY be used to carry a signature compliant with the XML Signature specification within a SOAP Envelope for the purpose of signing one or more elements in the SOAP Envelope. Multiple signature entries MAY be added into a single SOAP Envelope within one <wsse:Security> header block. Producers SHOULD sign all important elements of the message, and careful thought must be given to creating a signing policy that requires signing of parts of the message that might legitimately be altered in transit.

936 SOAP applications MUST satisfy the following conditions:

A compliant implementation MUST be capable of processing the required elements defined in the XML Signature specification.

To add a signature to a <wsse:Security>header block, a <ds:Signature> element

To add a signature to a wsse:Security> header block, a <ds:Signature> element
conforming to the XML Signature specification MUST be prepended to the existing content of the
wsse:Security> header block, in order to indicate to the receiver the correct order of
operations. All the <ds:Reference> elements contained in the signature SHOULD refer to a
resource within the enclosing SOAP envelope as described in the XML Signature specification.
However, since the SOAP message exchange model allows intermediate applications to modify
the Envelope (add or delete a header block; for example), XPath filtering does not always result
in the same objects after message delivery. Care should be taken in using XPath filtering so that
there is no subsequent validation failure due to such modifications.

The problem of modification by intermediaries (especially active ones) is applicable to more than just XPath processing. Digital signatures, because of canonicalization and digests, present particularly fragile examples of such relationships. If overall message processing is to remain robust, intermediaries must exercise care that the transformation algorithms used do not affect the validity of a digitally signed component.

the validity of a digitally signed component.

Due to security concerns with namespaces, this specification strongly RECOMMENDS the use of the "Exclusive XML Canonicalization" algorithm or another canonicalization algorithm that provides equivalent or greater protection.

For processing efficiency it is RECOMMENDED to have the signature added and then the security token pre-pended so that a processor can read and cache the token before it is used.

8.3 Signing Tokens

It is often desirable to sign security tokens that are included in a message or even external to the message. The XML Signature specification provides several common ways for referencing information to be signed such as URIs, IDs, and XPath, but some token formats may not allow tokens to be referenced using URIs or IDs and XPaths may be undesirable in some situations. This specification allows different tokens to have their own unique reference mechanisms which are specified in their profile as extensions to the <wsse:SecurityTokenReference> element. This element provides a uniform referencing mechanism that is guaranteed to work with all token formats. Consequently, this specification defines a new reference option for XML Signature: the STR Dereference Transform.

This transform is specified by the URI #STR-Transform (Note that URI fragments are relative to this document's URI) and when applied to a <wsse:SecurityTokenReference> element it means that the output is the token referenced by the <wsse:SecurityTokenReference> element not the element itself.

As an overview the processing model is to echo the input to the transform except when a <wsse:SecurityTokenReference> element is encountered. When one is found, the element is not echoed, but instead, it is used to locate the token(s) matching the criteria and rules defined by the <wsse:SecurityTokenReference> element and echo it (them) to the output.
Consequently, the output of the transformation is the resultant sequence representing the input with any <wsse:SecurityTokenReference> elements replaced by the referenced security token(s) matched.

The following illustrates an example of this transformation which references a token contained within the message envelope:

```
981
 982
 983
           <wsse:SecurityTokenReference wsu:Id="Str1">
 984
 985
           </wsse:SecurityTokenReference>
 986
 987
           <ds:Signature xmlns:ds="http://www.w3.org/2000/09/xmldsig#">
 988
                <ds:SignedInfo>
 989
 990
                   <ds:Reference URI="#Str1">
 991
                    <ds:Transforms>
 992
                       <ds:Transform
 993
                            Algorithm="...#STR-Transform">
 994
                         <wsse:TransformationParameters>
 995
                            <ds:CanonicalizationMethod
 996
                                   Algorithm="http://www.w3.org/TR/2001/REC-xml-
 997
           c14n-20010315" />
 998
                        </wsse:TransformationParameters>
 999
                      </ds:Transform>
1000
                     <ds:DigestMethod Algorithm=</pre>
1001
                                        "http://www.w3.org/2000/09/xmldsig#shal"/>
1002
                    <ds:DigestValue>...</ds:DigestValue>
1003
                  </ds:Reference>
1004
                </ds:SignedInfo>
1005
                 <ds:SignatureValue></ds:SignatureValue>
1006
           </ds:Signature>
1007
```

The following describes the attributes and elements listed in the example above: /wsse:TransformationParameters

This element is used to wrap parameters for a transformation allows elements even from the XML Signature namespace.

1013 /wsse:TransformationParameters/ds:Canonicalization

This specifies the canolicalization algorithm to apply to the selected data.

/wsse:TransformationParameters/{any}

This is an extensibility mechanism to allow different (extensible) parameters to be specified in the future. Unrecognized parameters SHOULD cause a fault.

/wsse:TransformationParameters/@{any}

This is an extensibility mechanism to allow additional attributes, based on schemas, to be added to the element in the future. Unrecognized attributes SHOULD cause a fault.

1020 1021 1022

1023

1025 1026

1027

1028

1030

1031

1032

1033

1034

1035

1036

1037

1038

1039

1040

1041

1042

1043

1044 1045

1046

1047

1048 1049

1050 1051

1052

1053

1054 1055

1056

10571058

1059

1060

1061

1062

1014

1015 1016

1017

1018

1019

The following is a detailed specification of the transformation.

The algorithm is identified by the URI: #STR-Transform

1024 Transform Input:

• The input is a node set. If the input is an octet stream, then it is automatically parsed; cf. XML Digital Signature [XMLSIG].

Transform Output:

The output is an octet steam.

1029 Syntax:

• The transform takes a single mandatory parameter, a <ds:CanonicalizationMethod> element, which is used to serialize the input node set. Note, however, that the output may not be strictly in canonical form, per the canonicalization algorithm; however, the output is canonical, in the sense that it is unambiguous. However, because of syntax requirements in the XML Signature definition, this parameter MUST be wrapped in a

<wsse:TransformationParameters> element.

Processing Rules:

- Let N be the input node set.
- Let R be the set of all <wsse:SecurityTokenReference> elements in N.
- For each Ri in R, let Di be the result of dereferencing Ri.
- If Di cannot be determined, then the transform MUST signal a failure.
- If Di is an XML security token (e.g., a SAML assertion or a <wsse:BinarySecurityToken> element), then let Ri' be Di.Otherwise, Di is a raw binary security token; i.e., an octet stream. In this case, let Ri' be a node set consisting of a <wsse:BinarySecurityToken> element, utilizing the same namespace prefix as the <wsse:SecurityTokenReference> element Ri, with no EncodingType attribute, a ValueType attribute identifying the content of the security token, and text content consisting of the binary-encoded security token, with no white space.
- Finally, employ the canonicalization method specified as a parameter to the transform to serialize N to produce the octet stream output of this transform; but, in place of any dereferenced <wsse:SecurityTokenReference</pre> element Ri and its descendants, process the dereferenced node set Ri' instead. During this step, canonicalization of the replacement node set MUST be augmented as follows:
 - Note: A namespace declaration xmlns=" MUST be emitted with every apex element that has no namespace node declaring a value for the default namespace; cf. XML Decryption Transform.

8.4 Signature Validation

The validation of a <ds:Signature> element inside an <wsse:Security> header block SHALL fail if:

- the syntax of the content of the element does not conform to this specification, or
- the validation of the signature contained in the element fails according to the core validation of the XML Signature specification [XMLSIG], or

• the application applying its own validation policy rejects the message for some reason (e.g., the signature is created by an untrusted key – verifying the previous two steps only performs cryptographic validation of the signature).

If the validation of the signature element fails, applications MAY report the failure to the producer using the fault codes defined in Section 12 Error Handling.

8.5 Example

1063

1064

1065

1066 1067

1068 1069

1070

The following sample message illustrates the use of integrity and security tokens. For this example, only the message body is signed.

```
1071
1072
            <?xml version="1.0" encoding="utf-8"?>
1073
            <S11:Envelope xmlns:S11="..." xmlns:wsse="..." xmlns:wsu="..."
1074
            xmlns:ds="...">
1075
               <S11:Header>
1076
                  <wsse:Security>
1077
                     <wsse:BinarySecurityToken</pre>
1078
                                  ValueType="...#X509v3"
1079
                                  EncodingType="...#Base64Binary"
1080
                                  wsu:Id="X509Token">
1081
                               MIIEZzCCA9CgAwIBAgIQEmtJZc0rqrKh5i...
1082
                     </wsse:BinarySecurityToken>
1083
                     <ds:Signature>
1084
                        <ds:SignedInfo>
1085
                            <ds:CanonicalizationMethod Algorithm=</pre>
1086
                                  "http://www.w3.org/2001/10/xml-exc-c14n#"/>
1087
                            <ds:SignatureMethod Algorithm=</pre>
1088
                                  "http://www.w3.org/2000/09/xmldsig#rsa-sha1"/>
1089
                            <ds:Reference URI="#myBody">
1090
                               <ds:Transforms>
1091
                                  <ds:Transform Algorithm=
1092
                                        "http://www.w3.org/2001/10/xml-exc-c14n#"/>
1093
                               </ds:Transforms>
1094
                               <ds:DigestMethod Algorithm=</pre>
1095
                                    "http://www.w3.org/2000/09/xmldsig#sha1"/>
1096
                               <ds:DigestValue>EULddytSo1...</ds:DigestValue>
1097
                            </ds:Reference>
1098
                        </ds:SignedInfo>
1099
                        <ds:SignatureValue>
1100
                          BL8jdfToEb11/vXcMZNNjPOV...
1101
                        </ds:SignatureValue>
1102
                        <ds:KeyInfo>
1103
                             <wsse:SecurityTokenReference>
1104
                                 <wsse:Reference URI="#X509Token"/>
1105
                             </wsse:SecurityTokenReference>
1106
                        </ds:KeyInfo>
1107
                     </ds:Signature>
1108
                  </wsse:Security>
1109
               </S11:Header>
1110
               <S11:Body wsu:Id="myBody">
1111
                  <tru:StockSymbol xmlns:tru="http://www.fabrikam123.com/payloads">
1112
                    QQQ
1113
                  </tru:StockSymbol>
1114
               </S11:Body>
1115
            </S11:Envelope>
```

9 Encryption

- This specification allows encryption of any combination of body blocks, header blocks, and any of these sub-structures by either a common symmetric key shared by the producer and the recipient or a symmetric key carried in the message in an encrypted form.
- 1120 In order to allow this flexibility, this specification leverages the XML Encryption standard.
- 1121 Specifically what this specification describes is how three elements (listed below and defined in
- 1122 XML Encryption) can be used within the <wsse:Security> header block. When a producer or
- an active intermediary encrypts portion(s) of a SOAP message using XML Encryption they MUST
- prepend a sub-element to the <wsse:Security> header block. Furthermore, the encrypting
- 1125 party MUST either prepend the sub-element to an existing <wsse</pre>: Security> header block for
- the intended recipients or create a new <wsse:Security> header block and insert the sub-
- element. The combined process of encrypting portion(s) of a message and adding one of these
- sub-elements is called an encryption step hereafter. The sub-element MUST contain the
- information necessary for the recipient to identify the portions of the message that it is able to
- 1130 decrypt.

1132

1146

1147

1148

1116

All compliant implementations MUST be able to support the XML Encryption standard [XMLENC].

9.1 xenc:ReferenceList

- 1133 The <p
- 1134 create a manifest of encrypted portion(s), which are expressed as <xenc: EncryptedData>
- 1135 elements within the envelope. An element or element content to be encrypted by this encryption
- 1136 step MUST be replaced by a corresponding <xenc:EncryptedData> according to XML

- 1139 <xenc:ReferenceList> element.
- 1140 Although in XML Encryption [XMLENC], <xenc:ReferenceList> was originally designed to
- be used within an tedKey element (which implies that all the referenced
- 1142 <xenc:EncryptedData> elements are encrypted by the same key), this specification allows
- 1143 that that that that that the same the sa
- 1144 MAY be encrypted by different keys. Each encryption key can be specified in <ds:KeyInfo>
- - A typical situation where the xenc:ReferenceList> sub-element is useful is that the
 producer and the recipient use a shared secret key. The following illustrates the use of this subelement:

```
1149
1150
           <S11:Envelope xmlns:S11="..." xmlns:wsse="..." xmlns:wsu="..."
1151
           xmlns:ds="..." xmlns:xenc="...">
1152
               <S11:Header>
1153
                   <wsse:Security>
1154
                       <xenc:ReferenceList>
1155
                          <xenc:DataReference URI="#bodyID"/>
1156
                       </xenc:ReferenceList>
1157
                   </wsse:Security>
1158
               </S11:Header>
1159
               <S11:Body>
                   <xenc:EncryptedData Id="bodyID">
1160
1161
                     <ds:KeyInfo>
1162
                       <ds:KeyName>CN=Hiroshi Maruyama, C=JP</ds:KeyName>
1163
                     </ds:KeyInfo>
1164
                     <xenc:CipherData>
1165
                       <xenc:CipherValue>...
1166
                     </xenc:CipherData>
```

9.2 xenc:EncryptedKey

11701171

1172

1173

1174

1175

1176

1177

1178

1179

1180

1181

1213

1214

1215

1216

1217

1218 1219

1220

1221

This construct is useful when encryption is done by a randomly generated symmetric key that is in turn encrypted by the recipient's public key. The following illustrates the use of this element:

```
1182
1183
            <S11:Envelope xmlns:S11="..." xmlns:wsse="..." xmlns:wsu="..."
1184
           xmlns:ds="..." xmlns:xenc="...">
1185
                <S11:Header>
1186
                    <wsse:Security>
1187
                          <xenc:EncryptedKey>
1188
1189
                            <ds:KeyInfo>
1190
                              <wsse:SecurityTokenReference>
1191
                                <ds:X509IssuerSerial>
1192
                                  <ds:X509IssuerName>
1193
                                    DC=ACMECorp, DC=com
1194
                                    </ds:X509IssuerName>
1195
            <ds:X509SerialNumber>12345678</ds:X509SerialNumber>
1196
                                </ds:X509IssuerSerial>
1197
                              </wsse:SecurityTokenReference>
1198
                            </ds:KeyInfo>
1199
1200
                          </xenc:EncryptedKey>
1201
1202
                    </wsse:Security>
1203
               </S11:Header>
1204
               <S11:Body>
1205
                    <xenc:EncryptedData Id="bodyID">
1206
                        <xenc:CipherData>
1207
                          <xenc:CipherValue>.../xenc:CipherValue>
1208
                        </xenc:CipherData>
1209
                    </xenc:EncryptedData>
1210
                </S11:Body>
1211
           </S11:Envelope>
1212
```

While XML Encryption specifies that <menc:EncryptedKey> elements MAY be specified in <menc:EncryptedData> elements, this specification strongly RECOMMENDS that <menc:EncryptedKey> elements be placed in the <menc:Security> header.

9.3 Processing Rules

Encrypted parts or using one of the sub-elements defined above MUST be in compliance with the XML Encryption specification. An encrypted SOAP envelope MUST still be a valid SOAP envelope. The message creator MUST NOT encrypt the <S11:Envelope>, <S12:Envelope>,, <S11:Header>, <S12:Header>, or <S11:Body>, <S12:Body> elements but MAY encrypt child elements of either the <S11:Header>, <S12:Header> and

- 1222 <S11:Body> or <S12:Body> elements. Multiple steps of encryption MAY be added into a
- 1223 single <wsse:Security> header block if they are targeted for the same recipient.
- 1224 When an element or element content inside a SOAP envelope (e.g. the contents of the
- 1225 <S11:Body> or <S12:Body> elements) are to be encrypted, it MUST be replaced by an
- 1226 <mace: EncryptedData>, according to XML Encryption and it SHOULD be referenced from the
- 1227 <xenc:ReferenceList> element created by this encryption step.

9.3.1 Encryption

1228

1232

1233

1234

1235

1236

1237

1238

1239

1240

1241

1242

1243 1244

1245

1246

1247

1248

1249

1250

1251

1253

The general steps (non-normative) for creating an encrypted SOAP message in compliance with this specification are listed below (note that use of <xenc:ReferenceList> is

RECOMMENDED).

- Create a new SOAP envelope.
 - Create a <wsse:Security> header
 - When an <xenc: EncryptedKey> is used, create a <xenc: EncryptedKey> subelement of the <wsse: Security> element. This <xenc: EncryptedKey> subelement SHOULD contain an <xenc: ReferenceList> sub-element, containing a
 <xenc: DataReference> to each <xenc: EncryptedData> element that was
 encrypted using that key.
 - Locate data items to be encrypted, i.e., XML elements, element contents within the target SOAP envelope.
 - Encrypt the data items as follows: For each XML element or element content within the target SOAP envelope, encrypt it according to the processing rules of the XML Encryption specification [XMLENC]. Each selected original element or element content MUST be removed and replaced by the resulting <xenc:EncryptedData> element.
 - The optional <ds:KeyInfo> element in the <xenc:EncryptedData> element MAY reference another <ds:KeyInfo> element. Note that if the encryption is based on an attached security token, then a <wsse:SecurityTokenReference> element SHOULD be added to the <ds:KeyInfo> element to facilitate locating it.
 - Create an <xenc:DataReference> element referencing the generated <xenc:EncryptedData> elements. Add the created <xenc:DataReference> element to the <xenc:ReferenceList>.
- Copy all non-encrypted data.

9.3.2 Decryption

- 1254 On receiving a SOAP envelope containing encryption header elements, for each encryption
- 1255 header element the following general steps should be processed (non-normative):
- 1256 Identify any decryption keys that are in the recipient's possession, then identifying any message elements that it is able to decrypt.
- 1258 Locate the <xenc: EncryptedData> items to be decrypted (possibly using the
- 1260 Decrypt them as follows:
- For each element in the target SOAP envelope, decrypt it according to the processing rules of the
- 1262 XML Encryption specification and the processing rules listed above.
- 1263 If the decryption fails for some reason, applications MAY report the failure to the producer using
- the fault code defined in Section 12 Error Handling of this specification.
- 1265 It is possible for overlapping portions of the SOAP message to be encrypted in such a way that
- they are intended to be decrypted by SOAP nodes acting in different Roles. In this case, the
- 1267 <mac:ReferenceList> or <mac:EncryptedKey> elements identifying these encryption
- 1268 operations will necessarily appear in different <wsse:Security> headers. Since SOAP does
- 1269 not provide any means of specifying the order in which different Roles will process their
- respective headers, this order is not specified by this specification and can only be determined by
- 1271 a prior agreement.

9.4 Decryption Transformation

The ordering semantics of the <wsse:Security> header are sufficient to determine if
signatures are over encrypted or unencrypted data. However, when a signature is included in
one <wsse:Security> header and the encryption data is in another <wsse:Security>
header, the proper processing order may not be apparent.

If the producer wishes to sign a message that MAY subsequently be encrypted by an
intermediary then the producer MAY use the Decryption Transform for XML Signature to explicitly
specify the order of decryption.

10 Security Timestamps

1281

1295 1296

1297

1298

1299

1300

1301

1302 1303

1304

1305

1306 1307

1308 1309

1310

1311

1312

1313

1314 1315

1316

1317

1318

1319

1320

1321

1322

1323

1324

1325

1326 1327

1328

1329

1330

1282 It is often important for the recipient to be able to determine the *freshness* of security semantics.

1283 In some cases, security semantics may be so stale that the recipient may decide to ignore it.

1284 This specification does not provide a mechanism for synchronizing time. The assumption is that

1285 time is trusted or additional mechanisms, not described here, are employed to prevent replay.

1286 This specification defines and illustrates time references in terms of the xsd:dateTime type

1287 defined in XML Schema. It is RECOMMENDED that all time references use this type. It is further

RECOMMENDED that all references be in UTC time. Implementations MUST NOT generate time 1288 1289 instants that specify leap seconds. If, however, other time types are used, then the ValueType

attribute (described below) MUST be specified to indicate the data type of the time format.

1290 1291 Requestors and receivers SHOULD NOT rely on other applications supporting time resolution

1292 finer than milliseconds.

1293 The <wsu:Timestamp> element provides a mechanism for expressing the creation and 1294 expiration times of the security semantics in a message.

All times MUST be in UTC format as specified by the XML Schema type (dateTime). It should be noted that times support time precision as defined in the XML Schema specification.

The <wsu:Timestamp> element is specified as a child of the <wsse:Security> header and may only be present at most once per header (that is, per SOAP actor/role).

The ordering within the element is as illustrated below. The ordering of elements in the <wsu:Timestamp> element is fixed and MUST be preserved by intermediaries.

The schema outline for the <wsu:Timestamp> element is as follows:

```
<wsu:Timestamp wsu:Id="...">
    <wsu:Created ValueType="...">...</wsu:Created>
    <wsu:Expires ValueType="...">...</wsu:Expires>
</wsu:Timestamp>
```

The following describes the attributes and elements listed in the schema above:

/wsu:Timestamp

This is the element for indicating message timestamps.

/wsu:Timestamp/wsu:Created

This represents the creation time of the security semantics. This element is optional, but can only be specified once in a <wsu:Timestamp> element. Within the SOAP processing model, creation is the instant that the infoset is serialized for transmission. The creation time of the message SHOULD NOT differ substantially from its transmission time. The difference in time should be minimized.

/wsu:Timestamp/wsu:Expires

This element represents the expiration of the security semantics. This is optional, but can appear at most once in a <wsu:Timestamp> element. Upon expiration, the requestor asserts that its security semantics are no longer valid. It is strongly RECOMMENDED that recipients (anyone who processes this message) discard (ignore) any message whose security semantics have passed their expiration. A Fault code (wsu:MessageExpired) is provided if the recipient wants to inform the requestor that its security semantics were expired. A service MAY issue a Fault indicating the security semantics have expired.

/wsu:Timestamp/{any}

This is an extensibility mechanism to allow additional elements to be added to the element. Unrecognized elements SHOULD cause a fault.

/wsu:Timestamp/@wsu:Id

This optional attribute specifies an XML Schema ID that can be used to reference this element (the timestamp). This is used, for example, to reference the timestamp in a XML Signature.

/wsu:Timestamp/@{any}

This is an extensibility mechanism to allow additional attributes to be added to the element. Unrecognized attributes SHOULD cause a fault.

The expiration is relative to the requestor's clock. In order to evaluate the expiration time, recipients need to recognize that the requestor's clock may not be synchronized to the recipient's clock. The recipient, therefore, MUST make an assessment of the level of trust to be placed in the requestor's clock, since the recipient is called upon to evaluate whether the expiration time is in the past relative to the requestor's, not the recipient's, clock. The recipient may make a judgment of the requestor's likely current clock time by means not described in this specification, for example an out-of-band clock synchronization protocol. The recipient may also use the creation time and the delays introduced by intermediate SOAP roles to estimate the degree of clock skew.

The following example illustrates the use of the <wsu:Timestamp> element and its content.

```
1347
1348
           <S11:Envelope xmlns:S11="..." xmlns:wsse="..." xmlns:wsu="...">
1349
             <S11:Header>
1350
               <wsse:Security>
1351
                 <wsu:Timestamp wsu:Id="timestamp">
1352
                     <wsu:Created>2001-09-13T08:42:00Z</wsu:Created>
1353
                     <wsu:Expires>2001-10-13T09:00:00Z</wsu:Expires>
1354
                 </wsu:Timestamp>
1355
1356
                </wsse:Security>
1357
1358
             </S11:Header>
1359
             <S11:Body>
1360
1361
              </S11:Body>
1362
           </S11:Envelope>
```

11 Extended Example

13631364

1365

1366

1367

The following sample message illustrates the use of security tokens, signatures, and encryption. For this example, the timestamp and the message body are signed prior to encryption. The decryption transformation is not needed as the signing/encryption order is specified within the <wsse:Security> header.

```
1368
1369
            (001) <?xml version="1.0" encoding="utf-8"?>
1370
            (002) <S11:Envelope xmlns:S11="..." xmlns:wsse="..." xmlns:wsu="..."
1371
            xmlns:xenc="..." xmlns:ds="...">
1372
            (003)
                   <S11:Header>
1373
            (004)
                       <wsse:Security>
1374
            (005)
                          <wsu:Timestamp wsu:Id="T0">
1375
            (006)
                             <wsu:Created>
1376
            (007)
                                     2001-09-13T08:42:00Z</wsu:Created>
1377
            (800)
                           </wsu:Timestamp>
1378
            (009)
1379
            (010)
                           <wsse:BinarySecurityToken</pre>
1380
                                  ValueType="...#X509v3"
1381
                                  wsu:Id="X509Token"
1382
                                  EncodingType="...#Base64Binary">
1383
            (011)
                          MIIEZzCCA9CgAwIBAgIQEmtJZc0rqrKh5i...
1384
            (012)
                          </wsse:BinarySecurityToken>
1385
            (013)
                           <xenc:EncryptedKey>
1386
            (014)
                               <xenc:EncryptionMethod Algorithm=</pre>
1387
                                     "http://www.w3.org/2001/04/xmlenc#rsa-1_5"/>
1388
            (015)
                               <ds:KeyInfo>
1389
            (016)
                                  <wsse:KeyIdentifier</pre>
1390
                                      EncodingType="...#Base64Binary"
1391
                                ValueType="...#X509v3">MIGfMa0GCSq...
1392
            (017)
                                  </wsse:KeyIdentifier>
1393
            (018)
                               </ds:KeyInfo>
1394
            (019)
                               <xenc:CipherData>
1395
            (020)
                                  <xenc:CipherValue>d2FpbmdvbGRfE0lm4byV0...
1396
            (021)
                                  </xenc:CipherValue>
1397
            (022)
                               </xenc:CipherData>
1398
            (023)
                               <xenc:ReferenceList>
1399
            (024)
                                   <xenc:DataReference URI="#enc1"/>
1400
            (025)
                               </xenc:ReferenceList>
1401
            (026)
                          </xenc:EncryptedKey>
1402
            (027)
                          <ds:Signature>
1403
            (028)
                              <ds:SignedInfo>
1404
                                 <ds:CanonicalizationMethod</pre>
            (029)
1405
                               Algorithm="http://www.w3.org/2001/10/xml-exc-c14n#"/>
1406
            (030)
                                 <ds:SignatureMethod
1407
                            Algorithm="http://www.w3.org/2000/09/xmldsig#rsa-sha1"/>
1408
            (031)
                                 <ds:Reference URI="#T0">
1409
            (032)
                                    <ds:Transforms>
1410
            (033)
                                       <ds:Transform
1411
                               Algorithm="http://www.w3.org/2001/10/xml-exc-c14n#"/>
1412
            (034)
                                    </ds:Transforms>
1413
            (035)
                                    <ds:DigestMethod
1414
                                Algorithm="http://www.w3.org/2000/09/xmldsig#sha1"/>
1415
                                    <ds:DigestValue>LyLsF094hPi4wPU...
            (036)
1416
            (037)
                                     </ds:DigestValue>
1417
            (038)
                                 </ds:Reference>
1418
            (039)
                                 <ds:Reference URI="#body">
1419
            (040)
                                    <ds:Transforms>
1420
            (041)
                                       <ds:Transform
```

```
1421
                               Algorithm="http://www.w3.org/2001/10/xml-exc-c14n#"/>
1422
            (042)
                                    </ds:Transforms>
1423
            (043)
                                    <ds:DigestMethod
1424
                               Algorithm="http://www.w3.org/2000/09/xmldsig#sha1"/>
1425
            (044)
                                    <ds:DigestValue>LyLsF094hPi4wPU...
1426
            (045)
                                     </ds:DigestValue>
1427
            (046)
                                 </ds:Reference>
1428
            (047)
                              </ds:SignedInfo>
1429
            (048)
                              <ds:SignatureValue>
1430
            (049)
                                       Hp1ZkmFZ/2kQLXDJbchm5gK...
1431
            (050)
                             </ds:SignatureValue>
1432
            (051)
                             <ds:KeyInfo>
1433
                                  <wsse:SecurityTokenReference>
            (052)
1434
            (053)
                                      <wsse:Reference URI="#X509Token"/>
1435
            (054)
                                  </wsse:SecurityTokenReference>
1436
            (055)
                              </ds:KeyInfo>
1437
            (056)
                          </ds:Signature>
1438
            (057)
                       </wsse:Security>
1439
                    </S11:Header>
            (058)
1440
                    <S11:Body wsu:Id="body">
            (059)
1441
            (060)
                       <xenc:EncryptedData</pre>
1442
                               Type="http://www.w3.org/2001/04/xmlenc#Element"
1443
                               wsu:Id="enc1">
1444
            (061)
                          <xenc:EncryptionMethod</pre>
1445
                          Algorithm="http://www.w3.org/2001/04/xmlenc#tripledes-
1446
            cbc"/>
1447
            (062)
                          <xenc:CipherData>
1448
            (063)
                              <xenc:CipherValue>d2FpbmdvbGRfE0lm4byV0...
1449
            (064)
                              </xenc:CipherValue>
1450
            (065)
                          </xenc:CipherData>
1451
                       </xenc:EncryptedData>
            (066)
1452
            (067)
                    </S11:Body>
1453
            (068) </S11:Envelope>
```

Let's review some of the key sections of this example:

1454

1455 1456

1457

1458

1459

1460

1461 1462

1463

1464

1465

1466

1467 1468

1469

Lines (003)-(058) contain the SOAP message headers.

Lines (004)-(057) represent the <wsse:Security> header block. This contains the securityrelated information for the message.

Lines (005)-(008) specify the timestamp information. In this case it indicates the creation time of the security semantics.

Lines (010)-(012) specify a security token that is associated with the message. In this case, it specifies an X.509 certificate that is encoded as Base64. Line (011) specifies the actual Base64 encoding of the certificate.

Lines (013)-(026) specify the key that is used to encrypt the body of the message. Since this is a symmetric key, it is passed in an encrypted form. Line (014) defines the algorithm used to encrypt the key. Lines (015)-(018) specify the identifier of the key that was used to encrypt the symmetric key. Lines (019)-(022) specify the actual encrypted form of the symmetric key. Lines (023)-(025) identify the encryption block in the message that uses this symmetric key. In this case it is only used to encrypt the body (Id="enc1").

Lines (027)-(056) specify the digital signature. In this example, the signature is based on the X.509 certificate. Lines (028)-(047) indicate what is being signed. Specifically, line (039) references the message body.

1473 Lines (048)-(050) indicate the actual signature value – specified in Line (043).

Lines (052)-(054) indicate the key that was used for the signature. In this case, it is the X.509 certificate included in the message. Line (053) provides a URI link to the Lines (010)-(012).

1476 The body of the message is represented by Lines (059)-(067).

Lines (060)-(066) represent the encrypted metadata and form of the body using XML Encryption.

Line (060) indicates that the "element value" is being replaced and identifies this encryption. Line

1479 (061) specifies the encryption algorithm – Triple-DES in this case. Lines (063)-(064) contain the

actual cipher text (i.e., the result of the encryption). Note that we don't include a reference to the key as the key references this encryption – Line (024).

12 Error Handling

1482

1485

1486 1487

1488 1489

1490

1491

1492

1493 1494

1495

1496

1497

1498

1499

1500 1501

1502

There are many circumstances where an *error* can occur while processing security information.

For example:

- Invalid or unsupported type of security token, signing, or encryption
- Invalid or unauthenticated or unauthenticatable security token
- Invalid signature
- Decryption failure
- Referenced security token is unavailable
- Unsupported namespace

If a service does not perform its normal operation because of the contents of the Security header, then that MAY be reported using SOAP's Fault Mechanism. This specification does not mandate that faults be returned as this could be used as part of a denial of service or cryptographic attack. We combine signature and encryption failures to mitigate certain types of attacks. If a failure is returned to a producer then the failure MUST be reported using the SOAP Fault mechanism. The following tables outline the predefined security fault codes. The "unsupported" classes of errors are as follows. Note that the reason text provided below is RECOMMENDED, but alternative text MAY be provided if more descriptive or preferred by the implementation. The tables below are defined in terms of SOAP 1.1. For SOAP 1.2, the Fault/Code/Value is env: Sender (as defined in SOAP 1.2) and the Fault/Code/Subcode/Value is the faultcode below and the Fault/Reason/Text is the faultstring below.

Error that occurred (faultstring)	Faultcode
An unsupported token was provided	wsse:UnsupportedSecurityToken
An unsupported signature or encryption algorithm was used	wsse:UnsupportedAlgorithm

1503 The "failure" class of errors are:

Error that occurred (faultstring)	faultcode
An error was discovered processing the <pre><wsse:security> header.</wsse:security></pre>	wsse:InvalidSecurity
An invalid security token was provided	wsse:InvalidSecurityToken
The security token could not be authenticated or authorized	wsse:FailedAuthentication
The signature or decryption was invalid	wsse:FailedCheck
Referenced security token could not be retrieved	wsse:SecurityTokenUnavailable

13 Security Considerations

1505 1506

1507

1508

1509

1504

As stated in the Goals and Requirements section of this document, this specification is meant to provide extensible framework and flexible syntax, with which one could implement various security mechanisms. This framework and syntax by itself does not provide any guarantee of security. When implementing and using this framework and syntax, one must make every effort to ensure that the result is not vulnerable to any one of a wide range of attacks.

1510 1511

13.1 General Considerations

1513 1514

1515

1516 1517

1512

It is not feasible to provide a comprehensive list of security considerations for such an extensible set of mechanisms. A complete security analysis MUST be conducted on specific solutions based on this specification. Below we illustrate some of the security concerns that often come up with protocols of this type, but we stress that this is not an exhaustive list of concerns.

1518 1519 freshness guarantee (e.g., the danger of replay, delayed messages and the danger of relying on timestamps assuming secure clock synchronization)

1520 1521 1522 proper use of digital signature and encryption (signing/encrypting critical parts of the message, interactions between signatures and encryption), i.e., signatures on (content of) encrypted messages leak information when in plain-text)

1523

protection of security tokens (integrity)

1524 1525

the danger of using passwords without outmost protection (i.e. dictionary attacks against passwords, replay, insecurity of password derived keys, ...)

1526 1527

the use of randomness (or strong pseudo-randomness)

certificate verification (including revocation issues)

1528 1529 interaction between the security mechanisms implementing this standard and other system component

1530

man-in-the-middle attacks

1531 1532 1533

There are other security concerns that one may need to consider in security protocols. The list above should not be used as a "check list" instead of a comprehensive security analysis. The next section will give a few details on some of the considerations in this list.

1534 1535

1536

1537

13.2 Additional Considerations

PKI attacks (i.e. identity mix-ups)

13.2.1 Replay

1538 1539

Digital signatures alone do not provide message authentication. One can record a signed

message and resend it (a replay attack). It is strongly RECOMMENDED that messages include 1540 digitally signed elements to allow message recipients to detect replays of the message when the

1541 messages are exchanged via an open network. These can be part of the message or of the

headers defined from other SOAP extensions. Four typical approaches are: Timestamp, 1542

Sequence Number, Expirations and Message Correlation. Signed timestamps MAY be used to 1543 1544

keep track of messages (possibly by caching the most recent timestamp from a specific service) and detect replays of previous messages. It is RECOMMENDED that timestamps be cached for 1545

1546 a given period of time, as a guideline, a value of five minutes can be used as a minimum to detect 1547

replays, and that timestamps older than that given period of time set be rejected in interactive

1548 scenarios.

1549 **13.2.2 Combining Security Mechanisms**

- 1550 This specification defines the use of XML Signature and XML Encryption in SOAP headers. As
- one of the building blocks for securing SOAP messages, it is intended to be used in conjunction
- 1552 with other security techniques. Digital signatures need to be understood in the context of other
- security mechanisms and possible threats to an entity.
- 1554 Implementers should also be aware of all the security implications resulting from the use of digital
- 1555 signatures in general and XML Signature in particular. When building trust into an application
- 1556 based on a digital signature there are other technologies, such as certificate evaluation, that must
- be incorporated, but these are outside the scope of this document.
- 1558 As described in XML Encryption, the combination of signing and encryption over a common data
- 1559 item may introduce some cryptographic vulnerability. For example, encrypting digitally signed
- data, while leaving the digital signature in the clear, may allow plain text guessing attacks.

13.2.3 Challenges

1561

1566

- When digital signatures are used for verifying the claims pertaining to the sending entity, the
- 1563 producer must demonstrate knowledge of the confirmation key. One way to achieve this is to use
- a challenge-response type of protocol. Such a protocol is outside the scope of this document.
- To this end, the developers can attach timestamps, expirations, and sequences to messages.

13.2.4 Protecting Security Tokens and Keys

- 1567 Implementers should be aware of the possibility of a token substitution attack. In any situation
- 1568 where a digital signature is verified by reference to a token provided in the message, which
- specifies the key, it may be possible for an unscrupulous producer to later claim that a different
- token, containing the same key, but different information was intended.
- 1571 An example of this would be a user who had multiple X.509 certificates issued relating to the
- same key pair but with different attributes, constraints or reliance limits. Note that the signature of
- the token by its issuing authority does not prevent this attack. Nor can an authority effectively
- prevent a different authority from issuing a token over the same key if the user can prove
- 1575 possession of the secret.
- 1576 The most straightforward counter to this attack is to insist that the token (or its unique identifying
- 1577 data) be included under the signature of the producer. If the nature of the application is such that
- 1578 the contents of the token are irrelevant, assuming it has been issued by a trusted authority, this
- 1579 attack may be ignored. However because application semantics may change over time, best
- 1580 practice is to prevent this attack.
- 1581 Requestors should use digital signatures to sign security tokens that do not include signatures (or
- other protection mechanisms) to ensure that they have not been altered in transit. It is strongly
- 1583 RECOMMENDED that all relevant and immutable message content be signed by the producer.
- 1584 Receivers SHOULD only consider those portions of the document that are covered by the
- 1585 producer's signature as being subject to the security tokens in the message. Security tokens
- 1586 appearing in <wsse:Security> header elements SHOULD be signed by their issuing authority
- so that message receivers can have confidence that the security tokens have not been forged or
- 1588 altered since their issuance. It is strongly RECOMMENDED that a message producer sign any
- 1589 <wsse:SecurityToken> elements that it is confirming and that are not signed by their issuing
- 1590 authority.
- When a requester provides, within the request, a Public Key to be used to encrypt the response,
- it is possible that an attacker in the middle may substitute a different Public Key, thus allowing the
- attacker to read the response. The best way to prevent this attack is to bind the encryption key in
- some way to the request. One simple way of doing this is to use the same key pair to sign the
- request as to encrypt the response. However, if policy requires the use of distinct key pairs for
- 1596 signing and encryption, then the Public Key provided in the request should be included under the
- 1597 signature of the request.

13.2.5 Protecting Timestamps and Ids

1599	In order to trust wsu: Id attributes and <wsu:timestamp> elements, they SHOULD be signed</wsu:timestamp>
1600	using the mechanisms outlined in this specification. This allows readers of the IDs and
1601	timestamps information to be certain that the IDs and timestamps haven't been forged or altered
1602	in any way. It is strongly RECOMMENDED that IDs and timestamp elements be signed.
1603	

1604 This section is non-normative.

14Interoperability Notes

Based on interoperability experiences with this and similar specifications, the following list highlights several common areas where interoperability issues have been discovered. Care should be taken when implementing to avoid these issues. It should be noted that some of these may seem "obvious", but have been problematic during testing.

- Key Identifiers: Make sure you understand the algorithm and how it is applied to security tokens.
- EncryptedKey: The <xenc: EncryptedKey> element from XML Encryption requires a
 Type attribute whose value is one of a pre-defined list of values. Ensure that a correct
 value is used.
- Encryption Padding: The XML Encryption random block cipher padding has caused issues with certain decryption implementations; be careful to follow the specifications exactly.
- IDs: The specification recognizes three specific ID elements: the global wsu:Id attribute and the local Id attributes on XML Signature and XML Encryption elements (because the latter two do not allow global attributes). If any other element does not allow global attributes, it cannot be directly signed using an ID reference. Note that the global attribute wsu:Id MUST carry the namespace specification.
- **Time Formats:** This specification uses a restricted version of the XML Schema xsd:dateTime element. Take care to ensure compliance with the specified restrictions.
- Byte Order Marker (BOM): Some implementations have problems processing the BOM marker. It is suggested that usage of this be optional.
- SOAP, WSDL, HTTP: Various interoperability issues have been seen with incorrect SOAP, WSDL, and HTTP semantics being applied. Care should be taken to carefully adhere to these specifications and any interoperability guidelines that are available.

This section is non-normative.

15 Privacy Considerations

1631

1632 In the context of this specification, we are only concerned with potential privacy violation by the 1633 security elements defined here. Privacy of the content of the payload message is out of scope. 1634 Producers or sending applications should be aware that claims, as collected in security tokens, 1635 are typically personal information, and should thus only be sent according to the producer's privacy policies. Future standards may allow privacy obligations or restrictions to be added to this 1636 1637 data. Unless such standards are used, the producer must ensure by out-of-band means that the 1638 recipient is bound to adhering to all restrictions associated with the data, and the recipient must 1639 similarly ensure by out-of-band means that it has the necessary consent for its intended processing of the data. 1640 1641 If claim data are visible to intermediaries, then the policies must also allow the release to these 1642 intermediaries. As most personal information cannot be released to arbitrary parties, this will 1643 typically require that the actors are referenced in an identifiable way; such identifiable references 1644 are also typically needed to obtain appropriate encryption keys for the intermediaries. 1645 If intermediaries add claims, they should be guided by their privacy policies just like the original 1646 producers. 1647 Intermediaries may also gain traffic information from a SOAP message exchange, e.g., who 1648 communicates with whom at what time. Producers that use intermediaries should verify that 1649 releasing this traffic information to the chosen intermediaries conforms to their privacy policies. 1650 This section is non-normative.

1651 1	16References	
1652	[GLOSS]	Informational RFC 2828, "Internet Security Glossary," May 2000.
1653 1654	[KERBEROS]	J. Kohl and C. Neuman, "The Kerberos Network Authentication Service (V5)," RFC 1510, September 1993, http://www.ietf.org/rfc/rfc1510.txt.
1655 1656	[KEYWORDS]	S. Bradner, "Key words for use in RFCs to Indicate Requirement Levels," RFC 2119, Harvard University, March 1997
1657 1658 1659	[SHA-1]	FIPS PUB 180-1. Secure Hash Standard. U.S. Department of Commerce / National Institute of Standards and Technology. http://csrc.nist.gov/publications/fips/fips180-1/fip180-1.txt
1660	[SOAP11]	W3C Note, "SOAP: Simple Object Access Protocol 1.1," 08 May 2000.
1661 1662	[SOAP12]	W3C Recomendation, "http://www.w3.org/TR/2003/REC-soap12-part1-20030624/", 24 June 2003
1663 1664	[SOAPSEC]	W3C Note, "SOAP Security Extensions: Digital Signature," 06 February 2001.
1665 1666 1667	[URI]	T. Berners-Lee, R. Fielding, L. Masinter, "Uniform Resource Identifiers (URI): Generic Syntax," RFC 2396, MIT/LCS, U.C. Irvine, Xerox Corporation, August 1998.
1668	[XPATH]	W3C Recommendation, "XML Path Language", 16 November 1999
1669		
1670 1671 1672	[WS-SECURITY]	"Web Services Security Language", IBM, Microsoft, VeriSign, April 2002. "WS-Security Addendum", IBM, Microsoft, VeriSign, August 2002. "WS-Security XML Tokens", IBM, Microsoft, VeriSign, August 2002.
1673	[XMLC14N]	W3C Recommendation, "Canonical XML Version 1.0," 15 March 2001
1674 1675	[EXCC14N]	W3C Recommendation, "Exclusive XML Canonicalization Version 1.0," 8 July 2002.
1676 1677	[XMLENC]	W3C Working Draft, "XML Encryption Syntax and Processing," 04 March 2002
1678 1679		W3C Recommendation, "Decryption Transform for XML Signature", 10 December 2002.
1680	[XML-ns]	W3C Recommendation, "Namespaces in XML," 14 January 1999.
1681 1682	[XMLSCHEMA]	W3C Recommendation, "XML Schema Part 1: Structures,"2 May 2001. W3C Recommendation, "XML Schema Part 2: Datatypes," 2 May 2001.
1683 1684	[XMLSIG]	W3C Recommendation, "XML Signature Syntax and Processing," 12 February 2002.
1685 1686 1687 1688	[X509]	S. Santesson, et al,"Internet X.509 Public Key Infrastructure Qualified Certificates Profile," http://www.itu.int/rec/recommendation.asp?type=items⟨=e&parent= T-REC-X.509-200003-I
1689 1690	[WSS-SAML]	OASIS Working Draft 06, "Web Services Security SAML Token Profile", 21 February 2003

1691 1692	[WSS-XrML]	OASIS Working Draft 03, "Web Services Security XrML Token Profile", 30 January 2003
1693 1694 1695	[WSS-X509]	OASIS, "Web Services Security X.509 Certificate Token Profile", 19 January 2004, http://www.docs.oasis-open.org/wss/2004/01/oasis-200401-wss-x509-token-profile-1.0
1696 1697	[WSSKERBEROS]	OASIS Working Draft 03, "Web Services Security Kerberos Profile", 30 January 2003
1698 1699 1700	[WSSUSERNAME]	OASIS,"Web Services Security UsernameToken Profile" 19 January 2004, http://www.docs.oasis-open.org/wss/2004/01/oasis-200401-wss-username-token-profile-1.0
1701 1702	[WSS-XCBF]	OASIS Working Draft 1.1, "Web Services Security XCBF Token Profile", 30 March 2003
1703 1704	[XPOINTER]	"XML Pointer Language (XPointer) Version 1.0, Candidate Recommendation", DeRose, Maler, Daniel, 11 September 2001.

Appendix A: Utility Elements and Attributes

- These specifications define several elements, attributes, and attribute groups which can be reused by other specifications. This appendix provides an overview of these *utility* components. It should be noted that the detailed descriptions are provided in the specification and this appendix will reference these sections as well as calling out other aspects not documented in the
- 1710 specification.

1705

1711

A.1. Identification Attribute

- There are many situations where elements within SOAP messages need to be referenced. For example, when signing a SOAP message, selected elements are included in the signature. XML
- 1714 Schema Part 2 provides several built-in data types that may be used for identifying and
- referencing elements, but their use requires that consumers of the SOAP message either have or
- are able to obtain the schemas where the identity or reference mechanisms are defined. In some
- 1717 circumstances, for example, intermediaries, this can be problematic and not desirable.
- 1718 Consequently a mechanism is required for identifying and referencing elements, based on the
- 1719 SOAP foundation, which does not rely upon complete schema knowledge of the context in which
- an element is used. This functionality can be integrated into SOAP processors so that elements
- can be identified and referred to without dynamic schema discovery and processing.
- 1722 This specification specifies a namespace-qualified global attribute for identifying an element
- 1723 which can be applied to any element that either allows arbitrary attributes or specifically allows
- this attribute. This is a general purpose mechanism which can be re-used as needed.
- 1725 A detailed description can be found in Section 4.0 ID References.

1726 1727

17281729

1730

1731

1732 1733

1734

1735

1736

This section is non-normative.

A.2. Timestamp Elements

- The specification defines XML elements which may be used to express timestamp information such as creation and expiration. While defined in the context of message security, these elements can be re-used wherever these sorts of time statements need to be made. The elements in this specification are defined and illustrated using time references in terms of the dateTime type defined in XML Schema. It is RECOMMENDED that all time references use this
- type for interoperability. It is further RECOMMENDED that all references be in UTC time for increased interoperability. If, however, other time types are used, then the ValueType attribute MUST be specified to indicate the data type of the time format.
- The following table provides an overview of these elements:

1737 1738

Element	Description
<wsu:created></wsu:created>	This element is used to indicate the creation time associated with the enclosing context.
<wsu:expires></wsu:expires>	This element is used to indicate the expiration time associated with the enclosing context.

1739 1740

A detailed description can be found in Section 10.

1741 1742

This section is non-normative.

A.3. General Schema Types

The schema for the utility aspects of this specification also defines some general purpose schema elements. While these elements are defined in this schema for use with this specification, they are general purpose definitions that may be used by other specifications as well.

Specifically, the following schema elements are defined and can be re-used:

Schema Element	Description
wsu:commonAtts attribute group	This attribute group defines the common attributes recommended for elements. This includes the wsu:ld attribute as well as extensibility for other namespace qualified attributes.
wsu:AttributedDateTime type	This type extends the XML Schema dateTime type to include the common attributes.
wsu:AttributedURI type	This type extends the XML Schema anyURI type to include the common attributes.

1751 1752

1744

1745 1746

1747

1748

1749 1750

This section is non-normative.

1754 Appendix B: SecurityTokenReference Model

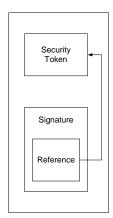
- 1757 There are several motivations for introducing the <wsse:SecurityTokenReference>
 1758 element:
- The XML Signature reference mechanisms are focused on "key" references rather than general token references.
- 1761 The XML Signature reference mechanisms utilize a fairly closed schema which limits the extensibility that can be applied.
- There are additional types of general reference mechanisms that are needed, but are not covered by XML Signature.
- There are scenarios where a reference may occur outside of an XML Signature and the XML Signature schema is not appropriate or desired.
- The XML Signature references may include aspects (e.g. transforms) that may not apply to all references.
- 1770 The following use cases drive the above motivations:

1769

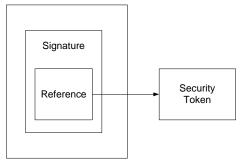
1771

17721773

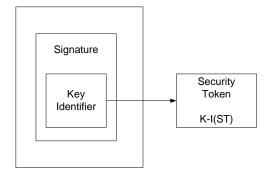
Local Reference – A security token, that is included in the message in the <wsse:Security>header, is associated with an XML Signature. The figure below illustrates this:



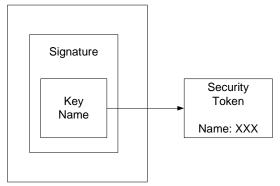
Remote Reference – A security token, that is not included in the message but may be available at a specific URI, is associated with an XML Signature. The figure below illustrates this:



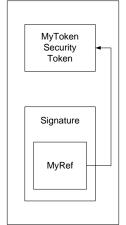
 Key Identifier – A security token, which is associated with an XML Signature and identified using a known value that is the result of a well-known function of the security token (defined by the token format or profile). The figure below illustrates this where the token is located externally:



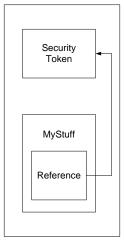
Key Name – A security token is associated with an XML Signature and identified using a known value that represents a "name" assertion within the security token (defined by the token format or profile). The figure below illustrates this where the token is located externally:



Format-Specific References – A security token is associated with an XML Signature and identified using a mechanism specific to the token (rather than the general mechanisms described above). The figure below illustrates this:



Non-Signature References – A message may contain XML that does not represent an XML signature, but may reference a security token (which may or may not be included in the message). The figure below illustrates this:



1793

1790

1791

1792

1794 1795

1796

1797 1798

1799 1800

1801

1802

1803 1804

1805 1806

1807

1808

1809

1810

1811

1812 1813

1819

1820

All conformant implementations MUST be able to process the

<wsse:SecurityTokenReference> element. However, they are not required to support all of
the different types of references.

The reference MAY include a ValueType attribute which provides a "hint" for the type of desired token.

If multiple sub-elements are specified, together they describe the reference for the token.

There are several challenges that implementations face when trying to interoperate:

ID References – The underlying XML referencing mechanism using the XML base type of ID provides a simple straightforward XML element reference. However, because this is an XML type, it can be bound to *any* attribute. Consequently in order to process the IDs and references requires the recipient to *understand* the schema. This may be an expensive task and in the general case impossible as there is no way to know the "schema location" for a specific namespace URI.

Ambiguity – The primary goal of a reference is to uniquely identify the desired token. ID references are, by definition, unique by XML. However, other mechanisms such as "principal name" are not required to be unique and therefore such references may be unique.

The XML Signature specification defines a <ds:KeyInfo> element which is used to provide information about the "key" used in the signature. For token references within signatures, it is

RECOMMENDED that the <wsse:SecurityTokenReference> be placed within the

1814 <ds:KeyInfo>. The XML Signature specification also defines mechanisms for referencing keys

by identifier or passing specific keys. As a rule, the specific mechanisms defined in WSS: SOAP

1816 Message Security or its profiles are preferred over the mechanisms in XML Signature.

The following provides additional details on the specific reference mechanisms defined in WSS:

1818 SOAP Message Security:

Direct References – The <wsse:Reference> element is used to provide a URI reference to the security token. If only the fragment is specified, then it references the security token within

the document whose wsu:Id matches the fragment. For non-fragment URIs, the reference is to a [potentially external] security token identified using a URI. There are no implied semantics around the processing of the URI.

Key Identifiers – The <wsse:KeyIdentifier> element is used to reference a security token by specifying a known value (identifier) for the token, which is determined by applying a special function to the security token (e.g. a hash of key fields). This approach is typically unique for the specific security token but requires a profile or token-specific function to be specified. The ValueType attribute defines the type of key identifier and, consequently, identifies the type of token referenced. The EncodingType attribute specifies how the unique value (identifier) is encoded. For example, a hash value may be encoded using base 64 encoding (the default).

Key Names – The <ds:KeyName> element is used to reference a security token by specifying a specific value that is used to match an identity assertion within the security token. This is a subset match and may result in multiple security tokens that match the specified name. While XML Signature doesn't imply formatting semantics, WSS: SOAP Message Security RECOMMENDS that X.509 names be specified.

It is expected that, where appropriate, profiles define if and how the reference mechanisms map to the specific token profile. Specifically, the profile should answer the following questions:

- What types of references can be used?
- How "Key Name" references map (if at all)?
- How "Key Identifier" references map (if at all)?
- Are there any additional profile or format-specific references?

1843 This section is non-normative.

Appendix C: Revision History

Rev	Date	What
01	20-Sep-02	Initial draft based on input documents and editorial
		review
02	24-Oct-02	Update with initial comments (technical and
		grammatical)
03	03-Nov-02	Feedback updates
04	17-Nov-02	Feedback updates
05	02-Dec-02	Feedback updates
06	08-Dec-02	Feedback updates
07	11-Dec-02	Updates from F2F
08	12-Dec-02	Updates from F2F
14	03-Jun-03	Completed these pending issues - 62, 69, 70, 72, 74,
		84, 90, 94, 95, 96, 97, 98, 99, 101, 102, 103, 106,
		107, 108, 110, 111
15	18-Jul-03	Completed these pending issues – 78, 82, 104, 105,
		109, 111, 113
16	26-Aug-03	Completed these pending issues - 99, 128, 130,
18	45 Dog 02	132, 134
	15-Dec-03	Editorial Updates based on Issue List #30
19	29-Dec-03	Editorial Updates based on Issue List #31
20	14-Jan-04	Completed issue 241 and feedback updates
21	19-Jan-04	Editorial corrections for name space and document
		name
22	17-Feb-04	Editorial changes per Karl Best

1845 1846

This section is non-normative.

Appendix D: Notices

- 1848 OASIS takes no position regarding the validity or scope of any intellectual property or other rights 1849 that might be claimed to pertain to the implementation or use of the technology described in this 1850 document or the extent to which any license under such rights might or might not be available; 1851 neither does it represent that it has made any effort to identify any such rights. Information on OASIS's procedures with respect to rights in OASIS specifications can be found at the OASIS 1852 1853 website. Copies of claims of rights made available for publication and any assurances of licenses 1854 to be made available, or the result of an attempt made to obtain a general license or permission 1855 for the use of such proprietary rights by implementers or users of this specification, can be 1856 obtained from the OASIS Executive Director.
- OASIS invites any interested party to bring to its attention any copyrights, patents or patent applications, or other proprietary rights which may cover technology that may be required to implement this specification. Please address the information to the OASIS Executive Director. Copyright © OASIS Open 2002-2004. *All Rights Reserved.*
- 1861 This document and translations of it may be copied and furnished to others, and derivative works 1862 that comment on or otherwise explain it or assist in its implementation may be prepared, copied, published and distributed, in whole or in part, without restriction of any kind, provided that the 1863 1864 above copyright notice and this paragraph are included on all such copies and derivative works. 1865 However, this document itself does not be modified in any way, such as by removing the 1866 copyright notice or references to OASIS, except as needed for the purpose of developing OASIS 1867 specifications, in which case the procedures for copyrights defined in the OASIS Intellectual 1868 Property Rights document must be followed, or as required to translate it into languages other 1869 than English.
- The limited permissions granted above are perpetual and will not be revoked by OASIS or its successors or assigns.
- This document and the information contained herein is provided on an "AS IS" basis and OASIS DISCLAIMS ALL WARRANTIES, EXPRESS OR IMPLIED, INCLUDING BUT NOT LIMITED TO ANY WARRANTY THAT THE USE OF THE INFORMATION HEREIN WILL NOT INFRINGE ANY RIGHTS OR ANY IMPLIED WARRANTIES OF MERCHANTABILITY OR FITNESS FOR A PARTICULAR PURPOSE.

1877

1847

1878 This section is non-normative.