EML Schema Descriptions

Version 4.0

OASIS Standard, 1st February 2006

5 **Document identifier:**

EML v4.0 Schema Descriptions

7 **Editor:**

1

6

8

19

20

21

22

23

24 25

26

27 28

29

30

31

32

33

34

35

36

e-Government Unit, Cabinet Office, UK

9 **Contributors:**

10 John Ross 11 Paul Spencer 12 John Borras 13 Farah Ahmed Charbel Aoun 14 15 Bruce Elton 16 Jim O'Donnel 17 Rov Hill 18

Bernard Van Acker Hans von Spakovsky

Abstract:

This document contains the descriptions of the schemas used in EML v4.0. This document provides an explanation of the core schemas used throughout, definitions of the simple and complex datatypes, plus the EML schemas themselves. It also covers the conventions used in the specification and the use of namespaces, as well as the guidance on the constraints, extendibility, and splitting of messages.

Status:

This document is an OASIS Standard.

It is updated periodically on no particular schedule. Committee members should send comments on this specification to the election@lists.oasis-open.org list. Others should subscribe to and send comments to the election-services-comment@lists.oasis-open.org. To subscribe, send an email message to election-comment-request@lists.oasis-open.org with the word "subscribe" as the body of the message.

For information on whether any patents have been disclosed that may be essential to implementing this specification, and any offers of patent licensing terms, please refer to the Intellectual Property Rights section of the Election and Voter Services TC web page

(http://www.oasis-open.org/committees/election/).

Table of Contents

38	1	Introduction	6
39		1.1 Background	6
40		1.2 Viewing Schemas	7
41		1.3 Schema Diagrams in this Document	7
42		1.4 EML Message Validation	9
43		1.5 Namespaces	9
44		1.6 Extensibility	10
45		1.7 Additional Constraints	10
46		1.8 Conventions	10
47	2	Processing using Schematron	11
48		2.1 Validation using the Schematron Schemas	11
49	3	Splitting of Messages	12
50	4	Error Messages	13
51		4.1 All Schemas	13
52		4.1.1 XML well-formedness or Schema validation error	13
53		4.1.2 Seal Errors	13
54		4.1.3 EML Additional Rules	13
55	5	EML Core Components	15
56		5.1 Simple Data Types	16
57		5.1.1 ConfirmationReferenceType	16
58		5.1.2 CountingAlgorithmType	16
59		5.1.3 DateType	16
60		5.1.4 EmailType	16
61		5.1.5 ErrorCodeType	17
62		5.1.6 GenderType	17
63		5.1.7 LanguageType	17
64		5.1.8 MessageTypeType	17
65		5.1.9 SealUsageType	17
66		5.1.10 ShortCodeType	17
67		5.1.11 TelephoneNumberType	17
68		5.1.12 VotingChannelType	17
69		5.1.13 VotingMethodType	18
70		5.1.14 VotingValueType	18
71		5.1.15 YesNoType	18
72		5.2 Complex Data Types	18
73		5.2.1 AffiliationIdentifierStructure	19
74		5.2.2 AffiliationStructure	19
75		5.2.3 AgentIdentifierStructure	19
76		5.2.4 AgentStructure	20
77		5.2.5 AreaStructure	20
78		5.2.6 AuditInformationStructure	21

79	5.2.7 AuthorityIdentifierStructure	21
80	5.2.8 BallotIdentifierStructure	22
81	5.2.9 BallotIdentifierRangeStructure	22
82	5.2.10 CandidateIdentifierRangeStructure	22
83	5.2.11 CandidateStructure	24
84	5.2.12 ComplexDateRangeStructure	25
85	5.2.13 ContactDetailsStructure	26
86	5.2.14 ContestIdentifierStructure	26
87	5.2.15 DocumentIdentifierStructure	26
88	5.2.16 ElectionGroupStructure	27
89	5.2.17 ElectionIdentifierStructure	27
90	5.2.18 EmailStructure	28
91	5.2.19 EMLstructure	28
92	5.2.20 EventIdentifierStructure	29
93	5.2.21 EventQualifierStructure	29
94	5.2.22 IncomingGenericCommunicationStructure	30
95	5.2.23 InternalGenericCommunicationStructure	31
96	5.2.24 LogoStructure	31
97	5.2.25 ManagingAuthorityStructure	32
98	5.2.26 MessageStructure	32
99	5.2.27 NominatingOfficerStructure	32
100	5.2.28 OutgoingGenericCommunicationStructure	33
101	5.2.29 PeriodStructure	34
102	5.2.30 PictureDataStructure	34
103	5.2.31 PollingDistrictStructure	35
104	5.2.32 PollingPlaceStructure	35
105	5.2.33 PositionStructure	36
106	5.2.34 ProcessingUnitStructure	37
107	5.2.35 ProposalIdentifierStructure	37
108	5.2.36 ProposalStructure	37
109	5.2.37 ProposerStructure	38
110	5.2.38 ProxyStructure	39
111	5.2.39 ReferendumOptionIdentifierStructure	40
112	5.2.40 ReportingUnitIdentifierStructure	40
113	5.2.41 ResponsibleOfficerStructure	41
114	5.2.42 ScrutinyRequirementStructure	
115	5.2.43 SealStructure	41
116	5.2.44 SimpleDateRangeStructure	42
117	5.2.45 TelephoneStructure	42
118	5.2.46 VoterIdentificationStructure	43
119	5.2.47 VoterInformationStructure	44
120	5.2.48 VTokenStructure	46
121	5.2.49 VTokenQualifiedStructure	46
122	5.3 Elements	48

123	5.3.1 Accepted	48
124	5.3.2 Election Statement	48
125	5.3.3 MaxVotes	48
126	5.3.4 MinVotes	48
127	5.3.5 NumberInSequence	48
128	5.3.6 NumberOfSequence	48
129	5.3.7 PersonName	48
130	5.3.8 Profile	48
131	5.3.9 SequenceNumber	49
132	5.3.10 TransactionId	49
133	5.3.11 VoterName	49
134	6 The EML Message Schemas	50
135	6.1 Election Event (110)	51
136	6.1.1 Description of Schema	53
137	6.1.2 EML Additional Rules	54
138	6.2 Inter Database (120)	54
139	6.2.1 Description of Schema	54
140	6.3 Response (130)	55
141	6.3.1 Description of Schema	55
142	6.3.2 Additional EML Rules	56
143	6.4 Candidate Nomination (210)	57
144	6.4.1 Description of Schema	57
145	6.5 Response to Nomination (220)	59
146	6.5.1 Description of Schema	59
147	6.5.2 EML Additional Rules	59
148	6.6 Candidate List (230)	60
149	6.6.1 Description of Schema	60
150	6.7 Voter Registration (310)	61
151	6.7.1 Description of Schema	61
152	6.7.2 EML Additional Rules	
153	6.8 Election List (330)	
154	6.8.1 Description of Schema	
155	6.8.2 EML Additional Rules	
156	6.9 Polling Information (340)	
157	6.9.1 Description of Schema	
158	6.10 Outgoing Generic Communication (350a)	
159	6.10.1 Description of Schema	
160	6.11 Incoming Generic Communication (350b)	
161	6.11.1 Description of Schema	
162	6.12 Internal Generic (350c)	
163	6.12.1 Description of Schema	
164	6.13 Outgoing Channel Options (360a)	
165	6.13.1 Description of Schema	
166	6.14 Incoming Channel Options (360b)	72

167	6.14.1 Description of Schema	72
168	6.15 Ballots (410)	73
169	6.15.1 Description of Schema	75
170	6.16 Authentication (420)	76
171	6.16.1 Description of Schema	76
172	6.17 Authentication Response (430)	77
173	6.17.1 Description of Schema	77
174	6.18 Cast Vote (440)	78
175	6.18.1 Description of Schema	78
176	6.19 Retrieve Vote (445)	79
177	6.19.1 Description of Schema	79
178	6.20 Vote Confirmation (450)	80
179	6.20.1 Description of Schema	80
180	6.21 Votes (460)	81
181	6.21.1 Description of Schema	82
182	6.22 VToken Log (470)	83
183	6.22.1 Description of Schema	83
184	6.23 Audit Log (480)	
185	6.23.1 Description of Schema	85
186	6.24 Count (510)	87
187	6.24.1 Description of Schema	88
188	6.25 Result (520)	89
189	6.25.1 Description of Schema	89
190	6.26 Options Nomination (610)	90
191	6.26.1 Description of Schema	
192	6.27 Options Nomination Response (620)	
193	6.27.1 Description of Schema	91
194	6.27.2 EML Additional Rules	91
195	6.28 Options List (630)	92
196	6.28.1 Description of Schema	92
197	7 References	93
198	Notices	94

1 Introduction

200

208209

- This document describes the OASIS Election Mark-up Language (EML) version 4.0 schemas.
- The messages that form part of EML are intended for transfer between systems. It is not intended
- that all outputs of a registration or election system will have a corresponding schema.
- This document and its accompanying set of schemas do not claim to satisfy the final
- 205 requirements of a registration or election system. It is incumbent on the users of this document to
- 206 identify any mistakes, inconsistencies or missing data and to propose corrections to the OASIS
- 207 Election and Voter Services Technical Committee.

1.1 Background

The following is the Executive Summary of the 'EML Process & Data Requirements':

OASIS, the XML interoperability consortium, formed the Election and Voter Services Technical Committee in the spring of 2001 to develop standards for election and voter services information using XML. The committee's mission statement is, in part, to:

"Develop a standard for the structured interchange among hardware, software, and service providers who engage in any aspect of providing election or voter services to public or private organizations..."

The objective is to introduce a uniform and reliable way to allow election systems to interact with each other. The overall effort attempts to address the challenges of developing a standard that is:

- Multinational: our aim is to have these standards adopted globally
- Flexible: effective across the different voting regimes. E.g. proportional representation or 'first past the post'.
- Multilingual: flexible enough to accommodate the various languages and dialects and vocabularies.
- Adaptable: resilient enough to support elections in both the private and public sectors.
- Secure: able to secure the relevant data and interfaces from any attempt at corruption, as appropriate to the different requirements of varying election rules.

The primary deliverable of the committee the Election Mark-up Language (EML). This is a set of data and message definitions described as XML schemas. At present EML includes specifications for:

- Candidate Nomination, Response to Nomination and Approved Candidate Lists
- Voter Registration information, including eligible voter lists
- Various communications between voters and election officials, such polling information, election notices, etc.
- Logical Ballot information (races, contests, candidates, etc.)
- Voter Authentication
- Vote Casting and Vote Confirmation
- Election counts and results

- Audit information pertinent to some of the other defined data and interfaces

- 210 As an international specification, EML is generic in nature, and so needs to be tailored for specific
- scenarios. Some aspects of the language are indicated in EML as required for all scenarios and
- 212 so can be used unchanged. Some aspects (such as the ability to identify a voter easily from their
- vote) are required in some scenarios but prohibited in others, so EML defines them as optional.
- Where they are prohibited, their use must be changed from an optional to prohibited
- 215 classification, and where they are mandatory, their use must be changed from an optional to
- 216 required classification.

1.2 Viewing Schemas

- 218 EML schemas are supplied as text documents. For viewing the structure of the schemas, we
- 219 recommend use of one of the many schema development tools available. Many of these provide
- 220 graphical displays.

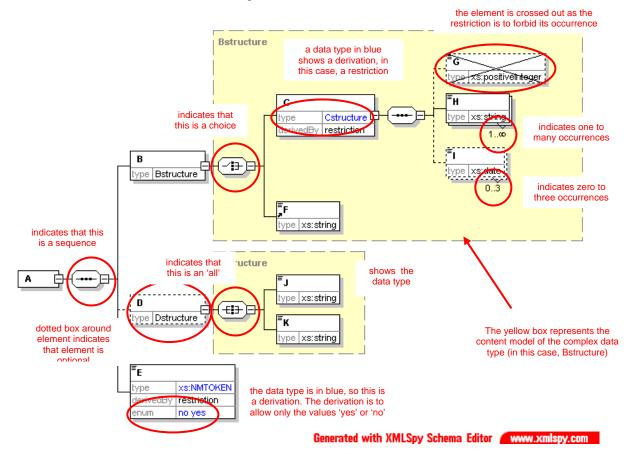
217

223

- The Schematron schemas are mainly short and simple to understand as text documents for those
- with a working knowledge of XPath [4].

1.3 Schema Diagrams in this Document

- The schema diagrams in this document were created using XML Spy 2004. The following is a
- 225 guide to their interpretation.
- In this section, terms with specific meanings in XML or XML Schema are shown in italics, e.g.
- 227 sequence.
- Note that the diagrams in this document do not use the default diagramming options of XML Spy,
- but have additional information. The additional information to be shown can be set using the
- 230 menu selections Schema Design | View Config.
- 231 In this section, and throughout this document, the prefix "xs" denotes the XML schema
- 232 namespace http://www.w3.org/2001/XMLSchema.
- 233 The diagram below represents a simple schema. The root element of an instance described by
- this schema is the *element* A. The *content model* of this element is a *sequence* of the elements B,
- 235 D and E. The element B is of complex data type Bstructure. This contains a choice of either
- 236 element C or element F. Element C is a restriction of another complex data type Cstructure. In
- this case, the restriction is to forbid the use of the *element* G (which is defined in Cstructure as
- optional). The other *elements* allowed are H, which can appear any number of times (but must
- appear at least once), and I, which can appear up to three times (or not at all). Element D is
- optional, and of data type Dstructure. This has a content model requiring all of elements J and
- 241 K, which are both of type xs:string. Finally, element E is of simple data type Etype, which is
- 242 restricted from the xs:NMTOKEN data type by only allowing the values 'yes' and 'no'.
- 243 It is important to remember that these diagrams do not include any attributes. In this document,
- these are shown in tables below the diagrams.



```
248
249
      <?xml version="1.0" encoding="UTF-8"?>
250
      <!-- edited with XMLSPY v2004 rel. 2 U (http://www.xmlspy.com) by Paul
251
      Spencer (Boynings Consulting) -->
252
      <xs:schema xmlns:xs="http://www.w3.org/2001/XMLSchema"</pre>
253
      elementFormDefault="qualified" attributeFormDefault="unqualified">
254
        <xs:element name="A">
255
          <xs:complexType>
256
            <xs:sequence>
257
              <xs:element name="B" type="Bstructure"/>
258
              <xs:element name="D" type="Dstructure" minOccurs="0"/>
259
              <xs:element name="E">
260
                <xs:simpleType>
261
                   <xs:restriction base="xs:NMTOKEN">
262
                     <xs:enumeration value="no"/>
263
                     <xs:enumeration value="yes"/>
264
                  </xs:restriction>
265
                </xs:simpleType>
266
              </xs:element>
267
            </xs:sequence>
268
          </xs:complexType>
269
        </xs:element>
270
        <xs:complexType name="Bstructure">
271
          <xs:choice>
272
            <xs:element name="C">
273
              <xs:complexType>
```

```
274
                <xs:complexContent>
275
                  <xs:restriction base="Cstructure">
276
                     <xs:sequence>
277
                       <xs:element name="G" type="xs:positiveInteger"</pre>
278
      minOccurs="0" maxOccurs="0"/>
279
                       <xs:element name="H" type="xs:string"</pre>
280
     maxOccurs="unbounded"/>
281
                       <xs:element name="I" type="xs:date" minOccurs="0"</pre>
282
      maxOccurs="3"/>
283
                     </xs:sequence>
284
                  </xs:restriction>
285
                </xs:complexContent>
286
              </xs:complexType>
287
            </xs:element>
288
            <xs:element ref="F"/>
289
          </xs:choice>
290
        </xs:complexType>
291
        <xs:complexType name="Cstructure">
292
          <xs:sequence>
293
            <xs:element name="G" type="xs:positiveInteger" minOccurs="0"/>
294
            <xs:element name="H" type="xs:string" maxOccurs="unbounded"/>
295
            <xs:element name="I" type="xs:date" minOccurs="0" maxOccurs="3"/>
296
          </xs:sequence>
297
        </xs:complexType>
298
        <xs:complexType name="Dstructure">
299
          <xs:all>
300
            <xs:element name="J" type="xs:string"/>
301
            <xs:element name="K" type="xs:string"/>
302
          </xs:all>
303
        </xs:complexType>
304
        <xs:element name="F" type="xs:string"/>
305
      </xs:schema>
```

1.4 EML Message Validation

It is up to each specific system implementation whether it uses these schemas for validation of EML messages for either testing or live use. The recommended approach is to validate incoming messages against the EML schemas (with the application-specific EML externals schema), then further validate against the relevant Schematron schema. The first stage requires the use of an XML processor (parser) that conforms to W3C XML Schema. The second stage requires either an XSLT processor or a dedicated Schematron processor.

However, an implementation may choose to:

306 307

308

309

310

311

312

313

314

315

316

317

318

319 320

321

322

323

324

- modify the EML schemas to incorporate those application-specific constraints that can be represented in W3C XML Schema;
- not validate the rules that are encoded as Schematron schemas;
- not perform any validation; or
 - develop some alternative validation.

1.5 Namespaces

The message schemas and the core schema are associated with the namespace urn:oasis:names:tc:evs:schema:eml. This is defined using the prefix eml. The XML Schema namespace http://www.w3c.org/2001/XMLSchema is identified by the prefix xs and the XML Schema Instance namespace http://www.w3.org/2001/XMLSchema-instance by the prefix xsi.

325 326 327 328	Use is also made of namespaces for the Extensible Name and Address Language (xNAL). The Extensible Name Language namespace urn:oasis:tc:ciq:xsdschema:xNL:2.0 is identified by the prefix xnl, and the Extensible Language namespace urn:oasis:names:tc:ciq:xsdschema:xAL:2.0 by the prefix xal.
329	1.6 Extensibility
330 331 332	Various elements allow extensibility through the use of the xs:any element. This is used both for display information (for example, allowing the sending of HTML in a message) and for local extensibility. Note that careless use of this extensibility mechanism could reduce interoperability.
333	1.7 Additional Constraints
334 335 336 337 338 339	The EML schemas provide a set of constraints common to most types of elections worldwide. Each specific election type will require additional constraints, for example, to enforce the use of a seal or to ensure that a cast vote is anonymous. It is recommended that these additional constraints be expressed using the Schematron language. This allows additional constraints to be described without altering or interacting with the EML schemas. Any document that is valid to a localization expressed in Schematron must also be a valid EML document.
340	1.8 Conventions
341	Within this specification, the following conventions are used throughout:
342 343	Diagrams are shown as generated by XML Spy 2004 which was also used to generate the schemas and samples. These diagrams show element content, but not attributes
344 345	Elements and attributes in schemas are identified by partial XPath expressions. Enough of a path is used to identify the item without putting in a full path.

2 Processing using Schematron

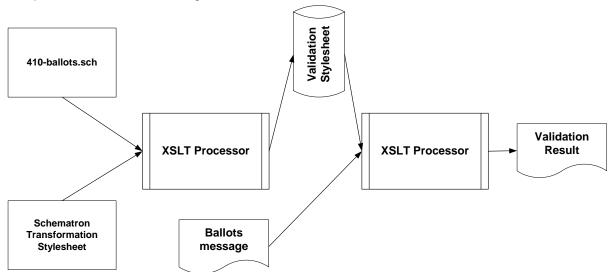
This section gives a short introduction to how validation can be achieved using Schematron schemas and an XSLT processor. Alternatively, direct validation using the Schematron schemas can be achieved using a dedicated Schematron processor.

2.1 Validation using the Schematron Schemas

A Schematron schema is an XML document that can be converted to XSLT using an XSLT stylesheet. There is a published stylesheet (skeleton1-5.xslt) that can be used to achieve this. This produces an HTML output from the validation. A separate stylesheet can be produced that will create an output to the specification below. This stylesheet can import the skeleton and just over-ride those aspects where changes are required.

This stylesheet can be used once on each Schematron schema to produce the XSLT file that will be used for validating a specific message type. This stylesheet is then used to transform the incoming EML message into an error report based on the additional constraints.

The process is shown in the diagram below.



3 Splitting of Messages

362 363

364 365

366

367

368

369 370

371

372

There is sometimes a need to split long messages into several parts. By their nature, each of these messages will contain a small amount of background information and a single element type that is repeated many times. For example, the 330-electionlist message can have many VoterDetails elements.

When a message is split, each part must be a complete, valid message. This will contain all the background information with a number of the repeated element types. Information in the EML element indicates the sequence number of the message and the number of messages in the sequence. Each message in the sequence must contain the same TransactionId, and must indicate the repeated element according to the table below. Only the messages shown in the table may be split in this way.

Message	Repeated Element
330-electionlist	VoterDetails
340-pollinginformation	Polling
410-ballots	Ballot
460-votes	CastVote
470-vtokenlog	VTokens
480-auditlog	LoggedSeal

For ease of implementation, a message that can be split may contain the elements used for splitting even if the entire message is sent in one piece. In this case, the values of

375 SequenceNumber and NumberInSequence will both be "1".

4 Error Messages

376

383

384

385

386

387

388 389

390

The 130 schema is used to define a message for reporting errors in EML messages.

378 Error messages are given codes. These fall into one of five series:

1000	XML well-formedness or Schema validation error	
2000	Seal error	
3000	EML rule error	
4000	Localization rule error	
5000	System specific error	

If the error type is not message-specific (or is a general rule applying to several schemas), the series reference above is used. If it is message-specific, the last three digits of the error series (and possibly a final alpha character) reflect the message type. A three digit error code is appended to the series code, separated by a hyphen.

An error code relating to a localization applicable to all message types could therefore be 4000-001. One specific to the localization of schema 110 could be 4110-002.

4.1 All Schemas

4.1.1 XML well-formedness or Schema validation error

Error code	Error Description	
1000-001	Message is not well-formed	
1000-002	Message is not valid	

4.1.2 Seal Errors

Error code	Error Description
2000-001	The Seal does not match the data

4.1.3 EML Additional Rules

The following rules apply to messages regardless of localization. One of the two rules on splitting will apply to each message type as described in the table below.

Error Code	Error Description
3000-001	If there are processing units in the AuditInformation, one must have the role of sender
3000-002	If there are processing units in the AuditInformation, one must have the role of receiver

	3000-003	3000-006
110	✓	
120	✓ ✓	
130	✓	
210	✓	
220	✓ ✓	
230		
310	✓	
330		✓
340		✓
350a	✓	
350b	✓ ✓ ✓	
350c	✓	
360a	✓	
360b	✓	
410		✓
420	✓	
430	✓ ✓	
440		
445	✓	
450		✓
460		✓ ✓ ✓ ✓
470		✓
480		✓
510	✓	
520		
610	✓	
620	✓	
630	✓	

5 EML Core Components

392 393

- The core schema contains elements and data types that are used throughout the e-voting schemas.
- To help message schema diagrams fit on the page, these elements and data types are not expanded each time they appear in other diagrams.
- 397 The following schema components are defined in the EML core.

Elements	Complex Data Types	Simple Data Types
Accepted	AffiliationIdentifierStructure	ConfirmationReferenceType
Affiliation	AffiliationStructure	CountingAlgorithmType
AffiliationIdentifier	AgentIdentifierStructure	DateType
Agent	AgentStructure	EmailType
AgentIdentifier	AreaStructure	ErrorCodeType
Area	AuditInformationStructure	GenderType
AuditInformation	AuthorityIdentifierStructure	LanguageType
AuthorityIdentifier	BallotIdentifierRangeStructure	MessageTypeType
BallotIdentifier	BallotIdentifierStructure	SealUsageType
BallotIdentifierRange	CandidateIdentifierStructure	ShortCodeType
Candidate	CandidateStructure	TelephoneNumberType
CandidateIdentifier	ComplexDateRangeStructure	VotingChannelType
ContactDetails	ContactDetailsStructure	VotingMethodType
ContestIdentifier	ContestIdentifierStructure	VotingValueType
CountingAlgorithm	DocumentIdentifierStructure	YesNoType
DocumentIdentifier	ElectionGroupStructure	
ElectionIdentifier	ElectionIdentifierStructure	
ElectionStatement	EmailStructure	
EventIdentifier	EMLStructure	
EventQualifier	EventIdentifierStructure	
Gender	EventQualifierStructure	
Logo	IncomingGenericCommunicationStructure	
ManagingAuthority	InternalGenericCommunicationStructure	
MaxVotes	LogoStructure	
MessageType	ManagingAuthorityStructure	
MinVotes	MessagesStructure	
NominatingOfficer	NominatingOfficerStructure	
NumberInSequence	OutgoingGenericCommunicationStructure	
NumberOfPositions	PeriodStructure	
Period	PictureDataStructure	
PersonName	PollingDistrictStructure	
PollingDistrict	PollingPlaceStructure	

Elements	Complex Data Types	Simple Data Types
PollingPlace	PositionStructure	
Position	ProcessingUnitStructure	
PreviousElectoralAddress	ProposalIdentifierStructure	
Profile	ProposalStructure	
Proposal	ProposerStructure	
ProposalIdentifier	ProxyStructure	
Proposer	ReferendumOptionIdentifierStructure	
Proxy	ReportingUnitIdentifierStructure	
ReferendumOptionIdentifier	ResponsibleOfficerStructure	
ReportingUnitIdentifier	ScrutinyRequirementStructure	
ResponsibleOfficer	SealStructure	
ScrutinyRequirement	SimpleDateRangeStructure	
Seal	TelephoneStructure	
SequenceNumber	VoterIdentificationStructure	
TransactionId	VoterInformationStructure	
VoterName	VTokenStructure	
VotingChannel	VTokenQualifiedStructure	
VotingMethod		
VToken		
VTokenQualified		

5.1 Simple Data Types

399 The simple data types are included here with their base data types and any restrictions applied.

5.1.1 ConfirmationReferenceType

401 xs:token.

398

400

The reference generated once the confirmation of a vote has been completed.

403 **5.1.2 CountingAlgorithmType**

- 404 xs:token
- The method of counting used for more complex forms of election.

406 **5.1.3 DateType**

- 407 Union of xs:date and xs:dateTime
- There are several possible dates associated with an election. Some of these can be either just a
- date or have a time associated with them. These can use this data type.

5.1.4 EmailType

- 411 xs:token with restrictions.
- 412 Restrictions: xs:maxLength: 129
- 413 xs:pattern:[^@]+@[^@]+

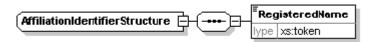
414 415 416	widely accepte	simple definition of an email address, pending a more complete description that is ed in industry and government. It allows any characters except the @ symbol, @ symbol and another set of characters excluding this symbol.
417		5.1.5 ErrorCodeType
418	xs:token	
419	One of a pre-d	efined set of error codes as described in the section "Error Messages".
420		5.1.6 GenderType
421	xs:token with	n restrictions.
422	Restrictions:	xs:enumeration: male, female, unknown
423 424	The gender of allowed in all of	a voter or candidate. Options are male, female or unknown (unknown is not contexts).
425		5.1.7 LanguageType
426	xs:language	
427	Declaration of	the type of language used in the election.
428		5.1.8 MessageTypeType
429	xs:NMTOKEN	
430 431	This is the alpl purposes.	nanumeric type of the message (e.g. 440 or 350a). This may be required for audit
432		5.1.9 SealUsageType
433	xs:NMTOKEN V	vith restrictions.
434	Restrictions:	xs:enumeration: receiver, sender
435	Indicates whet	her a device logging a seal was the sender or receiver of the seal.
436		5.1.10 ShortCodeType
437	xs:NMTOKEN	
438 439		an aspect of the election (such as a contest or candidate) when voting using SMS mechanisms where a short identifier is required.
440		5.1.11 TelephoneNumberType
441	xs:token with	n restrictions.
442	Restrictions:	xs:maxLength: 35
443 444		xs:minLength: 1 xs:pattern: \+?[0-9\(\)\-\s]{1,35}
445	Since this mus	st allow for various styles of international telephone number, the pattern has been
446	kept simple. Tl	his allows an optional plus sign, then between 1 and 35 characters with a
447 448		f digits, brackets, the dash symbol and white space. If a more complete definition ly accepted in industry and government, this will be adopted.
449		5.1.12 VotingChannelType
450	xs:token with	n restrictions.

451 452	Restrictions: xs:enumeration: SMS, WAP, digitalTV, internet, kiosk, polling, postal, telephone, other
453	This type exists to hold the possible enumerations for the channel through which a vote is cast.
454	SMS is the Short Message Service (text message). WAP is the Wireless Access Protocol.
455 456	If other is used, it is assumed that those managing the election will have a common understanding of the channel in use.
457	5.1.13 VotingMethodType
458	xs:token with restrictions.
459 460	Restrictions: xs:enumeration: AMS, FPP, OPV, SPV, STV, approval, block, partylist, supplementaryvote, other
461 462	The VotingMethod type holds the enumerated values for the type of election (such as <i>first past the post</i> or <i>single transferable vote</i>). The meanings of the acronyms are:
463	AMS - Additional Member System
464	FPP - First Past the Post
465	OPV - Optional Preferential Voting
466	SPV - Single Preferential Vote
467	STV - Single Transferable Vote
468	5.1.14 VotingValueType
469	xs:positiveInteger.
470 471	Indicates a value assigned when voting for a candidate or referendum option. This might be a weight or preference order depending on the election type.
472	5.1.15 YesNoType
473	xs:token with restrictions.
474	Restrictions: xs:enumeration: no, yes
475 476	This is a simple enumeration of ${\tt yes}$ and ${\tt no}$ and is used for elements and attributes that can only take these binary values.
477	5.2 Complex Data Types
478 479 480 481 482	The choice between defining an element or a data type for a reusable message component is a significant design issue. It is widely accepted as good practice to use element declarations when there is good reason to always refer to an element by the same name and there is no expectation of a need to derive new definitions. In all other cases, data type declarations are preferable. The term <i>schema component</i> is used to refer to elements and data types collectively.
483 484 485 486	When defining a complete mark-up language, limiting the use of elements and types can restrict further development of the language. For that reason, both data types and elements are defined in EML. Only where an element is an example of a primitive or derived data type defined in XML Schema part 2 is no explicit data type defined within EML.
487	In use, it is expected that, for example:
488	 A voting token will always have an element name VToken and so will use the element

name;

- A logo or a map have similar definitions, so both use the PictureDataStructure. There is no PictureData element.
- Within voter identification, some elements will usually need to be made mandatory and so a schema will specify a new element based on the VoterIdentificationStructure data type.

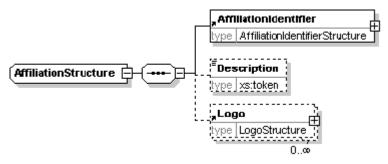
5.2.1 AffiliationIdentifierStructure



Element	Attribute	Туре	Use	Comment
AffiliationIdentifierStructure	Id	xs:NMTOKEN	optional	
	DisplayOrder	xs:positiveInteger	optional	
	ShortCode	ShortCodeType	optional	
	ExpectedConfirmationReference	ConfirmationReferenceType	optional	

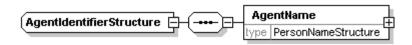
This data type is used to identify an affiliation, such as a political party. The identifier indicates the official name and ID of the organization. It supports use of a short code for voting systems such as SMS, and an expected confirmation reference for security systems that require this.

5.2.2 AffiliationStructure



AffiliationStructure data type indicates membership of some organization such as a political party. The description will normally be used to indicate the name usually associated with the organization, and so is the value that will usually be shown on a ballot. An organization may indicate several logos, each with a rôle. For example, one rôle might indicate that the logo should be used on a ballot paper. Each logo can be identified by a URL or sent as a Base64 encoded binary value. In the latter case, the format of the logo (BMP, TIFF, PNG, GIF or JPEG) must be indicated.

5.2.3 AgentIdentifierStructure

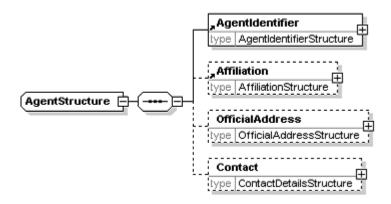


Element	Attribute	Туре	Use	Comment
AgentIdenttifierStructure	Id	xs:NMTOKEN	optional	

DisplayOrder	xs:positiveInteger	optional	
--------------	--------------------	----------	--

The agent identifier contains a name and ID. The data type for the name is localized using the EML externals schema.

5.2.4 AgentStructure



515

516

517

518

519

520

521

514

Element	Attribute	Туре	Use	Comment
AgentStructure	Id	xs:NMTOKEN	optional	
	DisplayOrder	xs:positiveInteger	optional	
	Role	xs:token	optional	

A candidate in an election can have one or more agents, each agent having a specific rôle, identified by the Role attribute. For example, an agent may be allowed access to the count, but not to amend details of the candidate.

The agent has an identifier, comprising a name and ID, and an affiliation. He or she also has an official address and a standard set of contact details.

5.2.5 AreaStructure

522 The AreaStructure is an extension of xs:token to add the following attributes:

Element	Attribute	Туре	Use	Comment
AreaStructure	Id	xs:NMTOKEN	optional	
	DisplayOrder	xs:positiveInteger	optional	
	Туре	xs:token	optional	

523 This data type is used to define elements defining the geographical area covered by a contest.

The Type attribute is used to indicate the type of area, such as "county".

527

528

529 530

531

532

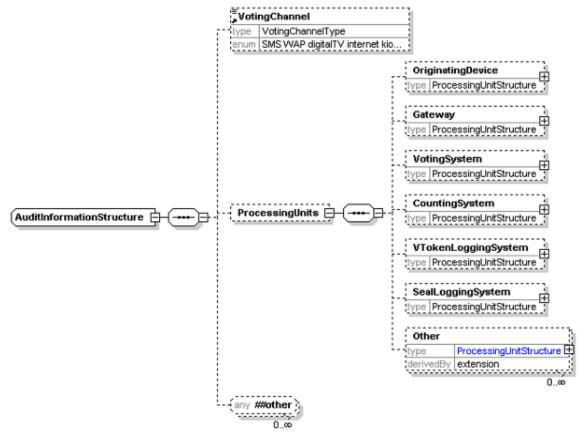
533534

535

536

537

5.2.6 AuditInformationStructure



Element	Attribute	Туре	Use	Comment
Other	Role	xs:token (restricted)	required	Standard attribute for a ProcessingUnitStructure
	Туре	xs:token	required	Additional attribute for this element

The AuditInformationStructure is used to define an element to provide information for audit purposes. It allows the voting channel in use to be described, with the identities of those devices that have participated in the message being sent. Each device has an attribute to describe its rôle (see ProcessingUnitStructure).

Where a device does not fit any of the categories here, it can be described as Other with the addition of a Type attribute.

5.2.7 AuthorityIdentifierStructure

The AuthorityIdentifierStructure is an extension of xs:token to add the following attributes:

Element	Attribute	Туре	Use	Comment
AuthorityldentifierStructure	ld	xs:NMTOKEN	optional	
	DisplayOrder	xs:positiveInteger	optional	

This data type defines information to identify an election authority. This may include a system ID and text description.

5.2.8 BallotIdentifierStructure

540

SallotIdentifierStructure

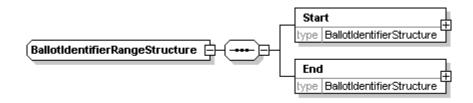
SallotName

type xs:token

Element	Attribute	Туре	Use	Comment
BallotIdentifierStructure	Id	xs:NMTOKEN	required	
	DisplayOrder	xs:positiveInteger	optional	

This data type is used to define an element that is an identifier for a ballot. This will usually use the Id attribute as the identifier, but might use a name to indicate a set of identical ballots. Elements using this data type will usually only be used for paper ballots.

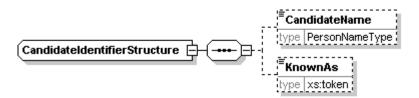
5.2.9 BallotldentifierRangeStructure



Element	Attribute	Туре	Use	Comment
BallotIdentifierRangeStructure	Colour	xs:token	optional	

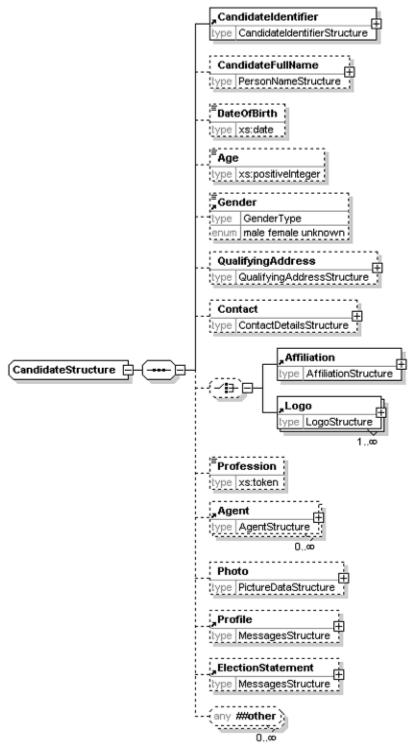
This data type is used to define an element that identifies a range of ballots. This might be used, for example, to assign ranges of ballot identifiers to different reporting units for a contest. It is unlikely that the ballot name would be used when defining range, the Id attribute being used instead. Elements using this data type will usually only be used for paper ballots.

5.2.10 CandidateIdentifierRangeStructure



Element	Attribute	Туре	Use	Comment
CandidateIdentifierStructure	Id	xs:NMTOKEN	required	
	DisplayOrder	xs:positiveInteger	optional	
	ShortCode	ShortCodeType	optional	
	ExpectedConfirmationReference	ConfirmationReferenceType	optional	

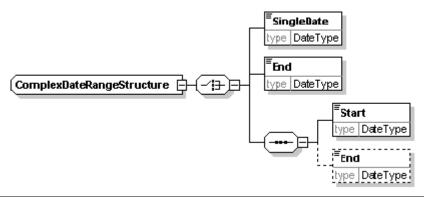
562	The candidate identifier indicates a system ID for the candidate and the candidate's name as it
563	will appear in a ballot. Sometimes an additional line is required on the ballot to help identify the
564	candidate. This will use the KnownAs element of the candidate identifier. A short code can also be
565	included, either for SMS voting or where the security mechanism in place requires it. An
566	ExpectedConfirmationReference attribute also allows for security mechanisms where the
567	confirmation reference may be different for each combination of voter and candidate.



Element	Attribute	Туре	Use	Comment
CandidateStructure	Independent	YesNoType	optional	
	DisplayOrder	xs:positiveInteger	optional	

- The candidate description includes all the information required about the candidate. In different messages, the amount of information is reduced, either by restricting the information in EML or as part of a localization.
- The candidate has an identifier. The full name of the candidate may also be provided, and whether the candidate is an independent. This is supplied as an attribute rather than affiliation as certain election types treat independents differently from other candidates, even though they may define an affiliation.
- 577 The candidate profile describes the candidate. The election statement describes the opinions of 578 the candidate. Optionally, a photo may be included, either as a link or as Base64 encoded binary.

5.2.12 ComplexDateRangeStructure



580

581

582 583

584

585

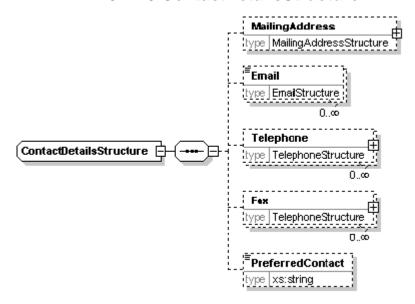
579

Element	Attribute	Туре	Use	Comment
ComplexDateRangeStructure	Туре	xs:token	required	

This data type is used to describe ranges of dates or dates and times. Each date can be a single date, a start date, an end date or include both start and end dates.

The $ext{Type}$ attribute is used to indicate the purpose of the date (e.g. "deadline for nominations"). It is likely that this will be removed before release of EML version 4 and applied to elements instead as an extension of this data type.

5.2.13 ContactDetailsStructure



587

588

589

590 591

592

593

586

Element	Attribute	Туре	Use	Comment
ContactDetailsStructure	DisplayOrder	xs:positiveInteger	optional	

This data type is used in many places throughout the EML schemas. The mailing address uses whatever format is defined in the EML externals schema document. Where several addresses or numbers can be given (for example, email addresses), there is a facility to indicate whichever is preferred. The overall preferred method of contact can also be provided by placing an XPath to the preferred method in the PreferredContact element.

5.2.14 ContestIdentifierStructure



594

595

596

597 598

599

Element	Attribute	Туре	Use	Comment
ContestIdentifierStructure	ld	xs:NMTOKEN	required	
	DisplayOrder	xs:positiveInteger	optional	
	ShortCode	ShortCodeType	optional	

This data type is used to define an element that is an identifier for a contest. It holds a name and ID. A short code can also be included, for example, for SMS voting.

5.2.15 DocumentIdentifierStructure

The DocumentIdentifierStructure is an extension of xs:token to add the following attribute:

Element	Attribute	Туре	Use	Comment
DocumentIdentifierStructure	Href	xs:anyURI	required	

This allows identification of external documents relating to an event, election or contest. The document can have a name and URL.

5.2.16 ElectionGroupStructure

603

605

606

607

608

609

611

612

613

614

615

616

617

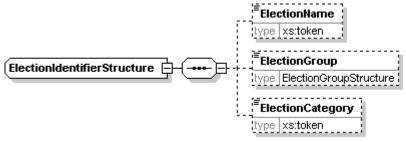
618

The ElectionGroupStructure is an extension of xs:token to add the following attribute:

Element	Attribute	Туре	Use	Comment
DocumentIdentifierStructure	Id	xs:token	required	

The election group is used to group a number of elections together. This could be required, for example, under the additional member system, where two elections are held, the result of one influencing the result of the other. It could also be used at a company AGM, where proposals might be grouped for display purposes.

5.2.17 ElectionIdentifierStructure



ShortCode

Element Attribute Type Use Comment

ElectionIdentifierStructure Id xs:NMTOKEN required

DisplayOrder xs:positiveInteger optional

The election identifier is used wherever the election needs to be specified. There is an Id attribute, which can often be used on its own to identify the election. In other cases, particularly where the content of a message is to be displayed, the election name can also be provided. The election group is used to group a number of elections together as described above.

ShortCodeType

The election category is used in messages where several elections are included in the message, but may be treated differently under localisation rules. Each election that requires different treatment will be given a category unique within that election event, allowing a Schematron processor to distinguish between the elections.

EML v4.0 Schema Descriptions Copyright © OASIS Open 2006. All Rights Reserved. optional

5.2.18 EmailStructure

622

623

624

625

626

627

628

629

630 631

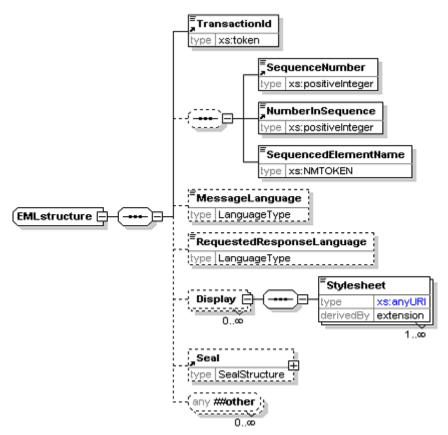
632

620 The EmailStructure is an extension of the EmailType to add the following attribute:

Element	Attribute	Туре	Use	Comment
EmailStructure	Preferred	YesNoType	optional	

The Preferred attribute is used to distinguish which of several email addresses to use.

5.2.19 EMLstructure



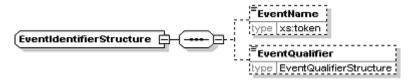
Element	Attribute	Туре	Use	Comment
EMLstructure	Id	MessageTypeType	required	
	SchemaVersion	xs:NMTOKEN	requried	
	ShortCode	ShortCodeType	optional	
Stylesheet	Туре	xs:token	required	

The EML element defined by this data type forms the root element of all EML documents. The transaction ID is used to group messages together, for example, when they are split using the message splitting mechanism. This mechanism is implemented using the next three elements. The optional message language indicates the language of the message using ISO 639 three letter language codes, while the requested response language can be used to indicate the preferred language for a response. This element is used in messages from the voter or candidate to the election organizers.

The display element allows the definition of stylesheets to display the message. Multiple stylesheets can be declared. When displaying on the web, the first is likely to be an XSLT

stylesheet, while the second might describe a CSS stylesheet to be incorporated as well. The Type attribute of the Stylesheet element should contain a media types as defined in RFC 2046 Pt 2 [1] using the list of media types defined by IANA [2], for example, text/xsl. The final element defined is the seal, which is used to seal the complete message.

5.2.20 EventIdentifierStructure



633

634

635

636

637

638

639

640

641

642

643 644

645 646

647

Element	Attribute	Туре	Use	Comment
EventIdentifierStructure	ld	xs:NMTOKEN	optional	
	DisplayOrder	xs:positiveInteger	optional	

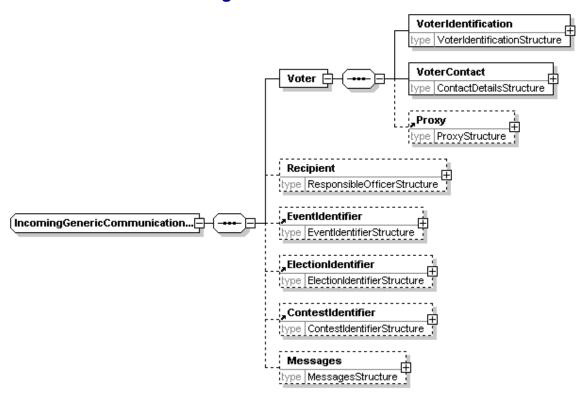
The event identifier is used wherever the election event needs to be specified. There is an Id attribute, which can often be used on its own to identify the event. In other cases, particularly where the content of a message is to be displayed, the event name can also be provided. The event qualifier is used to further identify the event.

5.2.21 EventQualifierStructure

The EventQualifierStructure is an extension of xs:token to add the following attribute:

Element	Attribute	Туре	Use	Comment
EventQualifierStructure	ld	xs:NMTOKEN	optional	

The event qualifier is used to further identify the event. For example, there might be "County Elections" covering an entire country, but the events are organized at a county level, so the event qualifier would identify the county.

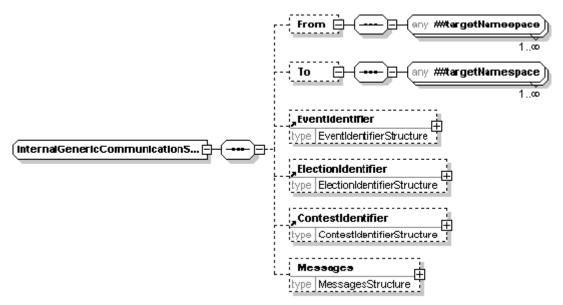


651

652

This data type provides a common structure for incoming communications. Individual message types, such as that used for selecting a preferred voting channel (schema 360b) are based on extensions of this type.

5.2.23 InternalGenericCommunicationStructure



654 655

656

657

658 659

653

This data type provides a common structure for communications between entities involved in the organization of an election. Individual message types are based on extensions of this type. The sender and recipient can use any elements defined within EML.

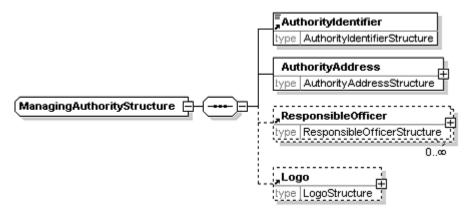
5.2.24 LogoStructure

The LogoStructure is an extension of the PictureDataStructure to add one attribute:

Element	Attribute	Туре	Use	Comment
LogoStructure	Id	xs:NMTOKEN	optional	Standard attribute for a PictureDataStructure
	DisplayOrder	xs:positiveInteger	optional	Standard attribute for a PictureDataStructure
	Role	xs:token	optional	Additional attribute for this element

660 661 662 This element extends the picture data structure by adding an attribute to define the rôle of the logo. This can be used to indicate the purpose of the logo (for example, it is to appear on a ballot).

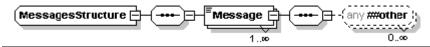
5.2.25 ManagingAuthorityStructure



The managing authority is the body responsible for an election event, election, contest or reporting unit. In most cases, not all of these will be required, but sometimes more than one is necessary. For example, an election using the additional member system might be organized on a regional basis, whilst local authorities organise their local election events. In this case, the region becomes the managing authority for the contest, whilst the local authority is the managing authority for the event. There will also be an authority responsible for the overall conduct of the election, although this information might not be required.

The managing authority indicates the authority name, address, Id, any logo that might be required for display during the election and a list of responsible officers.

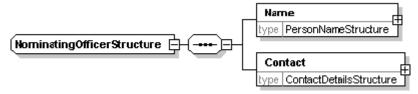
5.2.26 MessageStructure



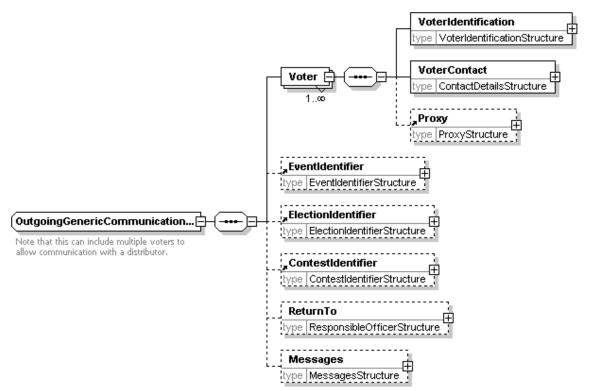
Element	Attribute	Type	Use	Comment
MessagesStructure	DisplayOrder	xs:positiveInteger	optional	
Message	Format	xs:topken	optional	
	Туре	xs:token	optional	
	Lang	LanguageType	optional	

The Message element is of 'mixed' type, so can have both text and element content. The intention is that it should have one or the other. The Message element has three attributes: Lang is used to indicate the language of the message using ISO 639 three letter language codes, Format indicates the format of element content using the media types definition from RFC 2046 Pt 2 [1] and the list of media types defined by IANA [2], for example, text/html, and Type indicates the purpose of the message.

5.2.27 NominatingOfficerStructure



The nominating officer is the person nominating a party in an election run under, for example, the party list system. The data type includes a name and contact information.



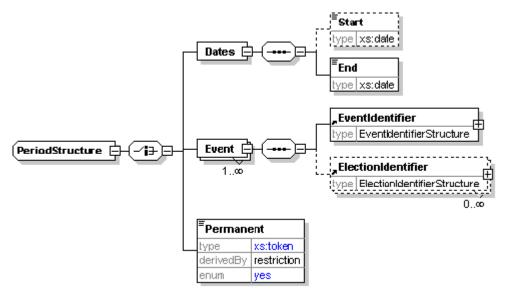
689

690

691

This data type provides a common structure for communications from electoral service organisers to voters. Multiple voters can be identified to allow printing of messages. Individual message types, such as that used for offering voting channel options (360a) are based on extensions of this type.

5.2.29 PeriodStructure



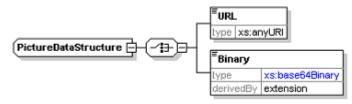
693 694

695

696

This element can be used when appointing a proxy or registering to vote using a specific channel (e.g. postal). It allows this registration to be for a period of time, for specific election events (and possibly elections within those events) or permanently.

5.2.30 Picture Data Structure

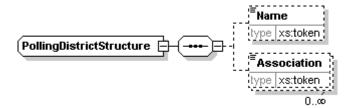


698

Element	Attribute	Туре	Use	Comment
PictureDataStructure	Id	xs:NMTOKEN	optional	
	DisplayOrder	xs:positiveInteger	optional	
Binary	Format	xs:NMTOKEN (restricted)	required	

699 700 701 Where a picture (logo, map, photo) is provided, it may be given as either a link or as Base64 encoded binary data. In the latter case, the format of the logo (bmp, gif, jpeg, png or tiff) must be indicated using the Format attribute of the Binary element.

5.2.31 PollingDistrictStructure



703

704

705

706

707

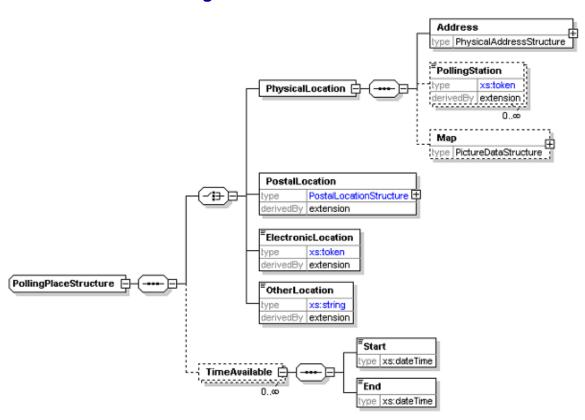
708

702

Element	Attribute	Туре	Use	Comment
PollingDistrictStructure	Id	xs:NMTOKEN	optional	
	DisplayOrder	xs:positiveInteger	optional	

The polling district indicates where a voter is registered to vote. The polling district can have a name and an Id attribute. It can also be associated with other terms such as a constituency. This is done through the Association element, which has Type attribute and may have an Id attribute as well as a text value.

5.2.32 PollingPlaceStructure



Element	Attribute	Туре	Use	Comment
PollingPlaceStructure	Channel	VotingChannelType	required	
	DisplayOrder	xs:positiveInteger	optional	
PhysicalLocation	ld	xs:NMTOKEN	optional	
	DisplayOrder	xs:positiveInteger	optional	
PostalLocation	ld	xs:NMTOKEN	optional	
	DisplayOrder	xs:positiveInteger	optional	
ElectronicLocation	Id	xs:NMTOKEN	optional	
	DisplayOrder	xs:positiveInteger	optional	
OtherLocation	ld	xs:NMTOKEN	optional	
	DisplayOrder	xs:positiveInteger	optional	
PollingStation	ld	xs:NMTOKEN	optional	

In general, a polling place will be either a physical location (for paper or kiosk voting), a postal address (for postal votes) or an electronic location (for Internet, SMS, telephone and other electronic means of voting). However, it is possible that none of these types will meet every need, and so an OtherLocation element has been included. Each of these locations must indicate the channel for which it is to be used. If a single location supports multiple channels, it must be included multiple times.

A physical location has an address. Sometimes, several polling stations will be at the same address, so a polling station can be defined by name and/or Id within the address. Access to an external map can also be provided as a URI or Base64 encoded binary data.

719 An electronic location must indicate its address (e.g. phone number, URL).

720

721

722

723 724 An optional TimeAvailable element is also provided. In most cases, this is not required as the time a location is available is the same as the time the channel is available. However, there are circumstances, such as the use of mobile polling stations, where this is not the case.

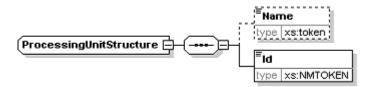
5.2.33 PositionStructure

The PositionStructure is an extension of xs:token to add the following attributes:

Element	Attribute	Туре	Use	Comment
PositionStructure	ld	xs:NMTOKEN	optional	
	DisplayOrder	xs:positiveInteger	optional	

The element defined by this type indicates the position (e.g. President) for which an election is being held. It has a text description and an optional ID.

5.2.34 ProcessingUnitStructure



728

727

Element	Attribute	Туре	Use	Comment
ProcessingUnitStructure	Role	xs:token (restricted)	required	

- 729 A processing unit is a physical system used in the election process. It is identified as part of audit 730 information by its ID (which might be an IP address) and optional name.
- 731 Each processing unit has an attribute to describe its rôle. The rôle can be "sender", "receiver",
- 732 "previous sender" or "next receiver". The latter two are used when there is a gateway involved.
- 733 For example, a 440 (cast vote) message might have an OriginatingDevice as its original sender, a gateway as sender and voting system as receiver. 734
- 735

5.2.35 ProposalldentifierStructure

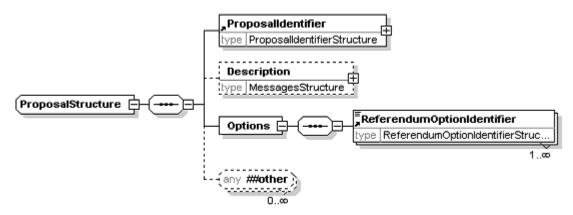


736

Element	Attribute	Туре	Use	Comment
ProposalIdentifierStructure	Id	xs:NMTOKEN	optional	
	DisplayOrder	xs:positiveInteger	optional	
	ShortCode	ShortCodeType	optional	
	ExpectedConfirmationReference	ConfirmationReferenceType	optional	

- 737 A proposal is used in a referendum. At a basic level, it is a piece of text with the options ('yes' and 738 'no', 'for' and 'against' etc) to be voted on.
- 739 The proposal identifier indicates a system ID for the proposal. A short code can also be included,
- 740 either for SMS voting or where the security mechanism in place requires it. An
- 741 ExpectedConfirmationReference attribute also allows for security mechanisms where the
- 742 confirmation reference may be different for each combination of voter and candidate.

5.2.36 ProposalStructure



744

Element	Attribute	Туре	Use	Comment
ProposalStructure	Туре	xs:token	optional	

The proposal identifier provides a name and ID. The description is used to provide the information that will be displayed to the voter to indicate the aim of the proposal. The options are then used to indicate how the voter may vote.

The Type attribute allows for referenda where there are different kinds of proposal, for example, 'initiative' or 'referendum'.

5.2.37 ProposerStructure

748

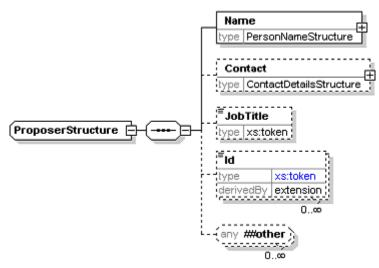
749

750

751

752

753 754

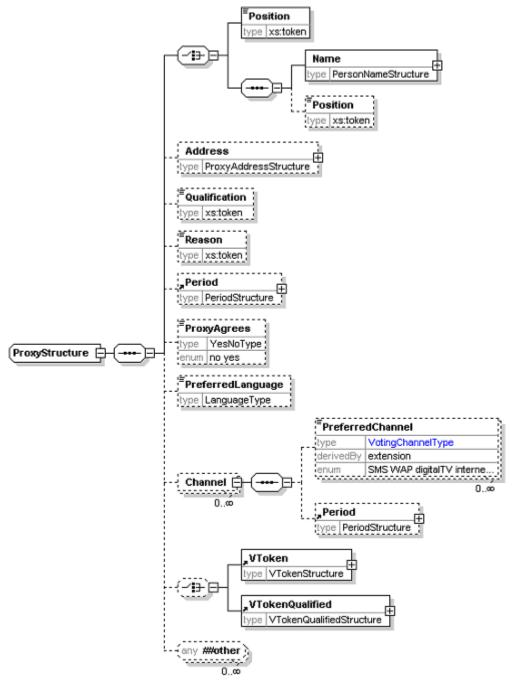


 Element
 Attribute
 Type
 Use
 Comment

 ProposerStructure
 Category
 xs:token (restricted)
 optional

A proposer proposes, seconds or endorses a candidate or referendum proposal. A proposer can have a category, which indicates one of "primary", "secondary" or "other". A name is always required, and additional information might be needed.

5.2.38 ProxyStructure



756

757

758

759

Element	Attribute	Туре	Use	Comment
ProxyStructure	Id	xs:NMTOKEN	optional	
	DisplayOrder	xs:positiveInteger	optional	
PreferredChannel	Fixed	YesNoType	optional	

In many elections, a voter may appoint a proxy to vote on his or her behalf. That proxy may be identified by position (for example, appointing the chairman as proxy at a company AGM), or by name (for example, appointing your spouse as proxy for a public election), or both.

- In some elections, the proxy must, for example, be a family member. This is indicated using the Qualification element, while a reason for appointing a proxy can be indicated using the
- 762 Reason element.

771 772

773

780

- A proxy can be permanent (i.e. appointed until revoked), appointed for one or more election
- events (and individual elections within each event) or for a period of time. A proxy can also list his
- or her preferred voting channels. These are listed in order of preference for a given period (which
- may be specific election events, a date range or permanent), so that information can be sent
- regarding the most appropriate voting channel at any election. The channel may be fixed, for
- 768 example, if registering to vote by a specific channel prevents voting by other means.
- A proxy may also have a voting token, indicating the right to vote, or a qualified voting token,
- indicating that there is a question over their right to vote.

5.2.39 ReferendumOptionIdentifierStructure

The ReferendumOptionIdentifierStructure is an extension of xs:token to add the following attributes:

Element	Attribute	Туре	Use	Comment
ReferendumOptionIdentifierStructure	Id	xs:NMTOKEN	optional	
	DisplayOrder	xs:positiveInteger	optional	
	ShortCode	ShortCodeType	optional	
	ExpectedConfirmationReference	ConfirmationReferenceType	optional	

- A referendum option is used to indicate the possible answers to a referendum question, such as "yes" and "no" or "for" and "against".
- The referendum option identifier has a text description and can have a system ID. A short code can also be included, either for SMS voting or where the security mechanism in place requires it.
- 778 An ExpectedConfirmationReference attribute also allows for security mechanisms where the confirmation reference may be different for each combination of voter and option.
-

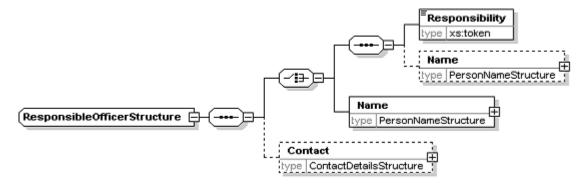
5.2.40 ReportingUnitIdentifierStructure

781 The ReportingUnitIdentifierStructure is an extension of xs:token to add the following attributes:

Element	Attribute	Туре	Use	Comment
ReportingUnitIdentifierStructure	ld	xs:NMTOKEN	optional	
	DisplayOrder	xs:positiveInteger	optional	

- A reporting unit is an entity that reports partial information relating to a contest (votes or the results of a count) without having the full set of information required to generate a result. This will happen when votes from several independently managed areas must be amalgamated to produce a result.
- 787 The reporting unit identifier structure defines a string with an optional Id.

5.2.41 ResponsibleOfficerStructure



Element	Attribute	Туре	Use	Comment
ResponsibleOfficerStructure	Id	xs:NMTOKEN	optional	

A responsible officer is someone who has some sort of rôle to play in the organization of an election. Each responsible officer has a name and/or responsibility (such as 'returning officer') and optional contact information. Local rules will usually indicate the values allowed in the Responsibility element.

5.2.42 ScrutinyRequirementStructure

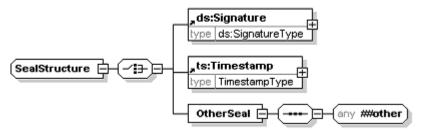
795 The ScrutinyRequirementStructure is an extension of xs:token to add the following attribute:

Element	Attribute	Туре	Use	Comment
ScrutinyRequirementStructure	Туре	xs:token	required	

A scrutiny requirement has two parts, a Type attribute and a text value. The Type specifies a condition that a candidate must meet, such as an age or membership requirement or the payment of a fee. The text describes how that condition has been met. For example:

<ScrutinyRequirement Type="dateofbirth">8 June
1955</ScrutinyRequirement>

5.2.43 SealStructure



Element	Attribute	Туре	Use	Comment
OtherSeal	Туре	xs:token	required	

The seal is used to protect information such as a vote, voting token or complete message. The seal provides the means of proving that no alterations have been made to a message or individual parts of a message such as a vote or collection of votes, from when they were originally

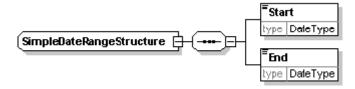
created by the voter. The seal may also be used to authenticate the identity of the system that collected a vote, and provide proof of the time at which the vote was cast.

If a message is to be divided, each part must be separately sealed to protect the integrity of the data. For example, if votes in several elections are entered on a single ballot, and these votes are being counted in separate locations, each vote must be separately sealed.

A seal may be any structure which provides the required integrity characteristics, including an XML signature [1] or a time-stamp.

The XML signature created by the voting system provides integrity and authentication of the identity of the system that collected the vote. The time-stamp provides integrity of the vote and proof of the time that the vote was cast.

5.2.44 SimpleDateRangeStructure



816

817 818

819

820

822

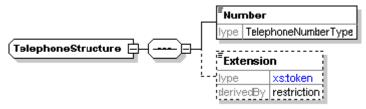
823

824

825 826

This data type is used to describe ranges of dates or dates and times.

5.2.45 TelephoneStructure



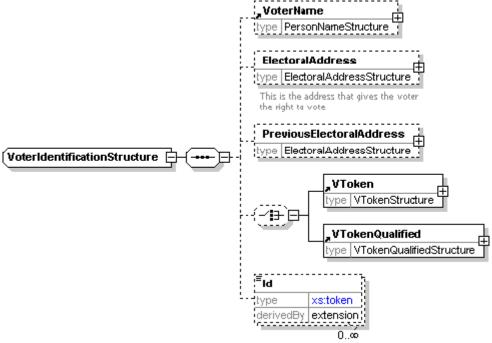
 Element
 Attribute
 Type
 Use
 Comment

 TelephoneStructure
 Preferred
 YesNoType
 optional

 Mobile
 YesNoType
 optional

This is an extension of the TelephoneType and adds an Extension element and the two attributes Preferred and Mobile of YesNoType. The Preferred attribute indicates which of several phone numbers or fax numbers is preferred.

5.2.46 VoterIdentificationStructure

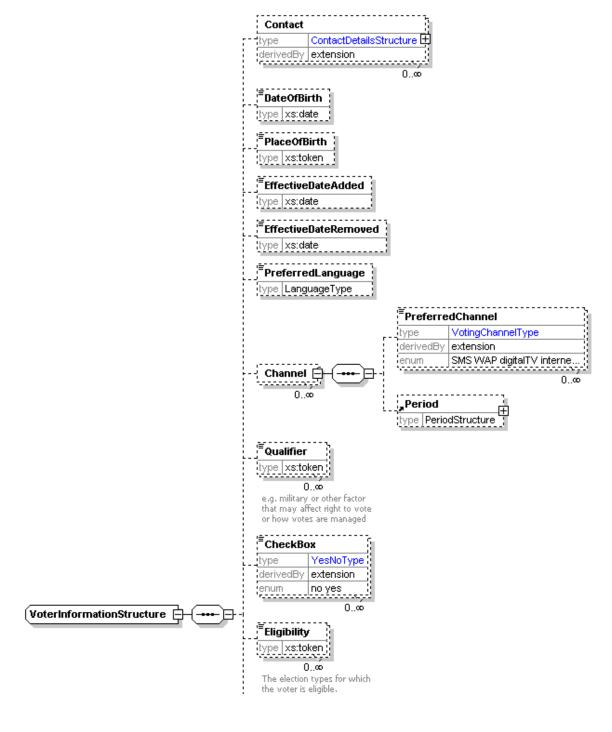


Element	Attribute	Туре	Use	Comment
VoterIdentificationStructure	Id	xs:NMTOKEN	optional	
	DisplayOrder	xs:positiveInteger	optional	
ld	Туре	xs:token	required	

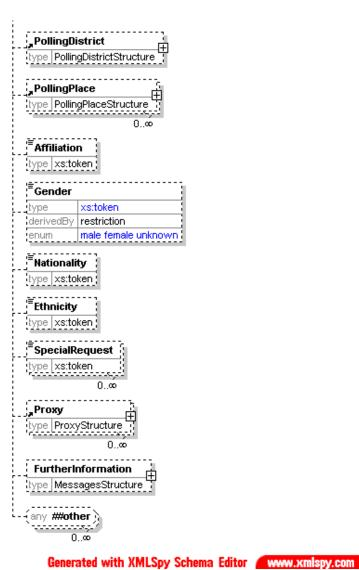
An element defined by this data type is used wherever identification of a voter is required. It contains the voter's name and electoral address (the address that gives them the right to vote in a specific contest), the voting token (either normal or qualified) and a number of identifiers (such as an electoral registration number). It may also include a previous electoral address if this is required (for example, because a voter has not been at his or her current address for more than a predefined period).

834 835

837



EML v4.0 Schema Descriptions Copyright © OASIS Open 2006. All Rights Reserved.



838

839

840 841

842

843

844 845

846

other means.

Element Attribute Use Comment Type VoterInformationStructure ld xs:NMTOKEN optional DisplayOrder xs:positiveInteger optional ContactDetailsStructure DisplayOrder standard attribute for xs:positiveInteger optional this data type ElectionId xs:NMTOKEN optional additional attribute PreferredChannel Fixed YesNoType optional Checkbox Type xs:token required

This contains more information about the voter. It contains all the information that would typically be included on an electoral register other than that used for identification of the voter. In many cases, it will be restricted to only include the information required in a specific message type. A voter can list his or her preferred voting channels. These are listed in order of preference for a given period (which may be specific election events, a date range or permanent), so that information can be sent regarding the most appropriate voting channel at any election. The channel may be fixed, for example, if registering to vote by a specific channel prevents voting by

The Qualifier element is used to hold information that might affect a voter's right to vote or how the voting process is managed. Suitable enumerations for this are likely to be added as part of localisation. The CheckBox element with its Type attribute allows binary information such as whether the voter's entry on the electoral register can be sold, or whether the voter wants to participate in the count. The eligibility indicates what election types a voter is eligible to participate in.

Special requests are requests from the voter, for example, for wheelchair access to a polling station.

5.2.48 VTokenStructure



 Element
 Attribute
 Type
 Use
 Comment

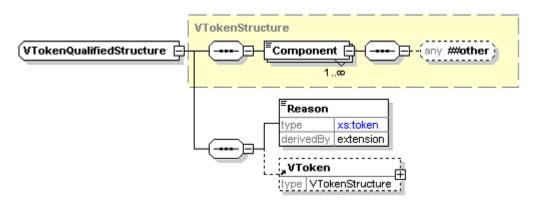
 Component
 Type
 xs:NMTOKEN
 required

The voting token contains the information required to authenticate the voter's right to vote in a specific election or contest. A voting token can consist of a continuous string of encoded or encrypted data, alternatively it may be constructed from several data components that a user may input at various stages during the voting process (such as PIN, password and other coded data elements). The totality of the voting token data proves that a person with the right to vote in the specific election has cast the vote.

Depending on the type of election, the voter may need to cast their votes anonymously, thus not providing a link to the voter's true identity. In this case the voting token data will not identify the actual person casting the vote; it just proves that the vote was cast by a person with the right to do so. Election rules may require a link to be maintained between a vote and a voter, in which case a link is maintained between the voting token data and the voter's identity.

The components of the voting token are identified by a Type attribute and may contain text or markup from any namespace depending on the token type. The content could be defined further in separate schemas for specific types of token.

5.2.49 VTokenQualifiedStructure



Element	Attribute	Туре	Use	Comment
Reason	Туре	xs:token	required	

There are occasions when a normal voting token cannot be used. For example, if a voter is challenged, or an election officer claims the voter has already voted. In these circumstances a qualified voting token can be used and treated appropriately by the election system according to the election rules. For example, challenged votes might be ignored unless there were sufficient to

EML v4.0 Schema Descriptions Copyright © OASIS Open 2006. All Rights Reserved.

877 878	alter the result of the election, in which case each vote would be investigated and counted if deemed correct to do so.
879 880 881 882	The VTokenQualifiedStructure is therefore an extension of the VTokenStructure to add the additional information required. This additional information comprises a reason for qualification (as a Reason element with a Type attribute and textual description) and possibly an original VToken.

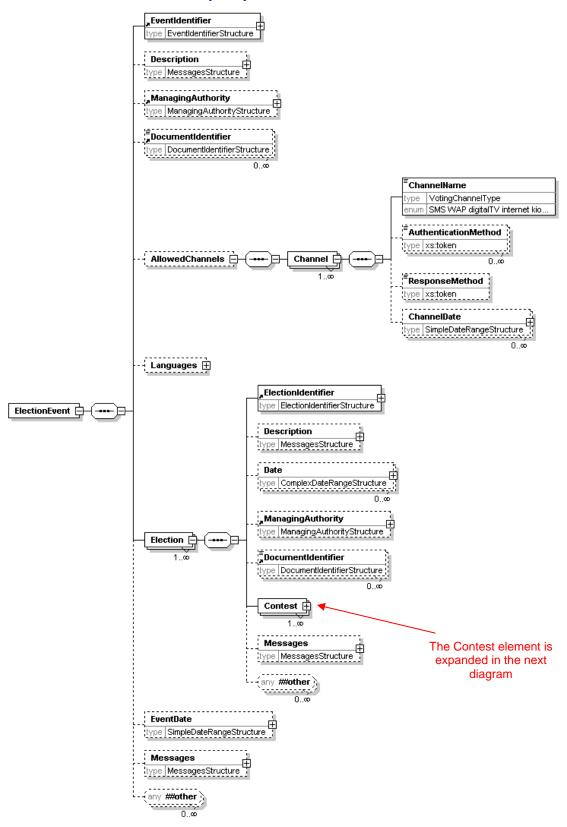
883	5.3 Elements
884 885	The following elements are simply specified by their similarly-named data type and are not described further here:
886 887 888 889 890 891 892 893 894	Affiliation, AffiliationIdentifier, Agent, AgentIdentifier, Area, AuditInformation, AuthorityIdentifier, BallotIdentifier, BallotIdentifierRange, Candidate, CandidateIdentifier, ContactDetails, ContestIdentifier, CountingAlgorithm, DocumentIdentifier, ElectionIdentifier, EventIdentifier, EventQualifier, Gender, Logo, ManagingAuthority, MessageType, NominatingOfficer, NumberOfPositions, Period, PollingDistrict, PollingPlace, Position, Proposal, ProposalIdentifier, Proposer, Proxy, ReferendumOptionIdentifier, ReportingUnitIdentifier, ResponsibleOfficer, ScrutinyRequirement, Seal, VToken, VTokenQualified
896	5.3.1 Accepted
897	YesNoType
898	This element indicates that a candidate, referendum proposal or vote has been accepted.
899	5.3.2 Election Statement
900	MessagesStructure
901	This is the candidate's message to voters.
902	5.3.3 MaxVotes
903	xs:positiveInteger
904 905	The maximum number of votes allowed (also known as the vote limit). This defaults to the value of "1".
906	5.3.4 MinVotes
907	xs:nonNegativeInteger
908	The minimum number of votes allowed. This defaults to the value of "0".
909	5.3.5 NumberInSequence
910	xs:positiveInteger
911	The number of partial messages when a message is split. See "Spitting of Messages"
912	5.3.6 NumberOfSequence
913 914 915 916	This element represents the number of identical positions that will be elected as the result of a contest. For example, in a contest for a Town Council, three councillors might be elected as the result of the contest in one part of the town. The element is an xs:positiveInteger and defaults to a value of "1".
917	5.3.7 PersonName
918	This element uses the PersonNameStructure defined in the EML externals schema.
919	5.3.8 Profile
920	MessagesStructure

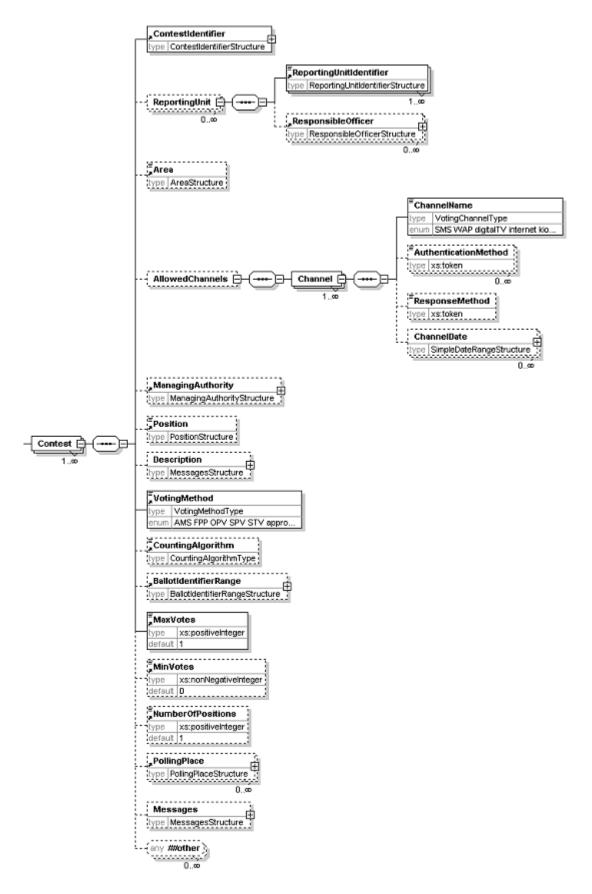
921	This is the candidate's profile statement.
922	5.3.9 SequenceNumber
923	xs:positiveInteger
924 925	The sequence number of a partial message when a message is split. See "Splitting of Messages".
926	5.3.10 TransactionId
927	xs:token
928	A reference code for a specific transaction, which may comprise several messages.
929	5.3.11 VoterName
930	PersonNameStructure
931	The name of a voter.

6 The EML Message Schemas

- This section describes the EML messages and how the message specifications change for this application. It uses the element and attribute names from the schemas.
- 935 Attributes are shown where they are not the standard attributes of data types already described.

936 **6.1 Election Event (110)**





Element	Attribute	Туре	Use	Comment
AllowedChannels	DisplayOrder	xs:positiveInteger	optional	
Contest	DisplayOrder	xs:positiveInteger	optional	

6.1.1 Description of Schema

This schema is used for messages providing information about an election or set of elections. It is usually used to communicate information from the election organisers to those providing the election service.

The message therefore provides information about the election event, all elections within that event and all contests for each election.

For the election event, the information includes the ID and name of the event, possibly with a qualifier on the event. This qualifier is used when an event has several local organisers. For example, for a UK general election, each constituency organises its own contests. The election event is therefore the general election, whilst the qualifier would indicate the constituency. Other information regarding an election event comprises the languages to be used, the start and end dates of the event, potentially a list of external documents that are applicable (such as the rules governing the election), a description and information about the managing authority.

The managing authority can be indicated for the event, each election, each contest within the election and each reporting unit.

An election can have a number of dates associated with it. For example, there is likely to be a period allowed for nomination of candidates and a date when the list of eligible voters is fixed. Each date can be expressed as a single date when something happens, a start date, an end date, or both start and end dates. These dates can be either just a date or both a date and time using the subset of the ISO 8601 format supported by XML Schema.

Like the event, an election can have both a managing authority and referenced documents. Finally, there is a Messages element for additional information.

A contest has a name and ID. It can also have reporting unit identifiers. A contest may need to specify its geographical area independently from its name, for which purpose the Area element is provided. Each contest can specify the voting channels allowed. In general, the list of possible channels will be further restricted as part of a local customisation. Each channel can specify several methods for authenticating the voter, such as PIN and password, and a response method, indicating the type of response to be given to a cast vote. Finally, facilities are provided to indicate the dates and times when the channel will be available to the voter.

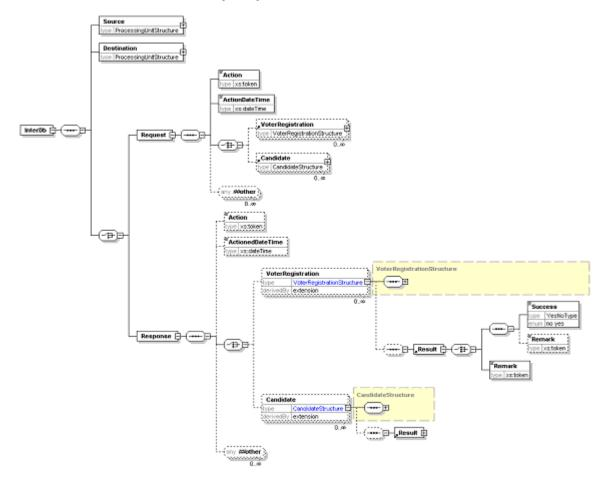
As described previously, a contest can indicate its managing authority. It may also indicate the position (such as 'President') for which votes are being cast. The <code>Description</code> allows for additional text describing the contest. Each contest indicates the voting method being used, whilst the <code>CountingAlgorithm</code> indicates the method of counting (such as the d'Hondt or Meeks method) that will be used. The minimum and maximum number of votes to be cast by each voter can also be indicated.

A list of polling places can be provided. These can be either physical locations for people to go to vote, postal addresses for postal votes or electronic locations. An 'other location' is also allowed for cases where these do not meet the requirements. A location can also say when it will be available. This is intended for mobile polling stations that will only be available at a given address for a part of the voting period.

Finally, a Messages element allows for additional information that might be communicated to the voter later through other messages.

Error Code	Error Description
1.3110-001	The allowed channels must not be declared at both the election event level and the contest level.

6.2 Inter Database (120)



6.2.1 Description of Schema

This schema is used for messages requesting services from other electoral registers or candidate databases. This can, for example, be used to de-dupe databases, check that a candidate in an election is only standing in one contest or confirm that the proposers of a candidate are included on a relevant electoral register. The schema is in two parts, so a message will be either a request or a response.

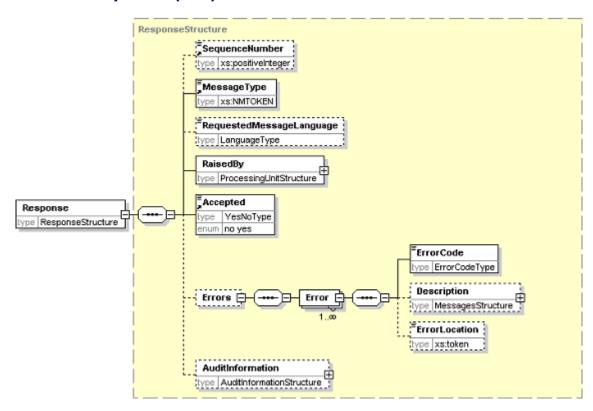
Both request and response start by identifying the source and destination as processing units.

A request has an Action code to identify the request being made. Possible actions include, but are not limited to, 'add', 'delete', 'replace', 'confirm' and 'return'. The code 'confirm' returns success if the person indicated is included in the database. The code 'return' causes the receiving the database to return the full information for the person identified. The

ActionDateTime is used to specify when the action should be carried out, and then there is an optional list of voters or candidates.

A response has a similar structure. It could be that the Action code is no longer required, so this is now optional. The TransactionID must match that given in the request. The Result is either a binary Success flag or a remark or both. Again, there is a date and time, but in this case it is the date and time at which the action took place.

6.3 Response (130)



6.3.1 Description of Schema

Some messages have a defined response message that provides useful information. However, there is a need for a more general response, either to indicate that a message has been accepted, or to indicate the reasons for rejection.

The message includes information to identify the message to which the response applies (by using the same transaction id in the EML element and, if necessary, including the sequence number of the message to which the response applies in the Response element), with information on the entity raising the message, whether the message was accepted and information about the errors if it was not. The desired language for a display message can also be included to allow a downstream processor to substitute a language-specific error message if required.

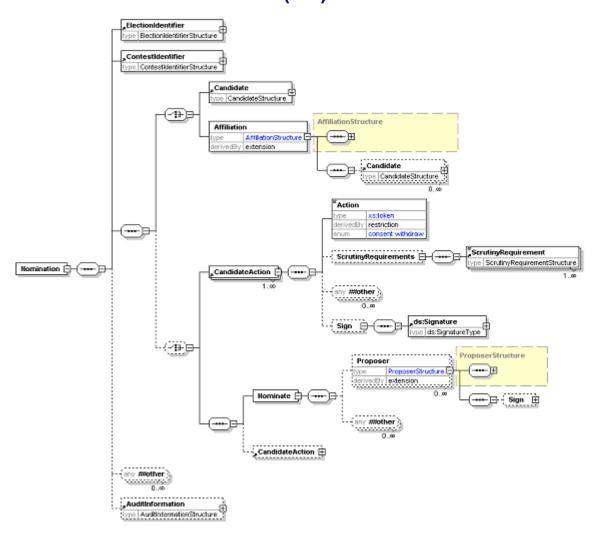
If the message is reporting an error, the location of the error within the message can be indicated. Usually, this will be an XPath to the location of the error. However, errors detected by an XML parser may be in a different format, such as a line number.

Note that a single response can be raised for a series of sub-messages with the same transaction ID. This allows indication, for example, that a sub-message was missing.

6.3.2 Additional EML Rules

Error Code	Error Description
3130-001	If the message is not accepted, there must be an Errors element

1020 6.4 Candidate Nomination (210)



1021

10221023

1024

1025

1026

1027

1028

1029

1031 1032

1033

1034

1035

1036

6.4.1 Description of Schema

Messages conforming to this schema are used for four purposes:

- 1. nominating candidates in an election;
- 2. nominating parties in an election;
- 3. consenting to be nominated; or
- 4. withdrawing a nomination.

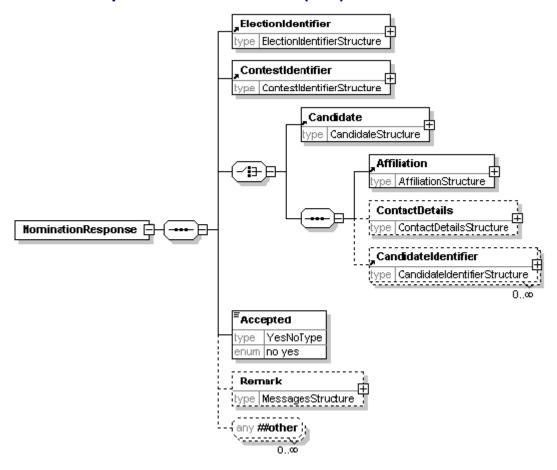
Candidate consent can be combined in a single message with a nomination of the candidate or party or sent separately.

Note that the message does not cover nomination for referendums.

The election and contest must be specified. When a candidate is being nominated, there must be information about the candidate and one or more proposers. The candidate must supply a name. Optionally, the candidate can provide contact information, an affiliation (e.g. a political party) and textual profiles and election statements. These two items use the MessagesStructure to allow text in multiple languages. There is also scope to add additional information defined by the election organiser.

1037 1038	The proposers use the standard proposer declaration with a mandatory name and optional contact information and job title. Again, additional information can be required.
1039 1040	If a party is being nominated, the primary proposer will be the contact. Information on candidates in a party list can also be provided.
1041 1042 1043 1044 1045	Candidates, either individuals or on a party list, must define the action being taken and may provide scrutiny information. The scrutiny requirements indicate how the candidate has met any conditions for standing in this election. This could include indicating that a deposit has been paid or providing a reference to prove that he or she lives in the appropriate area. This information can be signed independently of the complete message.

1046 6.5 Response to Nomination (220)



1047

10481049

1050

1051 1052

1053

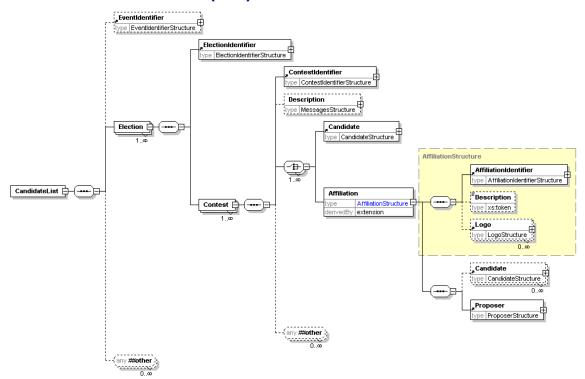
6.5.1 Description of Schema

This message is sent from the election organiser to the candidate or nomination authority for a party to say whether the nomination has been accepted. Along with the acceptance information and the basic information of election, contest and party and candidate names, the candidate's contact details and affiliation can be included and a remark explaining the decision.

6.5.2 EML Additional Rules

Error Code	Error Description
3220-001	If the nomination has not been accepted, a reason for rejection is required in the Remark element

1055 **6.6 Candidate List (230)**



1056

10571058

1059 1060

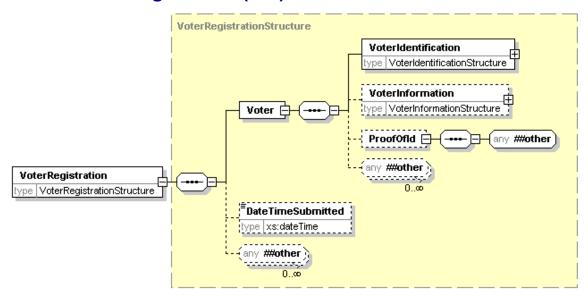
1061

1062

6.6.1 Description of Schema

This schema is used for messages transferring candidate lists for specified contests. It has the election event, election and contest identifiers, and optionally the event dates and a contest description. The list itself can be either a list of candidates, each with a name, address, optional affiliation and other useful data, or a list of parties. In the latter case, contact information and a list of candidates under a party list system can also be included.

1063 6.7 Voter Registration (310)



1064

1065

1067

6.7.1 Description of Schema

1066 This schema is used for messages registering voters. It uses the

VoterIdentificationStructure. The VoterInformationStructure is used unchanged.

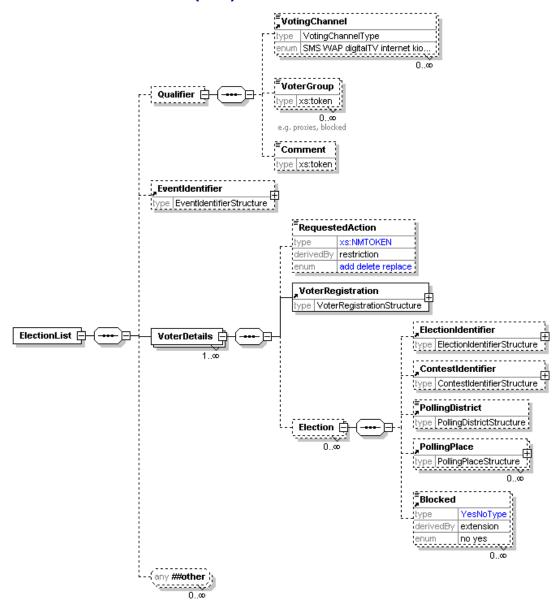
1068 Proof of ID can be provided.

There is the facility for the transmission channel (for example a trusted web site) to add the time of transmission.

1071 **6.7.2 EML Additional Rules**

Error Code Error Description		Error Description
	3310-001	The Proxy must not have a VToken or VTokenQualified

1072 **6.8 Election List (330)**



1073

10741075

1076

1077 1078

1079

Element	Attribute	Туре	Use	Comment
Blocked	Reason	xs:token	optional	
	Channel	VotingChannelType	optional	

6.8.1 Description of Schema

This schema is primarily used for messages communicating the list of eligible voters for an election or set of elections. It can also be used for any other purpose that involves the transfer of voter information where the 120-interDB message is not appropriate. Partial lists are allowed through the use of the <code>Qualifier</code>, <code>Blocked</code> and <code>VoterGroup</code> elements. So, for example, a list of postal voters or a list of proxies can be produced.

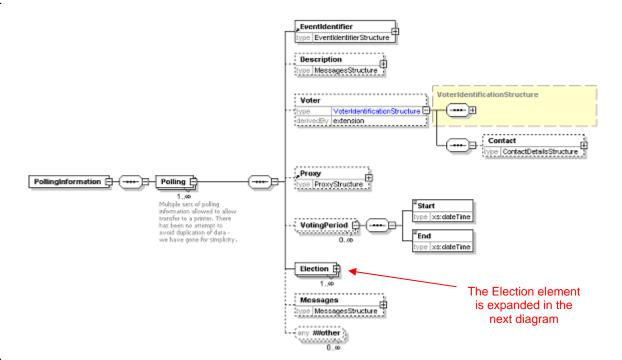
For each voter, information is provided about the voter himself or herself, and optionally about the elections and contests in which the voter can participate. The information about the voter is the same as that defined in the 310-voterregistration schema. Added to this can be a list of elections, each identifying the election and the contest in which this voter is eligible to vote, and the polling places available. Any voter can have a Blocked element set against them with an optional Reason and Channel. This allows a list to be produced for a polling place indicating those that have already voted by another means or who have registered for a postal vote. It can also be used if the complete electoral register must be transmitted (perhaps as a fraud prevention measure) but some people on the register are no longer eligible to vote.

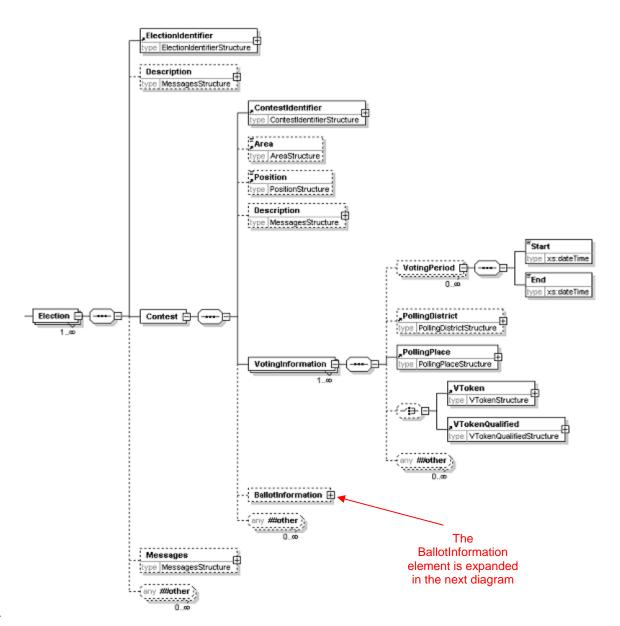
6.8.2 EML Additional Rules

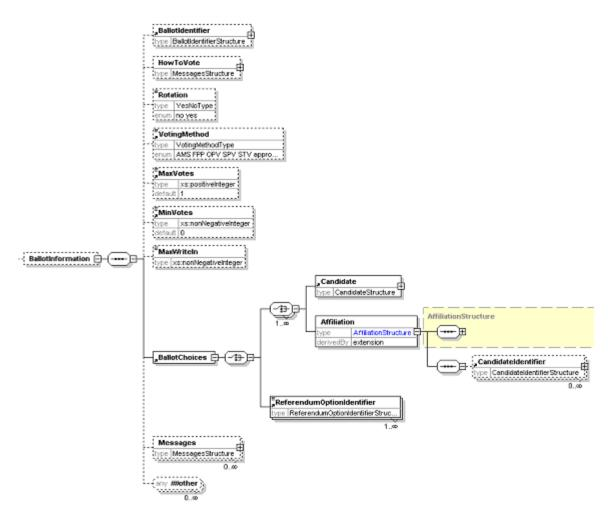
Error Code	Error Description	
3330-002	The polling district can only be included for either the voter or the election.	
The polling place can only be included for either the voter or the election.		

6.9 Polling Information (340)

1092







1095

10961097

1098 1099

1100

1101

1102

1103

1104

1105

1106

1107

Element	Attribute	Туре	Use	Comment
BallotChoices	Contested	YesNoType	optional	
VotingPeriod	DisplayOrder	xs:positiveInteger		
VotingInformation	DisplayOrder	xs:positiveInteger	optional	
	Channel	VotingChannelType	optional	

6.9.1 Description of Schema

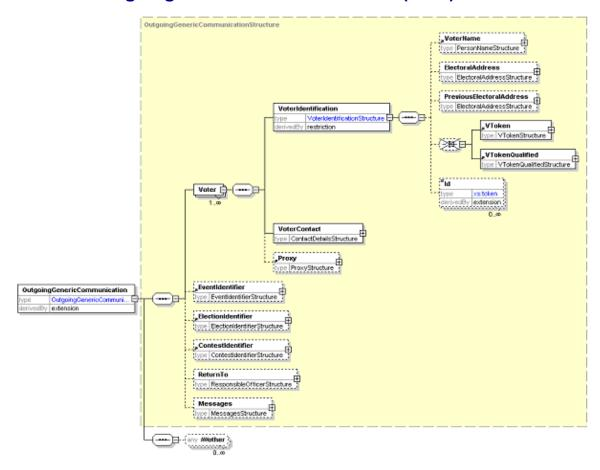
The polling information message defined by this schema is sent to a voter to provide details of how to vote. It can also be sent to a distributor, so multiple sets of information are allowed. In the case of SMS voting, ballot information may also be required, so this can be included. Either one or several sets of polling information may be sent to each voter for any election event.

Some information about the voter and any proxy may be included, for example to print on a polling card. This can also include a mailing address for a distributor to use.

Information about the elections and contests is included for the benefit of the voter. For each voting channel, this includes where to vote (which could be a polling station, address for postal voting, URL for Internet voting, phone number for SMS voting etc) and the times that votes can be placed. Use of the <code>DisplayOrder</code> attribute on these allows the display or printing of information to be tailored from within the XML message.

Ballot information may be included if required. This is a subset of the information defined in the 410-ballots schema. In this case, it is likely that the short code for a candidate will be used for SMS voting. It is possible that an expected response code will be provided as well. Both the short code and expected response code may be tailored to the individual voter as part of a security mechanism.

6.10 Outgoing Generic Communication (350a)



1114

1115

1116

11171118

1119

1120

1121

1122

1123

1124

1125

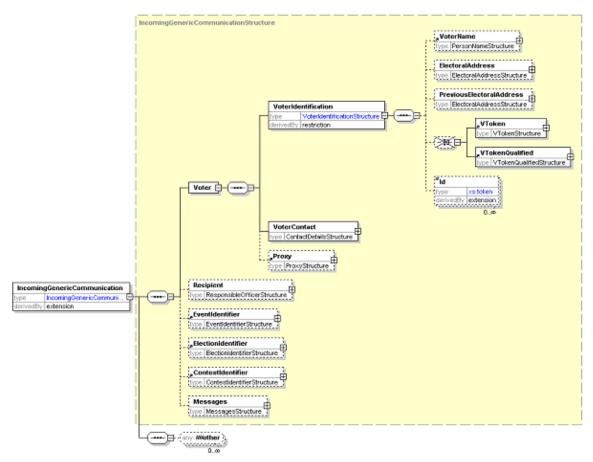
6.10.1 Description of Schema

This schema provides a common structure for communications to the voter. Individual message types can be designed based on extensions of this schema.

The voter must always provide a name and might provide one or more identifiers. These are shown as a restriction of the VoterIdentificationStructure, the restriction being to leave out the VToken and VTokenQualified. Contact details are also required, and it is expected that at least one of the allowed contact methods will be included. Inclusion of proxy information is optional.

The identifiers for the election event, election and contest are optional. There is then an element in which a message can be placed in any of several different formats according to the channel being used.

6.11 Incoming Generic Communication (350b)



1127

11281129

1130

1131

1132

11331134

1135

1136

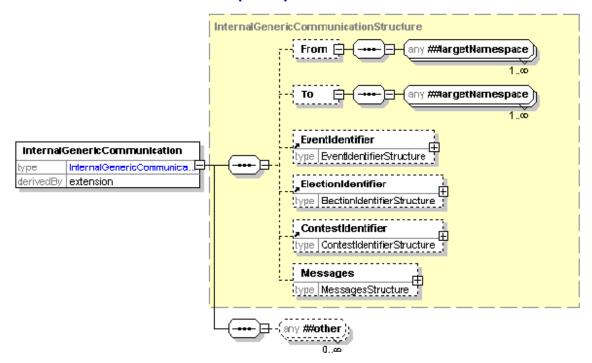
6.11.1 Description of Schema

This schema provides a common structure for communications from the voter. Individual message types can be designed based on extensions of this schema.

The voter's name must be provided and there can be one or more identifiers. These are shown as a restriction of the <code>VoterIdentificationStructure</code>, the restriction being to leave out the <code>VToken</code> and <code>VTokenQualified</code>. Contact details are also required, and it is expected that at least one of the allowed contact methods will be included. Inclusion of proxy information is optional.

The identifiers for the election event, election and contest are optional. There is then an element in which a message can be placed in any of several different formats according to the channel being used.

1139 **6.12 Internal Generic (350c)**



1140

11411142

1143

1144

1145 1146

1147

1148 1149

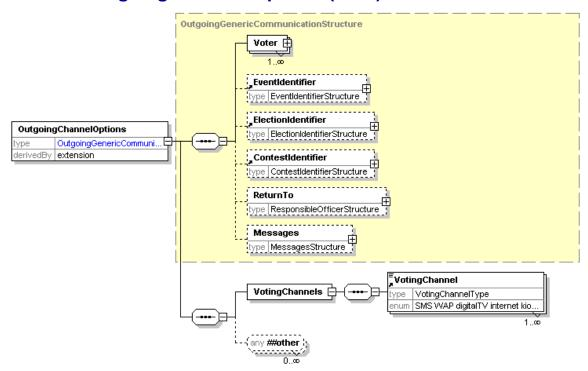
6.12.1 Description of Schema

This schema provides a common structure for communications between those involved in organizing an election. Individual message types can be designed based on extensions of this schema.

There are optional To and From elements, which can contain any EML elements. It is expected that these will usually be a responsible officer or a person's name and contact information.

The identifiers for the election event, election and contest are optional. There is then an element in which a message can be placed in any of several different formats according to the channel being used.

6.13 Outgoing Channel Options (360a)



1151

1152

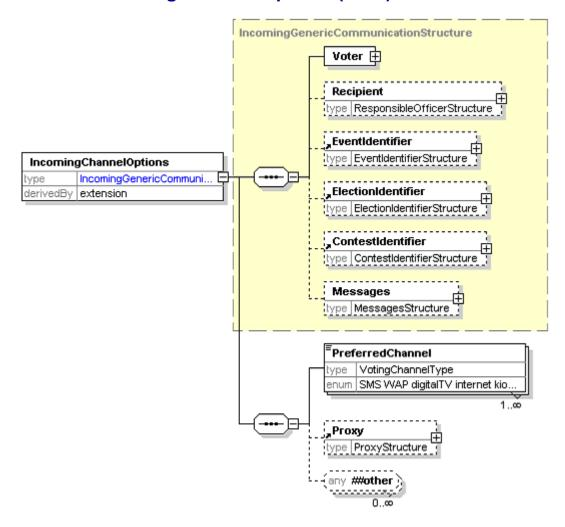
1153

1154 1155

6.13.1 Description of Schema

This schema is used for messages offering a set of voting channels to the voter. It is an extension of schema 350a. A message conforming to this schema will include a list of allowed channels, either to request general preferences or for a specific election event or election within the event.

1156 **6.14 Incoming Channel Options (360b)**



1157

11581159

1160

1161

1162

1163

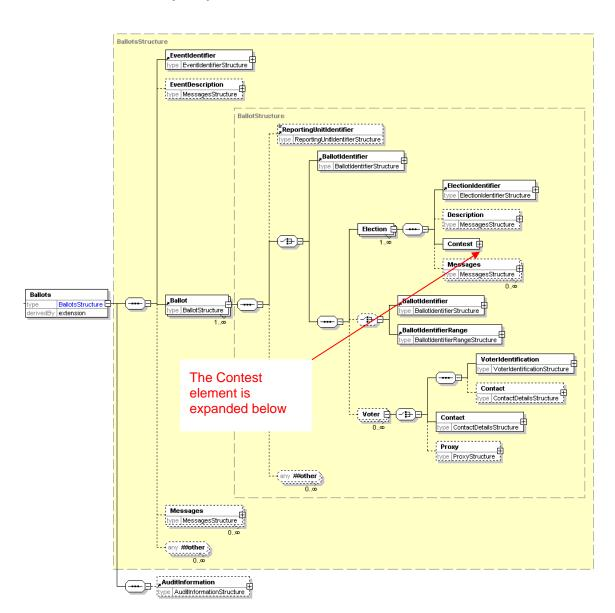
6.14.1 Description of Schema

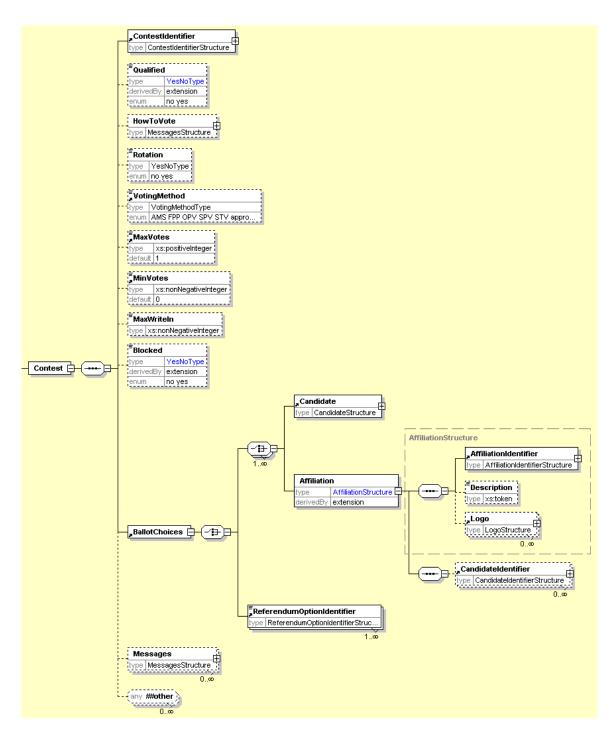
This schema is used for messages indicating one or more preferred voting channels. It may be sent in response to 360a or as an unsolicited message if this is supported within the relevant jurisdiction.

It is an extension of schema 350b, and indicates a preferred voting channels in order of preference.

1164 **6.15 Ballots (410)**

1165





Element	Attribute	Туре	Use	Comment
Contest	DisplayOrder	xs:positiveInteger	optional	
	Completed	YesNoType	optional	
Qualified	Reason	xs:token	required	
Blocked	Reason	xs:token	optional	
	Channel	VotingChannelType	optional	

<u> </u>	
1169	6.15.1 Description of Schema
1170 1171	This schema is used for messages presenting the ballot to the voter or providing a distributor with the information required to print or display multiple ballots.
1172 1173	In the simplest case, a distributor can be sent information about the election event and a ballot ID to indicate the ballot to print.
1174 1175 1176 1177 1178	In other cases, the full information about the elections will be sent with either an election rule ID to identify the voters to whom that election applies or a set of voter names and contact information. If the ballot is being sent directly to the voter, this information is not required. Since printed ballot papers are likely to require a unique identifier printed on them, the range to be used for each ballot type can be defined.
1179 1180 1181 1182	The election information starts with the election identifier and description. This is followed by information related to the contest and any other messages and information required. Note that each voter can only vote in a single contest per election, so only a single iteration of the Contest element is required.
1183 1184 1185 1186 1187	A contest must have its identifier and a list of choices for which the voter can vote. A voter can vote for a candidate, an affiliation (possibly with a list of candidates) or a referendum proposal. There is also a set of optional information that will be required in some circumstances. Some of this is for display to the voter (HowToVote and Messages) and some controls the ballot and voting process (Rotation, VotingMethod, MaxVotes, MinVotes, MaxWriteIn).

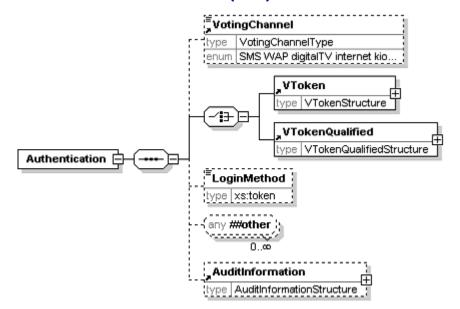
YesNoType

optional

BallotChoices

Contested

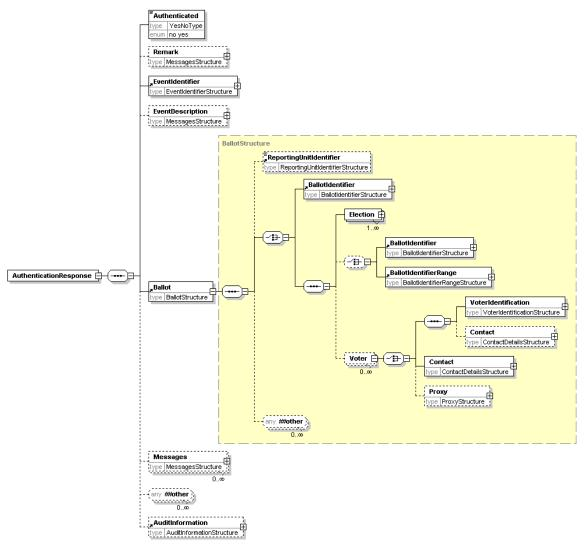
6.16 Authentication (420)



6.16.1 Description of Schema

The authentication message defined by this schema may be used to authenticate a user during the voting process. Depending on the type of election, a voter's authentication may be required. The precise mechanism used may be channel and implementation specific, and can be indicated using the LoginMethod element.. In some public elections the voter must be anonymous, in which case the prime method used for authentication is the voting token. The voting token can contain the information required to authenticate the voter's right to vote in a specific election or contest, without revealing the identity of the person voting. Either the VToken or the VTokenQualified must always be present in an authenticated message. The VotingChannel identifies the channel by which the voter has been authenticated.

6.17 Authentication Response (430)



1201

12021203

1204

1205

Element	Attribute	Туре	Use	Comment
Contest	DisplayOrder	xs:positiveInteger	optional	
	Completed	YesNoType	optional	
Qualified	Reason	xs:token	required	
Blocked	Reason	xs:token	optional	
	Channel	VotingChannelType	optional	
BallotChoices	Contested	YesNoType	optional	

6.17.1 Description of Schema

The authentication response is a response to message 420. It indicates whether authentication succeeded using the Authenticated element, and might also present the ballot to the user. This is a restriction of the Ballots element to allow only a single ballot per reply.

6.18 Cast Vote (440)

Element	Attribute	Туре	Use	Comment
CastVote	Spoilt	xs:token	optional	
Contest	Spoilt	xs:token	optional	
Selection	Value	VotingValueType	optional	
	ShortCode	ShortCodeType	optional	
Candidate	Value	VotingValueType	optional	

6.18.1 Description of Schema

This message represents a cast vote, which comprises an optional voting token (which may be qualified) to ensure that the vote is being cast by an authorized voter, information about the election event, each election within the event and the vote or votes being cast in each election, an optional reference to the ballot used, the identifier of the reporting unit if applicable and a set of optional audit information.

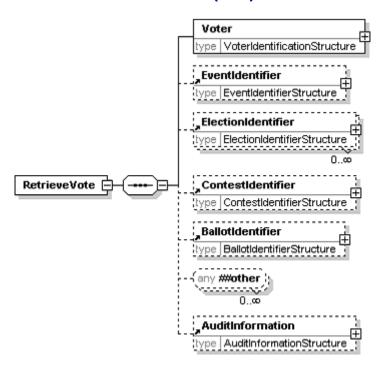
For each election, the contest is identified, with a set of, possibly sealed, votes. The votes are sealed at this level if there is a chance that the message will be divided, for example so that votes in different elections can be counted in different locations.

The selection of candidates, affiliations or a referendum option uses the Selection element. If an election requires preferences to be expressed between candidates, multiple Selection elements will be used, each of these having a suitable Value attribute. Some elections allow write-in candidates, and these are handled in a similar way. Preferences can also be expressed between parties, using the Affiliation element. The PersonalIdentifier is used in elections where each voter is given an individual list of codes to indicate their selection.

A more complex election might request the voter to vote for a party, then express a preferences of candidates within the party. In this case, the Affiliation element is used to indicate the party selected, and multiple CandidateIdentifier elements, each with a Value attribute are used to express candidate preferences.

Preferences in a referendum are handled in the same way as they are for candidates and parties, using the ReferendumOptionIdentifier.

1228 **6.19 Retrieve Vote (445)**



1229

12301231

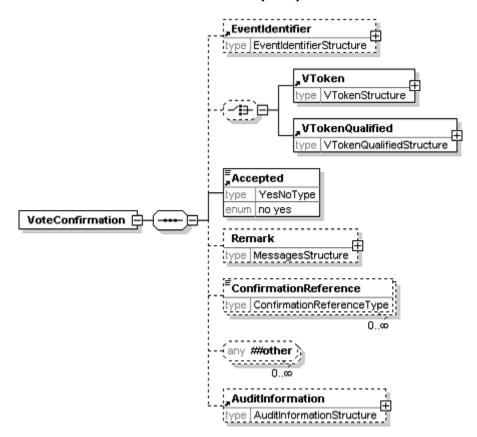
1232

1233

6.19.1 Description of Schema

This message is used for voting systems that include a pre-ballot box from which votes can be retrieved and amended before being counted. When a vote is retrieved, it should be deleted from the pre-ballot box.

6.20 Vote Confirmation (450)



1235

12361237

1238

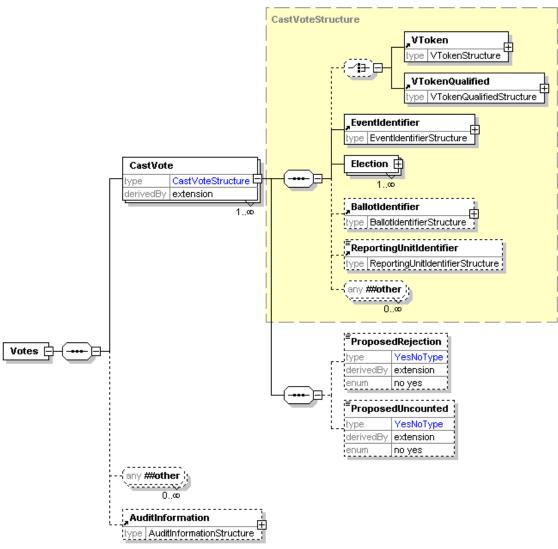
1239

1240

6.20.1 Description of Schema

The vote confirmation message can be used to show whether a vote has been accepted and provide a reference number in case of future queries. Some voting mechanisms require multiple ConfirmationReference elements. If the vote is rejected, the Remark element can be used to show a reason.

1241 **6.21 Votes (460)**

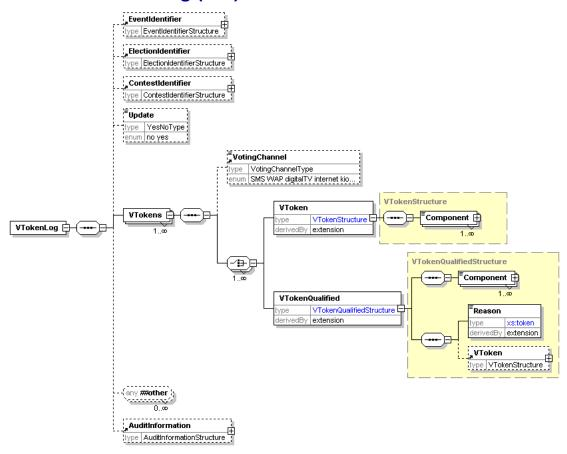


1242
1243 See 440-CastVote for the detail of the CastVoteStructure.

Element	Attribute	Туре	Use	Comment
CastVote	Spoilt	xs:token	optional	
Contest	Spoilt	xs:token	optional	
Selection	Value	VotingValueType	optional	
	ShortCode	ShortCodeType	optional	
Candidate	Value	VotingValueType	optional	
ProposedRejection	Reason	xs:token	optional	
	ReasonCode	xs:token	required	
	Objection	YesNoType	optional	
ProposedUncounted	Reason	xs:token	optional	
	ReasonCode	xs:token	required	

		Objection	YesNoType	optional	
1244	6	3.21.1 Description of	of Schema		
1245 1246 1247 1248 1249 1250 1251 1252 1253 1254	counting. It is a set ProposedReject system. If a vote i many authorities vis reserved for thought to be frau ReasonCode attribuve an Objecti	sed to define a message of of CastVote elements for ion and ProposedUncous rejected, for example, be will want to count that vote ose cases where that recondulent. A ProposedRejectoute, and may have a Read on attribute. This indicates oposal that it should not be	from schema 440 with the anted elements and audiecause a voter has chose as having been cast. The rd is not required, for exaction or ProposedUncolusion attribute to describe as that someone has obje	e addition of th lit information for en to spoil a bath one Uncounted ample when the counted elemer to the code. The	e or the voting allot paper, Votes element e result is nt must have a ey may also

6.22 VToken Log (470)

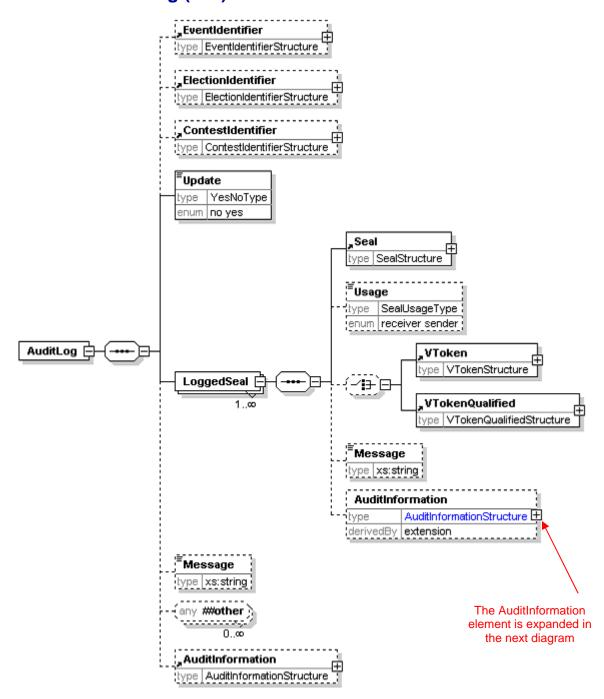


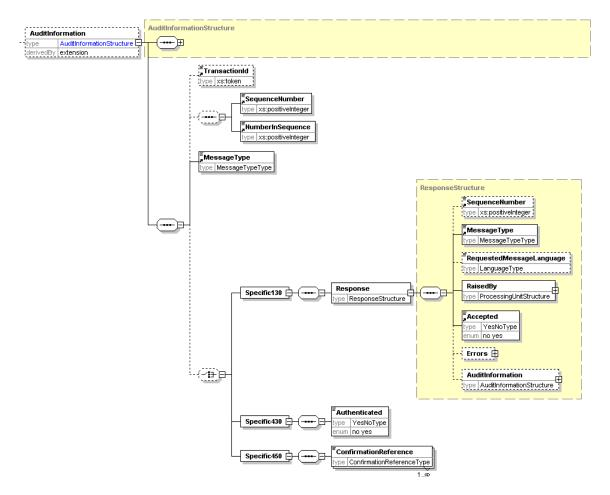
Element	Attribute	Туре	Use	Comment
VToken	Status	xs:token (restricted)	required	
VTokenQualified	Status	xs:token (restricted)	required	

6.22.1 Description of Schema

The message defined by this schema is used to add voting tokens (which may be qualified) to an audit log. The VToken or VTokenQualified is extended by the addition of a Status attribute with a value of voted or unvoted for the VToken and voted, unvoted and withdrawn for the VTokenQualified. In addition to sending single tokens as they are used, the schema can be used to validate a message sending multiple tokens optionally grouped by voting channel. This might be used instead of sending tokens as they used or, for example, to send the unused tokens at the end of an election. The Update element can be used to indicate that an existing log is being updated rather than the message containing a complete new log. The logging system can also be identified for audit purposes.

1267 **6.23 Audit Log (480)**





1270 **6.23.1 Description of Schema**

1269

1271

1272

1273

1274 1275

1276

1277

The message defined by this schema is used to log the use of each seal with associated information for audit purposes.

An audit log message can be transmitted individually as the message causing the log entry is sent or received, or the logs can be stored, and several seals logged at once. Ideally, every device that can create or consume a message will create a log entry so that pairs of entries can be matched. The most important messages to log are those associated with the voting process itself, and these are shown below.

1278 When used in this message, the Response element will not have an AuditInformation child.

Originating Device	Gateway	Voting System	Counting System	Vtoken Logging System	Seal Logging System	Other	Notes
130							4
410 next receiver	receiver	sender					
420 previous sender	sender	receiver					
430 next receiver	receiver	sender				sender / receiver	3
440 previous sender	sender	receiver					
445 previous sender	sender	receiver					
450 next receiver	receiver	sender					
460		sender	receiver				
470		sender	sender	receiver		sender	
480 sender	sender	sender	sender	sender	receiver	sender	2
510			sender			receiver	
520			sender			sender / receiver	

Notes:

1279 1280

1281

1282

1283

1284

1285

1286

1287

1288

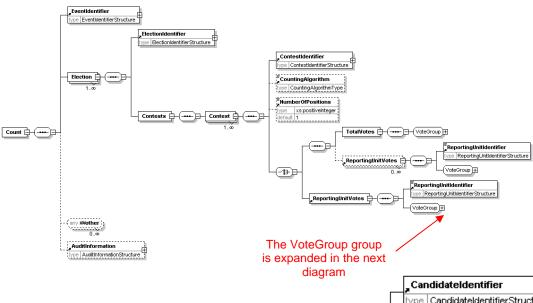
1289 1290

- **1.** In some cases (e.g. a kiosk) there may be no gateway involved. In this case, the values in the Gateway column apply to the Originating Device.
- 2. Creators and receivers of 480 (audit log) messages may not be required to log the seals. In particlar, if an adit log message is sent per seal created or received, the seal on the 480 message must not be logged.
- **3** "Other" may be the sender when the message is sent to a printer. In this case, the receiver will also be an "Other".
- **4.** An audit log should only be created when the message is used to communicate an error. Most devices can send or receive 130 messages.

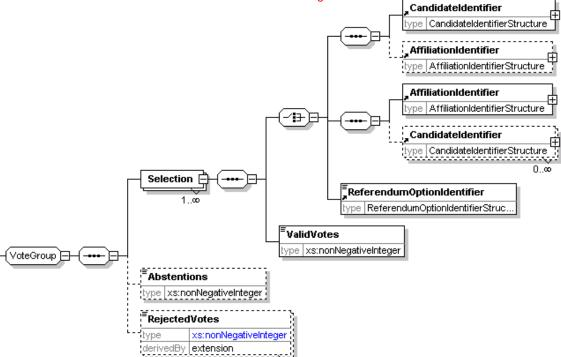
The message may contain the name and ID of the event, election and contest. It can also indicate whether this is an update to an existing log or a new log. Following the logged seals, a text message can be added as well as audit information for the audit logging message itself.

Each seal being logged must indicate whether the device sending the log was the sender or receiver of the sealed message. It may be accompanied by the voting token associated with the seal and possibly additional audit information. This will be the audit information from the message being logged with additional information about the message. Most of this is common to all message types, but some message types require specific audit information. One of these is the 130-response message. When this is used to convey an error, almost the complete message payload (the Response element and its contents apart from the audit information) is logged with the usual message-independent data.

1291 **6.24 Count (510)**



1292



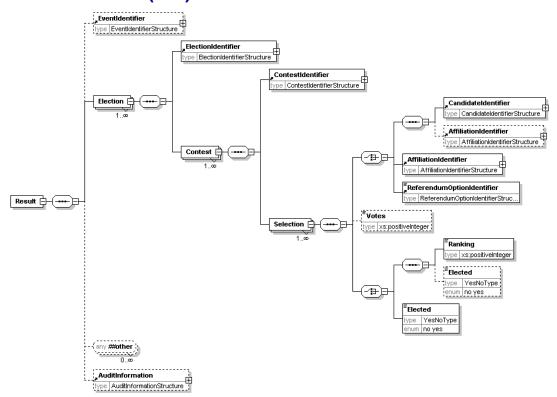
1293

Element	Attribute	Туре	Use	Comment
Selection	Value	VotingValueType	optional	
RejectedVotes	Reason	xs:token	optional	
	ReasonCode	xs:token	required	
UncountedVotes	Reason	xs:token	optional	
	ReasonCode	xs:token	required	

0..00

6.24.1 Description of Schema 1294 1295 The count message defined by this schema is used to communicate the results of one or more 1296 contests that make up one or more elections within an election event. It may also be used to 1297 communicate the count of a single reporting unit for amalgamation into a complete count. 1298 The message includes the election event identifier, and for each election, the election identifier, 1299 an optional reference to the election rule being used and information concerning the set of contests. 1300 1301 In some cases, reporting for a contest may be required at a lower level (for example, for each 1302 county in a state). For this reason, reporting may be done at the level of the reporting unit, the 1303 total votes, or for a total vote and the breakdown according to the multiple reporting units. Each contest indicates its identifier, and optionally the counting system and the maximum number 1304 of votes that each voter could cast. The key information is that about the votes cast for each of 1305 1306 the choices available and the numbers of abstentions and rejected and uncounted votes. If a vote 1307 is rejected, for example, because a voter has chosen to spoil a ballot paper, many authorities will 1308 want to count that vote as having been cast. The UncountedVotes element is reserved for those 1309 cases where that record is not required, for example when the result is thought to be fraudulent. 1310 Both the UncountedVotes and RejectedVotes elements have Reason (optional) and ReasonCode (mandatory) attributes to indicate why the votes were treated as they have been. 1311 The former is a textual description, and the latter a code. 1312 1313 For each choice available to the voter, the identifier and number of valid votes are mandatory. 1314 The other information provided depends on the type of election. For example, the Value attribute 1315 of the Selection element can be used to indicate whether a candidate was a first or second 1316 choice in an election run under the single transferable vote system. In the simplest cases, the 1317 identifier for the candidate (perhaps with the party), the party or the referendum option are given. 1318 If the voter was able to vote for a party and provide a preference for candidates within the party, the AffiliationIdentifier element is used, and multiple CandidateIdentifier elements 1319 1320 may be used, each with a Count attribute. This count is the result of whatever algorithm has been 1321 used to calculate the ranking of the candidates.

6.25 Result (520)

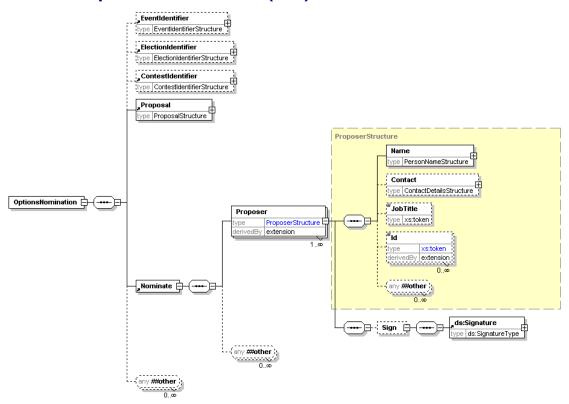


6.25.1 Description of Schema

Messages described by this schema can be used to communicate the results of simple election types. One specific use is to provide an input into the calculation algorithm for elections using the additional member system.

The main part of the schema is held within the Selection element. This allows a choice of candidate, affiliation or referendum option identifiers to be defined with the position that choice achieved (first, second etc). Optionally, the number of votes can be shown. A candidate can be associated with his or her affiliation if required. Write in candidates will be shown in the same way as other candidates, although they will only have an Id attribute if this is assigned in the election system after the votes are cast.

6.26 Options Nomination (610)



1335

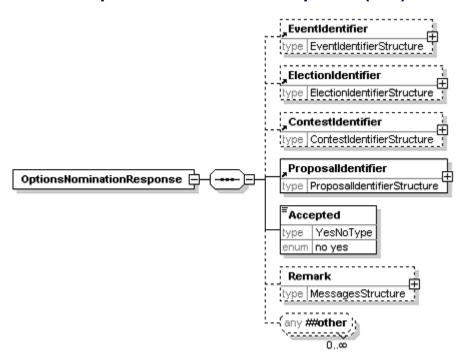
13361337

1338 1339

6.26.1 Description of Schema

This schema is used to submit proposals, for example for a referendum or company AGM. It uses the generic Proposal element to define the proposal itself. One of more proposers can be named and may sign the nomination.

1340 6.27 Options Nomination Response (620)



1341

1342

1343

1344 1345

1346

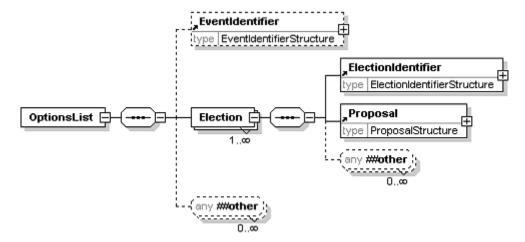
6.27.1 Description of Schema

This message is sent from the election organiser to the proposer to say whether the nomination has been accepted. Along with the acceptance information and the basic information of election, contest and identifier for the proposal, a remark can be made explaining the decision.

6.27.2 EML Additional Rules

Error Code	Error Description
3620-001	If the nomination has not been accepted, a reason for rejection is required in the Remark element

1348 **6.28 Options List (630)**



1349

13501351

1352 1353

6.28.1 Description of Schema

This schema is used for messages transferring lists of proposals for a referendum. It may identify the election event, and provides details about the election. Each proposal in a referendum counts as an election, so each election identified will hold a single proposal.

7 References 1354 1355 Multipurpose Internet Mail Extensions (MIME) Part Two: Media Types IETF http://www.ietf.org/rfc/rfc2046.txt 1356 1357 2 MIME Media Types IANA http://www.iana.org/assignments/media-types/ 1358 XML-Signature Syntax and Processing W3C 1359 http://www.w3.org/TR/xmldsig-core/ 1360 XML Path Language (XPath) Version 1.0 W3C 1361 1362 http://www.w3.org/TR/xpath

Notices

- OASIS takes no position regarding the validity or scope of any intellectual property or other rights that might be claimed to pertain to the implementation or use of the technology described in this document or the extent to which any license under such rights might or might not be available; neither does it represent that it has made any effort to identify any such rights. Information on OASIS's procedures with respect to rights in OASIS specifications can be found at the OASIS website. Copies of claims of rights made available for publication and any assurances of licenses to be made available, or the result of an attempt made to obtain a general license or permission for the use of such proprietory rights by implementation or use of the technology described in this that might be claimed to the available;
- for the use of such proprietary rights by implementors or users of this specification, can be
- 1372 obtained from the OASIS Executive Director.
- OASIS invites any interested party to bring to its attention any copyrights, patents or patent applications, or other proprietary rights which may cover technology that may be required to implement this specification. Please address the information to the OASIS Executive Director.
- 1376 Copyright © OASIS Open 2006. All Rights Reserved.
- This document and translations of it may be copied and furnished to others, and derivative works that comment on or otherwise explain it or assist in its implementation may be prepared, copied,
- 1379 published and distributed, in whole or in part, without restriction of any kind, provided that the
- above copyright notice and this paragraph are included on all such copies and derivative works.
- 1381 However, this document itself does not be modified in any way, such as by removing the
- 1382 copyright notice or references to OASIS, except as needed for the purpose of developing OASIS
- specifications, in which case the procedures for copyrights defined in the OASIS Intellectual
- Property Rights document must be followed, or as required to translate it into languages other
- 1385 than English.
- The limited permissions granted above are perpetual and will not be revoked by OASIS or its
- 1387 successors or assigns.
- 1388 This document and the information contained herein is provided on an "AS IS" basis and OASIS
- 1389 DISCLAIMS ALL WARRANTIES, EXPRESS OR IMPLIED, INCLUDING BUT NOT LIMITED TO
- 1390 ANY WARRANTY THAT THE USE OF THE INFORMATION HEREIN WILL NOT INFRINGE
- 1391 ANY RIGHTS OR ANY IMPLIED WARRANTIES OF MERCHANTABILITY OR FITNESS FOR A
- 1392 PARTICULAR PURPOSE.